

## VARIABLE SPEED DRIVE, VLB3... TYPE, THREE-PHASE SUPPLY 400-480VAC 50/60HZ. EMC SUPPRESSOR BUILT-IN, CAT. C2, 18.5KW

2	-
ı	
ı	
I,	178-119
\/or	iahla ena

			official and
Product designation			Variable speed drives
Product type designation			VLB3
General characteristics			
Rated power supply voltage			400480VAC 50/60Hz
Rated output voltage		VAC	Three-phase 0 480VAC 0-599Hz
Rated output current		Α	40
Rated output power		kW	18.5
Rated output power		HP	25 (Heavy load) / 30 (Standard load)
EMC filter			Built-in EMC suppressor cat. C2
Communication port			RS485, Modbus- RTU
Technical features			
Input type			Three-phase
Rated mains voltage		VAC	400480
Operating mains voltage range		VAC	340528
Rated mains frequency		Hz	50/60
Operating mains frequency range		Hz	4565
Rated mains current without mains choke			48.4 (heavy load)
Rated mains current with mains choke			36 (heavy load) / 43 (standard load)
Output type			Three-phase
Output voltage range		VAC	0480
Output frequency range		Hz	0599
Current overload		%/s	150% for 60s; 200% for 3s
Apparent output power			27 (heavy load) / 32 (standard load)
Power loss			4kHz: 450W (heavy load) / 533 (standard load)
Brake chopper			Yes
Switching frequency			216kHz
Max motor cable length			
Shielded			
	Without EMC category	m	100
	Category C1	m	3
	Category C2	m	20





VARIABLE SPEED DRIVE, VLB3... TYPE, THREE-PHASE SUPPLY 400-480VAC 50/60HZ. EMC SUPPRESSOR BUILT-IN, CAT. C2, 18.5KW

	Category C3	m	35
Unshielded	Without EMC category	m	200
Functions			
Motor control modes			V/f linear, quadratic torque, sensorless vector control, ECO mode, servo control with encoder feedback, multipoint V/f curve, V/f closed loop control with encoder feedback, torque setpoint, sensorless control for synchronous motors up to 22kW
Speed reference signals			External potentiometer 010kΩ Voltage signals: 0 10VDC or -10 +10VDC Current signals: 0/4 20mA Buttons on front keyboard Door-mount installation kit 15 preset speeds via digital inputs Motor potentiometer Fieldbus
3-wire control			Yes
S-shape curves			Yes
Slip compensation			Yes
Flying restart			Yes
Access to DC bus			Yes
DC braking DC injection at start			Yes Yes
DC Injection at start			Yes, with sleep
PID control			and rinse function
Sequencer (programmable frequency/time cycles)			Yes
Preset speeds			Yes
Motorpotentiometer Different reports and the second			Yes
Different parameter configuration sets			Yes
Parameters changeover function			Yes
Favorite parameters menu			Yes
Autotuning Safe torque Off (STO) safety function			No
Sale torque On (STO) Salety function			Optional





**ENERGY AND AUTOMATION** 

VARIABLE SPEED DRIVE, VLB3... TYPE, THREE-PHASE SUPPLY 400-480VAC 50/60HZ. EMC SUPPRESSOR BUILT-IN, CAT. C2, 18.5KW

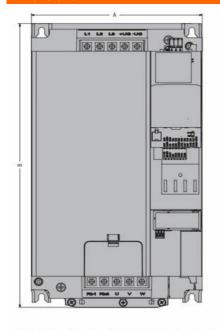
PTC probe input			Yes
Protections  Special funct.			Overcurrent Output short circuit and earth/ground leakage Overvoltage Undervoltage Phase loss Motor heat overload (i2t) Overspeed Speed reverse Multi-pump PID control (1 main pump frequency regulated + 2 auxiliary pumps
			activated in direct mode in case of
Input and Output			necessity)
Input and Output  Number of digital input		Nr.	5
		INI.	Selectable PNP
Digital input type			or NPN logic
Number of digital output		Nr.	2
Digital output arrangement			1 relay output with changeover contact (C/O- SPDT) + 1 digital output
Output contacts ratings			Relay output: 3A 250VAC Digital output: 100mA max 30VDC
Number of analog input		Nr.	2
Analog input type			Configurable 0/210VDC, -10+10VDC, 05VDC, 0/4 20mA
Number of analog output		Nr.	1
Analog output type			configurable as 010VDC, 0 5VDC, 2 10VDC, 0/4 20mA
Ambient conditions			
Temperature Operating temperature	min max	°C °C	-10 +55




VARIABLE SPEED DRIVE, VLB3... TYPE, THREE-PHASE SUPPLY 400-480VAC 50/60HZ. EMC SUPPRESSOR BUILT-IN, CAT. C2, 18.5KW

Storage temperature   min °C -25   respectively   respectively
max         °C         +60           Relative humidity         %         595% (with no condensing)           4000m (over         4000m (over
Relative humidity  % 595% (with no condensing) 4000m (over
condensing) 4000m (over
Max altitude
Maximum Pollution degree 2
Overvoltage category altitude (II above 2000m)
Housing
Installation position Vertical
IP degree of protection IP20
Dimensions (W x H x D)  mm  Batch <= D 204.5  x 366 x 222  Batch >= E 180 x 384 x 165
Weight Kg 10.65

## **Dimensions**



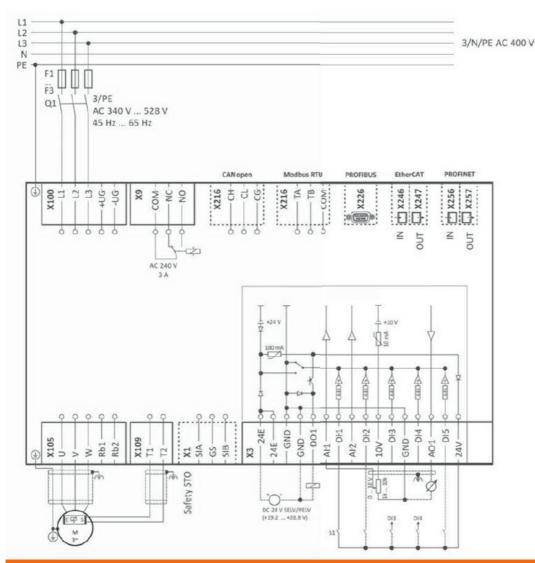


Batch number	A	В	C	D
letter D or lower	204,5	366	222	347
letter E or greater	180	384	165	342

## Wiring diagrams

**ENERGY AND AUTOMATION** 

VARIABLE SPEED DRIVE, VLB3... TYPE, THREE-PHASE SUPPLY 400-480VAC 50/60HZ. EMC SUPPRESSOR BUILT-IN, CAT. C2, 18.5KW



## Certifications and compliance

Compliance

CSA 22.2 n°274 EN 61800-5-1

UL61800-5-1

Certificates

CSA

cULus

EAC

**RCM** 

ETIM classification

ETIM 8.0

EC001857 -Frequency converter =< 1 kV