

## VARIABLE SPEED DRIVE, VLB3... TYPE, THREE-PHASE SUPPLY 400-480VAC 50/60HZ. EMC SUPPRESSOR BUILT-IN, CAT. C2, 15KW

			(E. T.
Product designation			Variable speed
			drives VLB3
Product type designation  General characteristics			VLD3
			400480VAC
Rated power supply voltage			50/60Hz
Rated output voltage		VAC	Three-phase 0 480VAC 0-599Hz
Rated output current		Α	32
Rated output power		kW	15
Rated output power		HP	20 (Heavy load) / 25 (Standard load)
EMC filter			Built-in EMC suppressor cat. C2
Communication port			RS485, Modbus- RTU
Technical features			
Input type			Three-phase
Rated mains voltage		VAC	400480
Operating mains voltage range		VAC	340528
Rated mains frequency		Hz	50/60
Operating mains frequency range		Hz	4565
Rated mains current without mains choke			38.7 (heavy load) / 48 (standard load)
Rated mains current with mains choke			28.8 (heavy load) / 36 (standard load)
Output type			Three-phase
Output voltage range		VAC	0480
Output frequency range		Hz	0599
Current overload		%/s	150% for 60s; 200% for 3s
Apparent output power			22 (heavy load) / 26 (standard load)
Power loss			4kHz: 360W (heavy load) / 430 (standard load)
Brake chopper			Yes
Switching frequency			216kHz
Max motor cable length			
Shielded			
	Without EMC category	m	100





# VARIABLE SPEED DRIVE, VLB3... TYPE, THREE-PHASE SUPPLY 400-480VAC 50/60HZ. EMC SUPPRESSOR BUILT-IN, CAT. C2, 15KW

	Category C1	m	3
	Category C2	m	20
	Category C3	m	35
Unshielded	Category Co		
Chomolada	Without EMC category	m	200
Functions	The same gray		
			V/f linear,
			quadratic torque,
			sensorless
			vector control,
			ECO mode,
			servo control with
			encoder
			feedback, multipoint V/f
Motor control modes			curve, V/f closed
Motor control modes			loop control with
			encoder
			feedback, torque
			setpoint,
			sensorless
			control for
			synchronous motors up to
			22kW
			External
			potentiometer
			010kΩ Voltage
			signals: 0
			10VDC or -10
			+10VDC Current
			signals: 0/4
Speed reference signals			20mA Buttons on
			front keyboard Door-mount
			installation kit 15
			preset speeds
			via digital inputs
			Motor
			potentiometer
<del> </del>			Fieldbus
3-wire control			Yes
S-shape curves			Yes
Slip compensation			Yes
Flying restart Access to DC bus			Yes Yes
			Yes
DC braking			Yes
DC injection at start			
PID control			Yes, with sleep and rinse function
Sequencer (programmable frequency/time cycles)			Yes
Preset speeds			Yes
Motorpotentiometer			Yes
Different parameter configuration sets			Yes
Parameters changeover function			Yes
Favorite parameters menu			Yes
Parametera mana			





**ENERGY AND AUTOMATION** 

VARIABLE SPEED DRIVE, VLB3... TYPE, THREE-PHASE SUPPLY 400-480VAC 50/60HZ. EMC SUPPRESSOR BUILT-IN, CAT. C2, 15KW

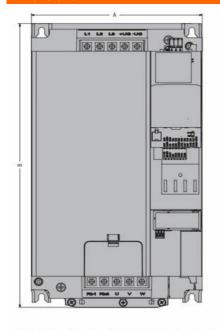
Autotuning		No
Safe torque Off (STO) safety function		Optional
PTC probe input		Yes
Protections		Overcurrent Output short circuit and earth/ground leakage Overvoltage Undervoltage Phase loss Motor heat overload (i2t) Overspeed Speed reverse
Special funct.		Multi-pump PID control (1 main pump frequency regulated + 2 auxiliary pumps activated in direct mode in case of necessity)
Input and Output	N.	_
Number of digital input	Nr.	5 Selectable PNP
Digital input type		or NPN logic
Number of digital output	Nr.	2
Digital output arrangement		1 relay output with changeover contact (C/O- SPDT) + 1 digital output
Output contacts ratings		Relay output: 3A 250VAC Digital output: 100mA max 30VDC
Number of analog input	Nr.	2
Analog input type		Configurable 0/210VDC, -10+10VDC, 05VDC, 0/4 20mA
Number of analog output	Nr.	1
Analog output type		configurable as 010VDC, 0 5VDC, 2 10VDC, 0/4 20mA
Ambient conditions		
Temperature Operating temperature	min °C max °C	-10 +55




VARIABLE SPEED DRIVE, VLB3... TYPE, THREE-PHASE SUPPLY 400-480VAC 50/60HZ. EMC SUPPRESSOR BUILT-IN, CAT. C2, 15KW

	Current derating		switching frequency 2 or 4kHz: 2.5%/°C over 45°C switching frequency 8 or 16kHz: 2.5%/°C over 40°C
Storage temperature			
	min	°C	-25
	max	°C	+60
Relative humidity		%	595% (with no condensing)
Max altitude		m	4000m (over 1000m derate the rated current by 5%/1000m)
Maximum Pollution degree			2
Overvoltage category			III up to 2000m altitude (II above 2000m)
Housing			
Installation position			Vertical
IP degree of protection			IP20
Dimensions (W x H x D)		mm	Batch <=D 204.5 x 366 x 222 Batch >=E 180 x 384 x 165
Weight		Kg	10.65
D. Company of the Com			

#### **Dimensions**



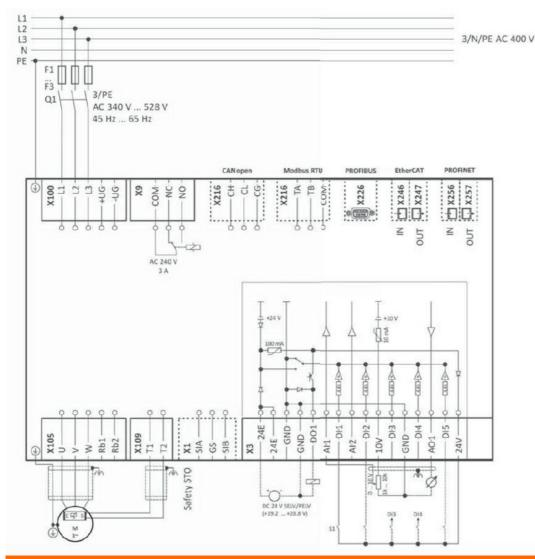


Batch number	A	В	E	D
letter D or lower	204,5	366	222	347
letter E or greater	180	384	165	342

### Wiring diagrams

**ENERGY AND AUTOMATION** 

VARIABLE SPEED DRIVE, VLB3... TYPE, THREE-PHASE SUPPLY 400-480VAC 50/60HZ. EMC SUPPRESSOR BUILT-IN, CAT. C2, 15KW



#### Certifications and compliance

Compliance

CSA 22.2 n°274 EN 61800-5-1

UL61800-5-1

Certificates

CSA

cULus

**EAC** 

**RCM** 

ETIM classification

**ETIM 8.0** 

EC001857 -Frequency converter =< 1 kV