



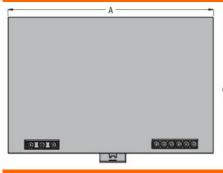
Product designation			Switching power
•			supplies
Product type designation			PSL3
Input these			Three phase
Input type			Three-phase Multivoltage
Rated supply voltage AC		VAC	400500
Operating range			
AC			
	min	VAC	340
	Max	VAC	575
DC			
	min	VDC	480
	Max	VDC	820
Rated frequency		Hz	50/60
Operational frequency			
	min	Hz	47
	max	Hz	63
Current consumption Max		mA	1400
PFC			0.65
Insulation voltage Input/Output			
	AC	VAC	3000
	DC	VAC	4242
Internal fuse (250VAC)			T3 15A 500VAC
Output characteristics			
Rated output voltage DC		VDC	48
Voltage trimming (potentiometer) DC			
	min	VDC	47
	Max	VDC	56
Rated output current		A	10
Rated output power		W	480
Temperature coefficient		%/°C	0.03
Line adjustment		%	±1
Load adjustment		%	±1
Efficency		%	91
Overload protection			110135%
Short-circuit protection			Fold forward
Ripple & noise		mV	100
Parallel connection		Nr.	2
Indications			
LED indicator for power on			Yes
LED indicator for low voltage			Yes
Power Rdy (Ready - minimum limit)			Yes (relay output - 17.6VDC)
Connections			

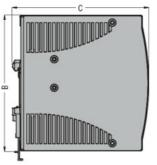


ENERGY AND AUTOMATION

Terminals type				Screw
Ambient conditions				
Temperature				
	Operating temperature			
		min	°C	-30
		max	°C	+71
	Storage temperature			
		min	°C	-40
		max	°C	+85
Derating			%/°C	2.5
Housing				
Material				Metal
IEC degree of prote	ection			IP20
Dimensions (W x H x D)			mm	150 x 124 x
			111111	118.8
Weight			g	1995
Installations				
Mounting				On 35mm DIN

Dimensions

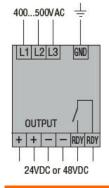




TYPE	Α	В	С
PSL1 120	64 (2.52")	124.5 (4.90")	123.6 (4.87")
PSL1 240	83.5 (3.29")	124.5 (4.90")	123.6 (4.87")
PSL1 300	83.5 (3.29")	124.5 (4.90")	123.6 (4.87")
PSL1 480	175.5 (6.91")	124.5 (4.90")	123.6 (4.87")
PSL3 120 24	74.3 (2.92")	124 (4.88")	118.8 (4.68")
PSL3 240	89 (3.50")	124 (4.88")	118.8 (4.68")
PSL3 480	150 (5.90")	124 (4.88")	118.8 (4.68")
PSL3 960	275.8 (10.86")	125.9 (4.96")	120.3 (4.74")

rail

Wiring diagrams



Certifications and compliance

Compliance

CSA	C22.2	n°′	14

IEC/EN/BS 61000-6-2

IEC/EN/BS 61000-6-3

IEC/EN/BS 62368-1

UL 508

Certificates

cULus

EAC

RCM

ETIM classification





DIN RAIL SWITCHING POWER SUPPLY, THREE-PHASE. 48VDC, 10A/480W

ETIM 8.0

EC002540 - DCpower supply