

ENCLOSED ROTARY CAM SWITCH GX SERIES, CHANGEOVER SWITCH 4 POLES 40A IN PLASTIC ENCLOSURE 110X110MM WITH BLACK HANDLE

Product designation			Enclosed rotary cam switch
Product type designation General characteristics			GX40
Switching diagram			75 - Changeover switch 4 poles
N° of elements			4
Mounting form			P - Plastic enclosure with black handle
Contact characteristics			
Rated insulation voltage Ui			
	IEC/EN	V	690
	UL/CSA	V	600
Rated impulse withstand voltage Uimp		kV	6
Conventional free air thermal current Ith	150/5N		
	IEC/EN	A	40
Detect on exetional valters	UL/CSA	A	40
Rated operational voltage		V kV	440
Rated operational impulse voltage		KV	4
Maximum fuse size for short-circuit protection In (gG)	10kA	۸	40
	15kA	A A	35
	25kA	A	35
Rated short time current lcw	2010 (
Traise short time surround for	1s	kA	1000
Conductivity			10/5 mA/V
Operational current le IEC/EN			
AC1/AC21A			
		Α	40
AC15			
	110V	Α	25
	220/230V	Α	22
	380/400V	Α	12
	660/690V	Α	2
Rated operational power in AC			
Three-phase AC-3			
	220/230V	kW	7.5
	380/440V	kW	15
Single phase AC 2	500/690V	kW	15
Single-phase AC-3	440\/	12101	2.2
	110V 220/230V	kW kW	2.2 4.4
	380/440V	kW	7
Three-phase AC23A	300/ 44 0 V	IV V V	
Tillee pilase A020A	220/230V	kW	9
	380/440V	kW	18.5
	500/690V	kW	15
Single-phase AC23A	230,000		-
g	110V	kW	3
	220/230V	kW	5.2
	380/440V	kW	7.5



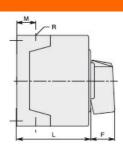
ENCLOSED ROTARY CAM SWITCH GX SERIES, CHANGEOVER SWITCH 4 POLES 40A IN PLASTIC ENCLOSURE 110X110MM WITH BLACK HANDLE

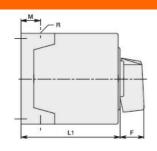
	DC21A			
		48V	Α	40
		60V	Α	40
		110V	Α	6
		220V	Α	0.8
		440V	Α	0.25
	DC23A (poles in series)			
		24V	Α	40 (1)
		48V	Α	40 (1)
		60V	Α	40 (3)
		110V	Α	40 (3)
		220V	Α	12 (4)
	DC13			
		24V	Α	40
		48V	Α	32
		60V	Α	16
		110V	Α	3
		220V	Α	0.5
		440V	Α	0.15
Power dissipation			W	1.6
Mechanical features				
Terminals screw				M4
Tightening torque for te	rminals max		Nm	1.2
Conductor size				
	AWG - Rigid cable			
		min	AWG	16
		Max	AWG	8
	AWG - Flexible cable			
		min	AWG	16
		Max	AWG	10
	Conductor size (IEC) - Flexible cable			
		min	mm²	1.5
		Max	mm²	6
	Conductor size (IEC) - Rigid cable			
		min	mm²	1.5
		Max	mm²	10
Mechanical life			cycles	1X10 ⁶
UL technical data				
Motor power for direct-	on-line control			
	for three-phase motor			
		120V	HP	5
		240V	HP	10
		480V	HP	15
		600V	HP	15
	for single-phase motor			
		120V	HP	2
		240V	HP	5
Ambient conditions				
Temperature				
	Operating temperature			
		min	°C	-25
		max	°C	+55
	Storage temperature			_
		min	°C	-40



ENCLOSED ROTARY CAM SWITCH GX SERIES, CHANGEOVER SWITCH 4 POLES 40A IN PLASTIC ENCLOSURE 110X110MM WITH BLACK HANDLE

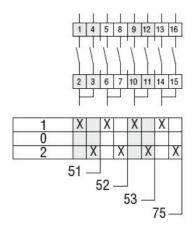






GX16 GX20	90x90	1-2	3-5 3-5	90	90	79	79	4.5	25	19	30	71.3	98.3	4xPG16	IP65
GX16	110x110	1 - 3	4 - 7		1	Y	1				The state of the s	The state of the s			
GX20		1 - 3	4-7	110	110	98.4	83	4.5	20	21	39.5	05.5	119.5	4xPG21	IDGE
GX32		1 - 2	3-4	110	110	90.4	03	4.5	32	21	39.5	85.5	119.5	4XPGZ I	IP65
GX40		1 - 2	3-4												

Wiring diagrams



Certifications and compliance

Compliance

IEC/EN/BS 60947-1

IEC/EN/BS 60947-3

IEC/EN/BS 60947-5-1

IEC/EN/BS 61058-1

Certificates

EAC

ETIM classification

ETIM 8.0

EC001105 - Offload switch