

ROTARY CAM SWITCH GX SERIES, MULTI-STEP 0-1-2-3, 2 POLES 40A, FOR FRONT MOUNTING WITH BLACK HANDLE, FRONT PLATE 65X65MM

Product designation			Rotary cam switches
Product type designation			GX40
General characteristics			3 /(10
Switching diagram			124 - Multi-step 0-1-2-3 2 poles
N° of elements			3
Mounting form			U - Front mounting with black handle
Contact characteristics			black Harialo
Rated insulation voltage Ui			
	IEC/EN	V	690
	UL/CSA	V	600
Rated impulse withstand voltage Uimp		kV	6
Conventional free air thermal current Ith			
	IEC/EN	Α	40
	UL/CSA	A	40
Rated operational voltage		V	440
Rated operational impulse voltage		kV	4
Maximum fuse size for short-circuit protection In (gG)	401.4		40
	10kA 15kA	A A	40 35
	25kA	A	35 35
Rated short time current Icw	ZJKA		33
rated short time outlent low	1s	kA	1000
Conductivity			10/5 mA/V
Operational current le IEC/EN			
AC1/AC21A			
		Α	40
AC15			
	110V	Α	25
	220/230V	Α	22
	380/400V	Α	12
	660/690V	Α	2
Rated operational power in AC			
Three-phase AC-3			
	220/230V	kW	7.5
	380/440V	kW	15
0'	500/690V	kW	15
Single-phase AC-3	110\/	LAAA	2.2
	110V 220/230V	kW kW	2.2 4.4
	380/440V	kW	7
Three-phase AC23A	300/4401	IVVV	· ·
THIOO PHAGO NOZON	220/230V	kW	9
	380/440V	kW	18.5
	500/690V	kW	15
Single-phase AC23A	<u>-</u>		
.	110V	kW	3
	220/230V	kW	5.2
	380/440V	kW	7.5





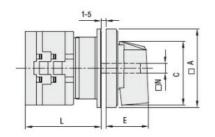
ROTARY CAM SWITCH GX SERIES, MULTI-STEP 0-1-2-3, 2 POLES 40A, FOR FRONT MOUNTING WITH BLACK HANDLE, FRONT PLATE 65X65MM

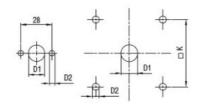
	DC21A				
	DCZTA	48V	Α	40	
		60V	A	40	
		110V	A	6	
		220V	A	0.8	
		440V	A	0.25	
	DC23A (poles in series)			0.20	
	(F	24V	Α	40 (1)	
		48V	Α	40 (1)	
		60V	Α	40 (3)	
		110V	Α	40 (3)	
		220V	Α	12 (4)	
	DC13				
		24V	Α	40	
		48V	Α	32	
		60V	Α	16	
		110V	Α	3	
		220V	Α	0.5	
		440V	Α	0.15	
Power dissipation			W	1.6	
Mechanical features					
Terminals screw				M4	
Tightening torque for te	erminals max		Nm	1.2	
Conductor size					
	AWG - Rigid cable				
		min	AWG	16	
		Max	AWG	8	
	AWG - Flexible cable				
		min	AWG	16	
	-	Max	AWG	10	
	Conductor size (IEC) - Flexible cable				
		min	mm²	1.5	
		Max	mm²	6	
	0 ((EQ) DIII				
	Conductor size (IEC) - Rigid cable		2		
	Conductor size (IEC) - Rigid cable	min	mm²	1.5	
Mach original life	Conductor size (IEC) - Rigid cable	min Max	mm²	10	
Mechanical life	Conductor size (IEC) - Rigid cable				
UL technical data			mm²	10	
	on-line control		mm²	10	
UL technical data		Max	mm² cycles	10 1X10 ⁶	
UL technical data	on-line control	Max 120V	mm² cycles	10 1X10 ⁶	
UL technical data	on-line control	120V 240V	mm² cycles HP HP	10 1X10 ⁶ 5 10	
UL technical data	on-line control	120V 240V 480V	mm² cycles HP HP HP	10 1X10 ⁶ 5 10 15	
UL technical data	on-line control for three-phase motor	120V 240V	mm² cycles HP HP	10 1X10 ⁶ 5 10	
UL technical data	on-line control	120V 240V 480V 600V	mm² cycles HP HP HP HP	10 1X10 ⁶ 5 10 15 15	
UL technical data	on-line control for three-phase motor	120V 240V 480V 600V	mm² cycles HP HP HP HP	10 1X10 ⁶ 5 10 15 15	
UL technical data Motor power for direct-	on-line control for three-phase motor	120V 240V 480V 600V	mm² cycles HP HP HP HP	10 1X10 ⁶ 5 10 15 15	
UL technical data	on-line control for three-phase motor	120V 240V 480V 600V	mm² cycles HP HP HP HP	10 1X10 ⁶ 5 10 15 15	
UL technical data Motor power for direct-order Ambient conditions	on-line control for three-phase motor for single-phase motor	120V 240V 480V 600V	mm² cycles HP HP HP HP	10 1X10 ⁶ 5 10 15 15	
UL technical data Motor power for direct-order Ambient conditions	on-line control for three-phase motor	120V 240V 480V 600V	mm² cycles HP HP HP HP	10 1X10 ⁶ 5 10 15 15	
UL technical data Motor power for direct-order Ambient conditions	on-line control for three-phase motor for single-phase motor	120V 240V 480V 600V 120V 240V	mm² cycles HP HP HP HP	10 1X10 ⁶ 5 10 15 15	
UL technical data Motor power for direct-order Ambient conditions	on-line control for three-phase motor for single-phase motor	120V 240V 480V 600V 120V 240V	mm² cycles HP HP HP HP HP	10 1X10 ⁶ 5 10 15 15 2 5	
UL technical data Motor power for direct-order Ambient conditions	on-line control for three-phase motor for single-phase motor Operating temperature	120V 240V 480V 600V 120V 240V	mm² cycles HP HP HP HP HP	10 1X10 ⁶ 5 10 15 15 2 5	

ENERGY AND AUTOMATION

ROTARY CAM SWITCH GX SERIES, MULTI-STEP 0-1-2-3, 2 POLES 40A, FOR FRONT MOUNTING WITH BLACK HANDLE, FRONT PLATE 65X65MM

	max	°C.	+/0
Resistance & Protection			
Frontal IP degree			IP65
Terminals IP degree	•	•	IP20
Dimensions			

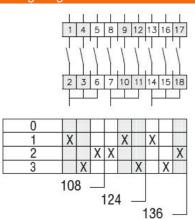




Drillings for 4 screws fixing (4V version).

Series	Dimensions						L Number of elements												
	□A	C	ØD1	ØD2	Е	□K	□N	1	2	3	4	5	6	7	8	9	10	11	12
GX16	48	39.5	12	5	26.5	36	6	43	51.5	60	68.5	77	85.5	94	102.5	111	119.5	128	136.5
GX20	48	39.5	12	5	26.5	36	6	43	51.5	60	68.5	77	85.5	94	102.5	111	119.5	128	136.5
GX32	65	53	14	5	34.5	48	7	51	63	75	85	99	111	123	135	147	159	171	183
GX40	65	53	14	5	34.5	48	7	51	63	75	85	99	111	123	135	147	159	171	183

Wiring diagrams



Certifications and compliance

Compliance

CSA C22.2 n° 14
IEC/EN/BS 60947-1
IEC/EN/BS 60947-3
IEC/EN/BS 60947-5-1
IEC/EN/BS 61058-1
UL60947-4-1

Certificates

cULus EAC

ETIM classification

ETIM 8.0

EC001029 -Selector switch, complete