ENERGY AND AUTOMATION

electric ROTARY CAM SWITCH GX SERIES, ON-OFF SWITCH 3 POLES 40A, FOR FRONT MOUNTING WITH BLACK HANDLE, FRONT PLATE 65X65MM

Product designation			Rotary cam switches
Product type designation			GX40
General characteristics			
Switching diagram			07 - ON/OFF switch 3 poles
N° of elements			2
Mounting form			U - Front mounting with black handle
Contact characteristics			DIAGRATICATION OF THE PROPERTY
Rated insulation voltage Ui			
	IEC/EN	V	690
	UL/CSA	V	600
Rated impulse withstand voltage Uimp		kV	6
Conventional free air thermal current Ith			
	IEC/EN	Α	40
	UL/CSA	A	40
Rated operational voltage		V	440
Rated operational impulse voltage		kV	4
Maximum fuse size for short-circuit protection In (gG)	401.4		40
	10kA 15kA	A A	40 35
	25kA	A	35 35
Rated short time current Icw	ZJRA		33
reaced short time current low	1s	kA	1000
Conductivity	10	10 (10/5 mA/V
Operational current le IEC/EN			
AC1/AC21A			
		Α	40
AC15			
	110V	Α	25
	220/230V	Α	22
	380/400V	Α	12
	660/690V	Α	2
Rated operational power in AC			
Three-phase AC-3			
	220/230V	kW	7.5
	380/440V	kW	15
Cinala mh AC C	500/690V	kW	15
Single-phase AC-3	110\/	1 21.07	2.2
	110V 220/230V	kW kW	2.2 4.4
	380/440V	kW	4.4 7
Three-phase AC23A	300/4401	IV V V	
Tillee-pilase AO23A	220/230V	kW	9
	380/440V	kW	18.5
	500/690V	kW	15.5
Single-phase AC23A			
. J. 1 	110V	kW	3
	220/230V	kW	5.2
	380/440V	kW	7.5

ENERGY AND AUTOMATION

electric ROTARY CAM SWITCH GX SERIES, ON-OFF SWITCH 3 POLES 40A, FOR FRONT MOUNTING WITH BLACK HANDLE, FRONT PLATE 65X65MM

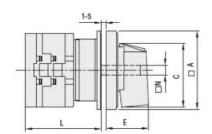
	D0044			
	DC21A	40)/	^	40
		48V	A	40
		60V	Α	40
		110V	Α	6
		220V	Α	0.8
		440V	Α	0.25
	DC23A (poles in series)		_	
		24V	Α	40 (1)
		48V	Α	40 (1)
		60V	Α	40 (3)
		110V	Α	40 (3)
		220V	Α	12 (4)
	DC13			
		24V	Α	40
		48V	Α	32
		60V	Α	16
		110V	Α	3
		220V	Α	0.5
		440V	Α	0.15
Power dissipation			W	1.6
Mechanical features				
Terminals screw				M4
Tightening torque for te	erminals max		Nm	1.2
Conductor size				
	AWG - Rigid cable			
	71110 Tilgia dabio	min	AWG	16
		Max	AWG	8
	AWG - Flexible cable	Wick	7,,,,	
	AVVO TICAIDIC GADIC	min	AWG	16
		Max	AWG	10
	Conductor size (IEC) - Flexible cable	IVIAX	AWG	10
	Conductor Size (IEC) - Plexible Cable	min	mama ²	1 5
		min	mm²	1.5
	On director size (IFO) Divides bla	Max	mm²	6
	Conductor size (IEC) - Rigid cable		2	4.5
		min	mm²	1.5
		Max	mm²	10
Mechanical life			cycles	1X10 ⁶
UL technical data				
Motor power for direct-				
	for three-phase motor	4001		-
		120V	HP	5
		240V	HP	10
		480V	HP	15
		600V	HP	15
	for single-phase motor			
		120V	HP	2
		240V	HP	5
Ambient conditions				
Temperature				
	Operating temperature			
		min	°C	-25
		max	°C	+55
	Storage temperature			
	Storage temperature	min	°C	-40

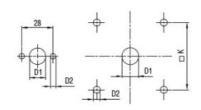
ENERGY AND AUTOMATION

electric ROTARY CAM SWITCH GX SERIES, ON-OFF SWITCH 3 POLES 40A, FOR FRONT MOUNTING
WITH BLACK HANDLE, FRONT PLATE 65X65MM

max °C +70

Resistance & Protection	
Frontal IP degree	IP65
Terminals IP degree	IP20
Dimensions	

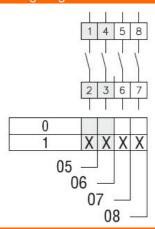




Drillings for 4 screws fixing (4V version).

Carian	Dimensions						L Number of elements												
Series	□A	C	ØD1	ØD2	Е	□K	□N	1	2	3	4	5	6	7	8	9	10	11	12
GX16	48	39.5	12	5	26.5	36	6	43	51.5	60	68.5	77	85.5	94	102.5	111	119.5	128	136.5
GX20	48	39.5	12	5	26.5	36	6	43	51.5	60	68.5	77	85.5	94	102.5	111	119.5	128	136.5
GX32	65	53	14	5	34.5	48	7	51	63	75	85	99	111	123	135	147	159	171	183
GX40	65	53	14	5	34.5	48	7	51	63	75	85	99	111	123	135	147	159	171	183

Wiring diagrams



Certifications and compliance

Compliance

CSA C22.2 n° 14

IEC/EN/BS 60947-1

IEC/EN/BS 60947-3

IEC/EN/BS 60947-5-1 IEC/EN/BS 61058-1

UL60947-4-1

Certificates

cULus

EAC

ETIM classification

ETIM 8.0

EC001029 -Selector switch, complete