

# ENCLOSED ROTARY CAM SWITCH GX SERIES, ON-OFF SPRING RETURN SWITCH 3 POLES 40A IN PLASTIC ENCLOSURE 110X110MM WITH BLACK HANDLE

Product designation		Enclosed rotary
9		cam switch GX40
Product type designation  General characteristics		GX40
Switching diagram		03 - ON/OFF spring return switch 3 poles
N° of elements		2
		P - Plastic
Mounting form		enclosure with black handle
Contact characteristics		
Rated insulation voltage Ui		
IEC/EN	V	690
UL/CSA	V	600
Rated impulse withstand voltage Uimp	kV	6
Conventional free air thermal current Ith		
IEC/EN	Α	40
UL/CSA	Α	40
Rated operational voltage	V	440
Rated operational impulse voltage	kV	4
Maximum fuse size for short-circuit protection In (gG)		
10kA	Α	40
15kA	Α	35
25kA	Α	35
Rated short time current Icw		
1s	kA	1000
Conductivity		10/5 mA/V
Operational current le IEC/EN		
AC1/AC21A		
	Α	40
AC15		
110V	Α	25
220/230V	Α	22
380/400V	Α	12
660/690V	Α	2
Rated operational power in AC		
Three-phase AC-3		
220/230V	kW	7.5
380/440V	kW	15
500/690V	kW	15
Single-phase AC-3		
110V	kW	2.2
220/230V	kW	4.4
380/440V	kW	7
Three-phase AC23A		
220/230V	kW	9
380/440V	kW	18.5
500/690V	kW	15
Single-phase AC23A		
110V	kW	3
220/230V	kW	5.2
380/440V	kW	7.5
Rated operational current in DC		



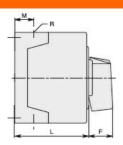
## ENCLOSED ROTARY CAM SWITCH GX SERIES, ON-OFF SPRING RETURN SWITCH 3 POLES 40A IN PLASTIC ENCLOSURE 110X110MM WITH BLACK HANDLE

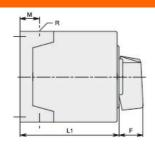
	B0044			
	DC21A	40)/	۸	40
		48V 60V	A	40
		110V	A	40
		220V	A	6 0.8
		220 V 440 V	A A	0.8
	DC23A (poles in series)	440 0		0.25
	DOZSA (poles in series)	24V	Α	40 (1)
		48V	A	40 (1)
		60V	A	40 (1)
		110V	A	40 (3)
		220V	Α	12 (4)
	DC13			( . /
		24V	Α	40
		48V	Α	32
		60V	Α	16
		110V	Α	3
		220V	Α	0.5
		440V	Α	0.15
Power dissipation			W	1.6
Mechanical features				
Terminals screw				M4
Tightening torque for te	rminals max		Nm	1.2
Conductor size				
	AWG - Rigid cable			
	-	min	AWG	16
		Max	AWG	8
	AWG - Flexible cable			
		min	AWG	16
		Max	AWG	10
	Conductor size (IEC) - Flexible cable			_
		min	mm²	1.5
		Max	mm²	6
	Conductor size (IEC) - Rigid cable			
		min	mm²	1.5
		Max	mm²	10
Mechanical life			cycles	1X10 <sup>6</sup>
UL technical data				
Motor power for direct-				
	for three-phase motor			
		120V	HP	5
		240V	HP	10
		480V	HP	15
		600V	HP	15
	for single-phase motor	40017		0
		120V	HP	2
A malai a na a galitica a		240V	HP	5
Ambient conditions				
Temperature	Operating temperature			
	Operating temperature	min	°C	25
		min	°C	-25 -55
	Storage temperature	max	U	+55
	Storage temperature	min	°C	-40
		111111		<del>1</del> 0

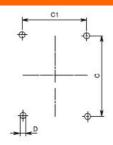


ENCLOSED ROTARY CAM SWITCH GX SERIES, ON-OFF SPRING RETURN SWITCH 3
POLES 40A IN PLASTIC ENCLOSURE 110X110MM WITH BLACK HANDLE



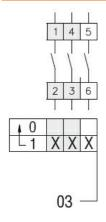






GX16	90x90	1 - 2	3-5	90	90	79	79	4.5	25	19	30	71.3	98.3	4xPG16	IP65
GX20		1 - 2	3-5	90	90	79	79	4.5	25	19	30	71.3	90.3	4XFG10	1100
GX16	110x110	1 - 3	4-7												
GX20 GX32		1 - 3	4-7	110	110	98.4	83	4.5	32	21	39.5	85.5	119.5	4xPG21	IP65
GX32		1 - 2	3-4	110	110	90.4	03	4.5	32	21	39.5	65.5	119.5	4XPGZ1	1200
GX40		1-2	3-4												

## Wiring diagrams



## Certifications and compliance

Compliance

IEC/EN/BS 60947-1

IEC/EN/BS 60947-3

IEC/EN/BS 60947-5-1

IEC/EN/BS 61058-1

Certificates

EAC

ETIM classification

**ETIM 8.0** 

EC001029 -Selector switch, complete