

## **GX3285U** ROTARY CAM SWITCH GX SERIES, MULTI-STEP 1-2-3-4-5-6, 1 POLE 32A, FOR FRONT MOUNTING WITH BLACK HANDLE, FRONT PLATE 65X65MM

Product designation			Rotary cam
Product type designation			switches GX32
General characteristics			
Switching diagram			85 - Multi-step 1- 2-3-4-6 1 pole
N° of elements			3
Mounting form			U - Front mounting with black handle
Contact characteristics			
Rated insulation voltage Ui			
	IEC/EN	V	690
	UL/CSA	V	600
Rated impulse withstand voltage Uimp		kV	6
Conventional free air thermal current Ith			
	IEC/EN	A	32
Rated operational voltage	UL/CSA	A V	32 440
Rated operational impulse voltage		kV	440
Maximum fuse size for short-circuit protection In (gG)		ΓV	4
	10kA	А	35
	15kA	A	35
	25kA	А	35
Rated short time current Icw			
	1s	kA	1000
Conductivity			10/5 mA/V
Operational current le IEC/EN			
AC1/AC21A			
1045		A	32
AC15	110V	А	25
	220/230V	A	20
	380/400V	A	10
	660/690V	A	2
Rated operational power in AC			
Three-phase AC-3			
	220/230V	kW	7.5
	380/440V	kW	11
	500/690V	kW	11
Single-phase AC-3			
	110V	kW	1.8
	220/230V	kW	3.5
	380/440V	kW	5.5
Three-phase AC23A	220/230V	kW	8
	380/440V	kW	8 15
	500/690V	kW	15
Single-phase AC23A		-	
	110V	kW	2.2
	220/230V	kW	3.5
Rated operational current in DC	380/440V	kW	6

#### Rated operational current in DC

GX3285U

GX3285U



# ROTARY CAM SWITCH GX SERIES, MULTI-STEP 1-2-3-4-5-6, 1 POLE 32A, FOR FRONT MOUNTING WITH BLACK HANDLE, FRONT PLATE 65X65MM


	DC21A			
		48V	А	32
		60V	А	32
		110V	А	5
		220V	А	0.8
		440V	А	0.25
	DC23A (poles in series)			
		24V	А	32 (1)
		48V	A	32 (2)
		60V	A	32 (3)
		110V	A	15 (3)
		220V	A	12 (4)
	DC13	2201		12 (4)
	0015	24V	А	32
		24 V 48 V		25
			A	
		60V	A	14
		110V	A	3
		220V	A	0.5
		440V	A	0.15
Power dissipation			W	1.6
Mechanical features				
Terminals screw				M4
Tightening torque for te	erminals max		Nm	1.2
Conductor size				
	AWG - Rigid cable			
	-	min	AWG	16
		Max	AWG	8
	AWG - Flexible cable			
		min	AWG	16
		Max	AWG	10
	Conductor size (IEC) - Flexible cable			
		min	mm²	1.5
		Max	mm²	6
	Conductor size (IEC) - Rigid cable	IVICA		0
	Conductor size (ILO) - Migin cable	min	mm²	1.5
		Max	mm²	1.5
Machanicallife		IVIAX		
Mechanical life			cycles	1X10 <sup>6</sup>
UL technical data				
Motor power for direct-				
	for three-phase motor			
		120V	HP	3
		240V	HP	7.5
		480V	HP	15
		600V	HP	15
	for single-phase motor			
		120V	HP	1.5
		240V	HP	3
Ambient conditions				
Temperature				
	Operating temperature			
		min	°C	-25
		max	°C	+55
	Storage temperature			
		min	°C	-40
			-	

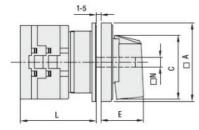
GX3285U

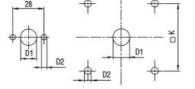
The characteristics described in this document are subject to updates or modifications at any time. The descriptions, technical and functional information, illustrations and instructions in this brochure are purely illustrative, and are consequently not contractually binding



## **GX3285U** ROTARY CAM SWITCH GX SERIES, MULTI-STEP 1-2-3-4-5-6, 1 POLE 32A, FOR FRONT MOUNTING WITH BLACK HANDLE, FRONT PLATE 65X65MM



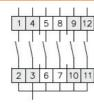


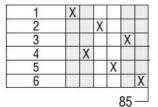


Drillings for 4 screws fixing (4V version).

Corioo	Dimensions							L Number of elements											
Series	□A	С	ØD1	ØD2	E	□K	۵N	1	2	3	4	5	6	7	8	9	10	11	12
GX16	48	39.5	12	5	26.5	36	6	43	51.5	60	68.5	77	85.5	94	102.5	111	119.5	128	136.5
GX20	48	39.5	12	5	26.5	36	6	43	51.5	60	68.5	77	85.5	94	102.5	111	119.5	128	136.5
GX32	65	53	14	5	34.5	48	7	51	63	75	85	99	111	123	135	147	159	171	183
GX40	65	53	14	5	34.5	48	7	51	63	75	85	99	111	123	135	147	159	171	183

### Wiring diagrams





#### Certifications and compliance

Compliance

	CSA C22.2 n° 14	
	IEC/EN/BS 60947-1	
	IEC/EN/BS 60947-3	
	IEC/EN/BS 60947-5-1	
	IEC/EN/BS 61058-1	
	UL60947-4-1	
Certificates		
	cULus	
	EAC	
ETIM classification		
ETIM 8.0		EC001029 - Selector switch, complete

GX3285U