electric ROTARY CAM SWITCH GX SERIES, CHANGEOVER SWITCH WITHOUT 0, 2 POLES 32A, FOR FRONT MOUNTING WITH BLACK HANDLE, FRONT PLATE 65X65MM **ENERGY AND AUTOMATION**

Product designation				Rotary cam switches GX32
Product type designati General characteristics				GA32
Switching diagram				55 - Changeover switch without 0 2 poles
N° of elements				2
Mounting form				U - Front mounting with black handle
Contact characteristics	;			
Rated insulation voltag	e Ui			
		IEC/EN	V	690
		UL/CSA	V	600
Rated impulse withstar	•		kV	6
Conventional free air th	nermal current Ith			
		IEC/EN	Α	32
		UL/CSA	Α	32
Rated operational volta			V	440
Rated operational impo			kV	4
Maximum fuse size for	short-circuit protection In (gG)			
		10kA	Α	35
		15kA	Α	35
		25kA	Α	35
Rated short time curre	nt Icw	1s	kA	1000
Conductivity				10/5 mA/V
Operational current le				
	AC1/AC21A			
			Α	32
	AC15			
		110V	Α	25
		220/230V	Α	20
		380/400V	Α	10
		660/690V	Α	2
Rated operational pow				
	Three-phase AC-3	000/0001	1.1.67	7 5
		220/230V	kW	7.5
		380/440V 500/690V	kW kW	11 11
	Single-phase AC-3	300/090V	r v v	11
	Omgre-pridate AO-0	110V	kW	1.8
		220/230V	kW	3.5
		380/440V	kW	5.5
	Three-phase AC23A	330/ 1 10 V		
		220/230V	kW	8
		380/440V	kW	15
		500/690V	kW	15
	Single-phase AC23A			
	0 - 1	110V	kW	2.2
		220/230V	kW	3.5
		380/440V	kW	6
Rated operational curre	ent in DC			

ENERGY AND AUTOMATION

electric ROTARY CAM SWITCH GX SERIES, CHANGEOVER SWITCH WITHOUT 0, 2 POLES 32A, FOR FRONT MOUNTING WITH BLACK HANDLE, FRONT PLATE 65X65MM

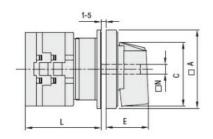
- 1	\Box	\neg	2	1	1

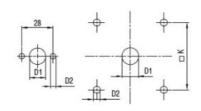
	DC21A			
		48V	Α	32
		60V	Α	32
		110V	Α	5
		220V	Α	0.8
		440V	A	0.25
	DC23A (poles in series)	440 0		0.20
	BOZOA (poles in series)	24V	Α	32 (1)
		48V	A	32 (2)
		60V	A	32 (3)
		110V	A	
		220V		15 (3)
	DC13	220 V	Α	12 (4)
	DC13	24)/	۸	20
		24V	A	32
		48V	Α	25
		60V	Α	14
		110V	Α	3
		220V	Α	0.5
		440V	Α	0.15
Power dissipation			W	1.6
Mechanical features				
Terminals screw				M4
Tightening torque for te	erminals max		Nm	1.2
Conductor size				
	AWG - Rigid cable			
	· ·	min	AWG	16
		Max	AWG	8
	AWG - Flexible cable			
		min	AWG	16
		Max	AWG	10
	Conductor size (IEC) - Flexible cable	IVICA	7,110	10
	Conductor Size (IEC) - I lexible cable	min	mm²	1.5
	Conductor size (IFO) Divid cable	Max	mm²	6
	Conductor size (IEC) - Rigid cable			4 5
		min	mm²	1.5
		Max	mm²	10
Mechanical life			cycles	1X10 ⁶
UL technical data				
Motor power for direct-				
	for three-phase motor			
		120V	HP	3
		240V	HP	7.5
		480V	HP	15
		600V	HP	15
	for single-phase motor			
		120V	HP	1.5
		240V	HP	3
Ambient conditions				
Temperature				
	Operating temperature			
	. •	min	°C	-25
		max	°C	+55
			-	
	Storage temperature			
	Storage temperature	min	°C	-40

electric ROTARY CAM SWITCH GX SERIES, CHANGEOVER SWITCH WITHOUT 0, 2 POLES 32A, FOR FRONT MOUNTING WITH BLACK HANDLE, FRONT PLATE 65X65MM

ENERGY AND AUTOMATION

	max	°C.	+/0
Resistance & Protection			
Frontal IP degree			IP65
Terminals IP degree		•	IP20
Dimensions			

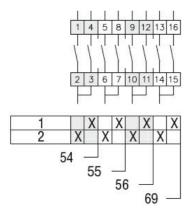




Drillings for 4 screws fixing (4V version).

Series	Dimensions						L Number of elements												
Selles	□A	C	ØD1	ØD2	Е	□K	□N	1	2	3	4	5	6	7	8	9	10	11	12
GX16	48	39.5	12	5	26.5	36	6	43	51.5	60	68.5	77	85.5	94	102.5	111	119.5	128	136.5
GX20	48	39.5	12	5	26.5	36	6	43	51.5	60	68.5	77	85.5	94	102.5	111	119.5	128	136.5
GX32	65	53	14	5	34.5	48	7	51	63	75	85	99	111	123	135	147	159	171	183
GX40	65	53	14	5	34.5	48	7	51	63	75	85	99	111	123	135	147	159	171	183

Wiring diagrams



Certifications and compliance

Compliance

CSA C22.2 n° 14

IEC/EN/BS 60947-1

IEC/EN/BS 60947-3

IEC/EN/BS 60947-5-1

IEC/EN/BS 61058-1

UL60947-4-1

Certificates

cULus

EAC

ETIM classification

ETIM 8.0

EC001105 - Offload switch