electric ENCLOSED ROTARY CAM SWITCH GX SERIES, MULTI-STEP 0-1-2, 2 POLES 32A IN PLASTIC ENCLOSURE 110X110MM WITH BLACK HANDLE **ENERGY AND AUTOMATION**

Product designation			Enclosed rotary cam switch
Product type designation			GX32
General characteristics			
Switching diagram			123 - Multi-step 0-1-2 2 poles
N° of elements			2
			P - Plastic
Mounting form			enclosure with black handle
Contact characteristics			DIACK HARIUIE
Rated insulation voltage Ui			
	IEC/EN	V	690
	UL/CSA	V	600
Rated impulse withstand voltage Uimp		kV	6
Conventional free air thermal current Ith			
	IEC/EN	Α	32
	UL/CSA	Α	32
Rated operational voltage		V	440
Rated operational impulse voltage		kV	4
Maximum fuse size for short-circuit protection In (gG)			
	10kA	Α	35
	15kA	A	35
Date dich out time a comment law.	25kA	A	35
Rated short time current Icw	1s	IzΛ	1000
Conductivity	15	kA	10/5 mA/V
Operational current le IEC/EN			10/3 1117/ V
AC1/AC21A			
7.6.17.162.17.		Α	32
AC15			
	110V	Α	25
	220/230V	Α	20
	380/400V	Α	10
	660/690V	Α	2
Rated operational power in AC			
Three-phase AC-3			
	220/230V	kW	7.5
	380/440V	kW	11
Cingle phase AC 2	500/690V	kW	11
Single-phase AC-3	110V	kW	1.8
	220/230V	kW	3.5
	380/440V	kW	5.5 5.5
Three-phase AC23A	300/7701	17.4.4	J.U
711100 p11000 7102071	220/230V	kW	8
	380/440V	kW	15
	500/690V	kW	15
Single-phase AC23A			
	110V	kW	2.2
	220/230V	kW	3.5
	380/440V	kW	6

electric ENCLOSED ROTARY CAM SWITCH GX SERIES, MULTI-STEP 0-1-2, 2 POLES 32A IN PLASTIC ENCLOSURE 110X110MM WITH BLACK HANDLE ENERGY AND AUTOMATION

	20011			
	DC21A	4017	_	
		48V	A	32
		60V	Α	32
		110V	Α	5
		220V	Α	0.8
		440V	Α	0.25
	DC23A (poles in series)			
		24V	Α	32 (1)
		48V	Α	32 (2)
		60V	Α	32 (3)
		110V	Α	15 (3)
		220V	Α	12 (4)
	DC13			_
		24V	Α	32
		48V	Α	25
		60V	Α	14
		110V	Α	3
		220V	Α	0.5
		440V	Α	0.15
Power dissipation			W	1.6
Mechanical features			,,,	110
Terminals screw				M4
Tightening torque for te	erminals may		Nm	1.2
Conductor size	Similas max		14111	1.2
Conductor Size	AWC Bigid coblo			
	AWG - Rigid cable		A1A/C	10
		min	AWG	16
		Max	AWG	8
	AWG - Flexible cable			
		min	AWG	16
		Max	AWG	10
	Conductor size (IEC) - Flexible cable			
		min	mm²	1.5
		Max	mm²	6
	Conductor size (IEC) - Rigid cable			
		min	mm²	1.5
		Max	mm²	10
Mechanical life			cycles	1X10 ⁶
UL technical data				
Motor power for direct-	on-line control			
	for three-phase motor			
	•	120V	HP	3
		240V	HP	7.5
		480V	HP	15
		600V	HP	15
	for single-phase motor			
		120V	HP	1.5
		240V	HP	3
A male in out on a multiple of				~
Ambient conditions		Z-10 V		
Ambient conditions Temperature		240 (- 111	
Temperature	Operating temperature	240 V		
	Operating temperature			25
	Operating temperature	min	°C	-25
				-25 +55
	Operating temperature Storage temperature	min max	°C °C	+55
		min	°C	

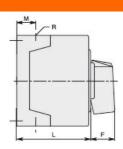


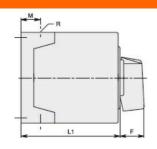
electric ENCLOSED ROTARY CAM SWITCH GX SERIES, MULTI-STEP 0-1-2, 2 POLES 32A IN PLASTIC ENCLOSURE 110X110MM WITH BLACK HANDLE

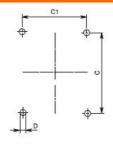
ENERGY AND AUTOMATION

Resistance & Protection
Frontal IP degree
Terminals IP degree
IP20

Dimensions

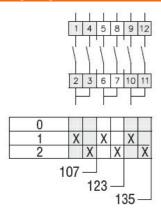






GX16 GX20	90x90	1-2	3-5 3-5	90	90	79	79	4.5	25	19	30	71.3	98.3	4xPG16	IP65
GX16	110x110	1 - 3	4-7		1		3			l i			1		
GX20		1 - 3	4-7	110	110	00.4	00	4.5	20	04	20.5	05.5	110 5	40004	IDCC
GX32]	1 - 2	3-4	110	110	98.4	83	4.5	32	21	39.5	85.5	119.5	4xPG21	IP65
GX40		1 - 2	3-4												

Wiring diagrams



Certifications and compliance

Compliance

IEC/EN/BS 60947-1

IEC/EN/BS 60947-3

IEC/EN/BS 60947-5-1

IEC/EN/BS 61058-1

Certificates

EAC

ETIM classification

ETIM 8.0

EC001029 -Selector switch, complete