electric ENCLOSED ROTARY CAM SWITCH 7GX SERIES, ON-OFF SWITCH 2 POLES 32A IN PLASTIC ENCLOSURE 110X110MM WITH BLACK HANDLE **ENERGY AND AUTOMATION**

Product designation			Enclosed rotary cam switch
Product type designation			GX32
General characteristics			C / (C)
Switching diagram			06 - ON/OFF switch 2 poles
N° of elements			1
Mounting form			P - Plastic enclosure with black handle
Contact characteristics			Didok Harrano
Rated insulation voltage Ui			
	IEC/EN	V	690
	UL/CSA	V	600
Rated impulse withstand voltage Uimp		kV	6
Conventional free air thermal current Ith	IEO/EN	۸	20
	IEC/EN UL/CSA	A A	32 32
Rated operational voltage	UL/CSA		440
Rated operational impulse voltage		kV	4
Maximum fuse size for short-circuit protection In (gG)			·
,	10kA	Α	35
	15kA	Α	35
	25kA	Α	35
Rated short time current Icw			
	1s	kA	1000
Conductivity			10/5 mA/V
Operational current le IEC/EN AC1/AC21A			
ACT/ACZTA		Α	32
AC15			32
7.010	110V	Α	25
	220/230V	Α	20
	380/400V	Α	10
	660/690V	Α	2
Rated operational power in AC			
Three-phase AC-3	000/000/		
	220/230V	kW	7.5
	380/440V 500/690V	kW kW	11 11
Single-phase AC-3	300/090 V	KVV	11
Single phase AO 3	110V	kW	1.8
	220/230V	kW	3.5
	380/440V	kW	5.5
Three-phase AC23A			
	220/230V	kW	8
	380/440V	kW	15
-	500/690V	kW	15
Single-phase AC23A	4400	1367	0.0
	110V	kW	2.2
	220/230V	kW kw	3.5
Rated operational current in DC	380/440V	kW	6

electric ENCLOSED ROTARY CAM SWITCH 7GX SERIES, ON-OFF SWITCH 2 POLES 32A IN PLASTIC ENCLOSURE 110X110MM WITH BLACK HANDLE

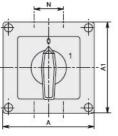
DC21A 48V Α 32 60V Α 32 110V Α 5 220V Α 0.8 440V Α 0.25 DC23A (poles in series) 24V Α 32 (1) 48V Α 32 (2) 60V 32 (3) Α 110V Α 15 (3) 220V Α 12 (4) DC13 24V Α 32 48V 25 Α 60V Α 14 110V 3 220V Α 0.5 440V Α 0.15 Power dissipation W 1.6 Mechanical features Terminals screw M4 Tightening torque for terminals max Nm 1.2 Conductor size AWG - Rigid cable **AWG** 16 min Max **AWG** 8 AWG - Flexible cable **AWG** 16 min Max **AWG** 10 Conductor size (IEC) - Flexible cable min mm² 1.5 Max mm² 6 Conductor size (IEC) - Rigid cable min mm² 1.5 Max mm² 10 Mechanical life 1X10⁶ cycles UL technical data Motor power for direct-on-line control for three-phase motor 120V HP 3 240V HP 7.5 HP 480V 15 ΗP 600V 15 for single-phase motor 1.5 120V HP 240V HP 3 Ambient conditions Temperature Operating temperature °C -25 min +55 °C max Storage temperature °C -40 min

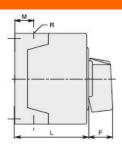
electric ENCLOSED ROTARY CAM SWITCH 7GX SERIES, ON-OFF SWITCH 2 POLES 32A IN PLASTIC ENCLOSURE 110X110MM WITH BLACK HANDLE

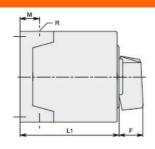
ENERGY AND AUTOMATION

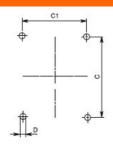


Dimensions



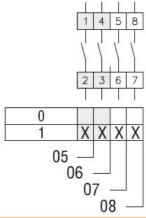






GX16	90x90	1 - 2	3-5	90	90	79	79	4.5	25	19	30	71.3	98.3	4xPG16	IP65
GX20		1 - 2	3-5	90	90	79	79	4.5	25	19	30	71.3	90.3	4XFG10	1100
GX16	110x110	1 - 3	4-7												
GX20 GX32		1 - 3	4-7	110	110	98.4	83	4.5	32	21	39.5	85.5	119.5	4xPG21	IP65
GX32		1 - 2	3-4	110	110	90.4	03	4.5	32	21	39.5	65.5	119.5	4XPGZ1	1100
GX40		1-2	3-4												

Wiring diagrams



Certifications and compliance

Compliance

IEC/EN/BS 60947-1

IEC/EN/BS 60947-3

IEC/EN/BS 60947-5-1

IEC/EN/BS 61058-1

Certificates

EAC

ETIM classification

ETIM 8.0

EC001029 -Selector switch, complete