ROTARY CAM SWITCH GX SERIES, ON-OFF SWITCH 1 POLE 20A, FOR FRONT MOUNTING WITH BLACK HANDLE, FRONT PLATE 48X48MM



Product designation			Rotary cam
•			switches GX20
Product type designation General characteristics			GA20
			90 - ON/OFF
Switching diagram			switch 1 pole
N° of elements			1
Manustin of famo			U - Front
Mounting form			mounting with black handle
Contact characteristics			black flaffule
Rated insulation voltage Ui			
· ·	IEC/EN	V	690
	UL/CSA	V	600
Rated impulse withstand voltage Uimp		kV	6
Conventional free air thermal current Ith			
	IEC/EN	Α	20
	UL/CSA	A	15
Rated operational voltage		V	440
Rated operational impulse voltage		kV	4
Maximum fuse size for short-circuit protection In (gG)	10kA	۸	20
	15kA	A A	20 20
	25kA	A	20
Rated short time current lcw	20171		20
Trained Street with State of the Street	1s	kA	250
Conductivity	-		10/5 mA/V
Operational current le IEC/EN			
AC1/AC21A			
		Α	20
AC15			
	110V	Α	10
	220/230V	Α	8
	380/400V	A	6
Poted operational power in AC	660/690V	Α	1.5
Rated operational power in AC Three-phase AC-3			
Tillee-pilase AC-3	220/230V	kW	3.7
	380/440V	kW	5. <i>7</i> 5.5
	500/690V	kW	5.5
Single-phase AC-3			
•	110V	kW	0.75
	220/230V	kW	1.8
	380/440V	kW	3
Three-phase AC23A			
	220/230V	kW	4



ROTARY CAM SWITCH GX SERIES, ON-OFF SWITCH 1 POLE 20A, FOR FRONT MOUNTING WITH BLACK HANDLE, FRONT PLATE 48X48MM

		380/440V	kW	7.5
		500/690V	kW	7.5
	Cingle phase AC22A	300/030 V	KVV	7.5
	Single-phase AC23A	4401/	1.147	0.75
		110V	kW	0.75
		220/230V	kW	2.2
		380/440V	kW	3.5
Rated operational c	urrent in DC			
	DC21A			
		48V	Α	20
		60V	Α	20
		110V	Α	4
		220V	A	0.6
		440V	A	0.25
	D0004 (1 : : :)	440 V	A	0.25
	DC23A (poles in series)		_	
		24V	Α	20 (1)
		48V	Α	20 (2)
		60V	Α	20 (3)
		110V	Α	10 (3)
		220V	Α	8 (4)
	DC13			
	5510	24V	Α	20
		48V	A	16
		60V	Α	12
		110V	Α	1
		220V	Α	0.4
		440V	Α	0.15
Power dissipation			W	0.6
Mechanical features	5			
Terminals screw				M3
Tightening torque for	or terminals max		Nm	0.8
Conductor size	T terminate max			0.0
Conductor Size	ANAC Digid coble			
	AWG - Rigid cable			•
		min	AWG	20
		Max	AWG	12
	AWG - Flexible cable			
		min	AWG	20
		Max	AWG	12
	Conductor size (IEC) - Flexible cable			
	20	min	mm²	0.5
	One director size (IEO) Division 11	Max	mm²	2.5
	Conductor size (IEC) - Rigid cable		=	
		min	mm²	0.5
		Max	mm²	2.5
Mechanical life			cycles	1X10 ⁶
UL technical data				
Motor power for dire	ect-on-line control			
,	for three-phase motor			
	.s. and phase motor	120V	HP	1.5
		240V	HP	3
		480V	HP	5
		600V	HP	5
	for single-phase motor			
		120V	HP	0.75
		240V	HP	1.5

ENERGY AND AUTOMATION

ROTARY CAM SWITCH GX SERIES, ON-OFF SWITCH 1 POLE 20A, FOR FRONT MOUNTING WITH BLACK HANDLE, FRONT PLATE 48X48MM

Ambient conditions

Temperature

Operating temperature

min	°C	-25
max	°C	+55

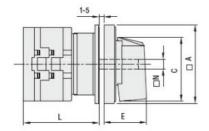
Storage temperature

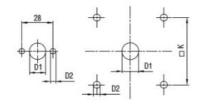
°C min -40 °C +70 max

-	۱ :	-4		0	D	4	4.5 1.4
115	Resi	етаг	וכם	ж.	PrΩ	TAC	rian
	(COI	otai		o.		ιου	иоп

Frontal IP degree	IP65
Terminals IP degree	IP20

Dimensions

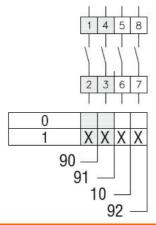




Drillings for 4 screws fixing (4V version).

Series	Dimensions					L Number of elements													
Selles	□A	C	ØD1	ØD2	E	□K	□N	1	2	3	4	5	6	7	8	9	10	11	12
GX16	48	39.5	12	5	26.5	36	6	43	51.5	60	68.5	77	85.5	94	102.5	111	119.5	128	136.5
GX20	48	39.5	12	5	26.5	36	6	43	51.5	60	68.5	77	85.5	94	102.5	111	119.5	128	136.5
GX32	65	53	14	5	34.5	48	7	51	63	75	85	99	111	123	135	147	159	171	183
GX40	65	53	14	5	34.5	48	7	51	63	75	85	99	111	123	135	147	159	171	183

Wiring diagrams



Certifications and compliance

Compliance

CSA C22.2 n° 14

IEC/EN/BS 60947-1

IEC/EN/BS 60947-3

IEC/EN/BS 60947-5-1

IEC/EN/BS 61058-1

UL60947-4-1

Certificates

GX2090U

cULus

EAC

ETIM classification



GX2090U

ROTARY CAM SWITCH GX SERIES, ON-OFF SWITCH 1 POLE 20A, FOR FRONT MOUNTING WITH BLACK HANDLE, FRONT PLATE 48X48MM

ETIM 8.0

EC001105 - Offload switch