

**ENERGY AND AUTOMATION** 

# ROTARY CAM SWITCH GX SERIES, CHANGEOVER SWITCH WITHOUT 0, 4 POLES 20A, FOR FRONT MOUNTING WITHOUT FRONT PLATE WITH KEY OPERATION FOR HOLE Ø22MM **FIXING**

Product designation				Rotary cam
Product type designation	on			switches GX20
General characteristics				GAZU
Switching diagram				69 - Changeover switch without 0 4 poles
N° of elements				4
Mounting form  Contact characteristics				U12 - Front mounting without front plate with key operation for hole diam. 22mm fixing
Rated insulation voltage				
		IEC/EN UL/CSA	V V kV	690 600
Rated impulse withstar Conventional free air th			KV	0
Conventional nee all ti	ermai current iur	IEC/EN UL/CSA	A A	20 15
Rated operational volta			V	440
Rated operational impu	ılse voltage		kV	4
Maximum fuse size for	short-circuit protection In (gG)	10kA	Α	20
		15kA	Α	20
		25kA	Α	20
Rated short time curren	nt Icw	1s	kA	250
Conductivity				10/5 mA/V
Operational current le	IEC/EN AC1/AC21A		A	20
	AC15			
		110V 220/230V 380/400V	A A A	10 8 6
		660/690V	Α	1.5
Rated operational pow	er in AC			
	Three-phase AC-3			
		220/230V	kW	3.7
		380/440V	kW	5.5
	0	500/690V	kW	5.5
	Single-phase AC-3	4401	[-1.67	0.75
		110V	kW	0.75
		220/230V 380/440V	kW kW	1.8 3
	Three-phase AC23A	300/440 V	KVV	
	THOO PHOO NOZON	220/230V	kW	4
		380/440V	kW	7.5
		500/690V	kW	7.5
	Single-phase AC23A	110V	kW	0.75
		1100	17.4.4	



ROTARY CAM SWITCH GX SERIES, CHANGEOVER SWITCH WITHOUT 0, 4 POLES 20A, FOR

FRONT MOUNTING WITHOUT FRONT PLATE WITH KEY OPERATION FOR HOLE Ø22MM **ENERGY AND AUTOMATION FIXING** kW 220/230V 2.2 380/440V kW 3.5 Rated operational current in DC DC21A 20 48V Α 60V Α 20 110V Α 4 220V Α 0.6 440V 0.25 DC23A (poles in series) Α 24V 20 (1) 48V Α 20 (2) 20 (3) 60V Α 110V 10 (3) 220V 8 (4) DC13 Α 24V 20 48V 16 Α 60V Α 12 110V 1 220V Α 0.4 440V Α 0.15 W Power dissipation 0.6 Mechanical features М3 Terminals screw Tightening torque for to Conductor size

terminals max		Nm	0.8
AWG - Rigid cable			
	min	AWG	20
	Max	AWG	12
AWG - Flexible cable			
	min	AWG	20
	Max	AWG	12
Conductor size (IEC) - Flexible cable			
	min	mm²	0.5
	Max	mm²	2.5
Conductor size (IEC) - Rigid cable			
	min	mm²	0.5
	Max	mm²	2.5
		cycles	1X10 <sup>6</sup>
t-on-line control			

#### Motor power for directfor three-phase motor 120V HP 1.5 240V HP 3 480V HP 5 600V HP 5

for single-phase motor			
	120V	HP	0.75
	240V	HP	1.5

## Temperature

Ambient conditions

Mechanical life UL technical data

Operating temperature

°C -25 min

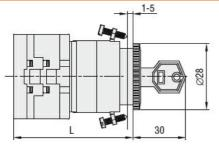


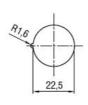
**ENERGY AND AUTOMATION** 

ROTARY CAM SWITCH GX SERIES, CHANGEOVER SWITCH WITHOUT 0, 4 POLES 20A, FOR FRONT MOUNTING WITHOUT FRONT PLATE WITH KEY OPERATION FOR HOLE Ø22MM FIXING

	max	°C	+55	
Storage temperature				
	min	°C	-40	
	max	°C	+70	
Resistance & Protection				
Frontal IP degree			IP65	
Terminals IP degree			IP20	
Dimensions				

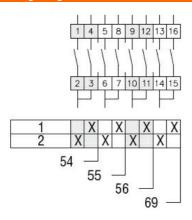
## Dimensions





Series	L				
	1	2	3	8	
GX16	54	62.5	71	113.4	
GX20	54	62.5	71	113.4	

## Wiring diagrams



### Certifications and compliance

Compliance

CSA C22.2 n° 14

IEC/EN/BS 60947-1

IEC/EN/BS 60947-3

IEC/EN/BS 60947-5-1

IEC/EN/BS 61058-1 UL60947-4-1

Certificates

cULus

EAC

ETIM classification

**ETIM 8.0** 

EC001029 -Selector switch, complete