## ENCLOSED ROTARY CAM SWITCH GX SERIES, CHANGEOVER SWITCH 2 POLES 20A IN PLASTIC ENCLOSURE 90X90MM WITH BLACK HANDLE

Product designation			Enclosed rotary cam switch
Product type designation			GX20
General characteristics			<u> </u>
Switching diagram			52 - Changeover switch 2 poles
N° of elements			2
			P - Plastic
Mounting form	IEC/EN		enclosure with black handle
Contact characteristics			DIACK HARIOTE
Rated insulation voltage Ui			
· ·	IEC/EN	V	690
	UL/CSA	V	600
Rated impulse withstand voltage Uimp		kV	6
Conventional free air thermal current Ith			
			20
	UL/CSA		15
Rated operational voltage		-	440
Rated operational impulse voltage		kV	4
Maximum fuse size for short-circuit protection In (gG)	401.4		0.0
			20 20
			20
Rated short time current lcw	ZUKA		20
Trated Short time current low	19	kΔ	250
Conductivity	10	10.1	10/5 mA/V
Operational current le IEC/EN			10/0 11/2 4
AC1/AC21A			
		Α	20
AC15			
	110V	Α	10
			8
			6
	660/690V	Α	1.5
Rated operational power in AC			
Three-phase AC-3	000/0001	1.147	2.7
			3.7 5.5
			5.5 5.5
Single-phase AC-3	300/090 V	KVV	5.5
Single phase No 5	110V	kW	0.75
			1.8
			3
Three-phase AC23A			
•	220/230V	kW	4
			7.5
	500/690V	kW	7.5
Single-phase AC23A			
			0.75
			2.2
Rated operational current in DC	380/440V	κVV	3.5



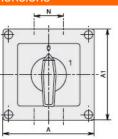
## ENCLOSED ROTARY CAM SWITCH GX SERIES, CHANGEOVER SWITCH 2 POLES 20A IN PLASTIC ENCLOSURE 90X90MM WITH BLACK HANDLE

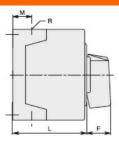
	2004			
	DC21A	4014		
		48V	A	20
		60V	Α	20
		110V	Α	4
		220V	Α	0.6
		440V	Α	0.25
	DC23A (poles in series)			
		24V	Α	20 (1)
		48V	Α	20 (2)
		60V	Α	20 (3)
		110V	Α	10 (3)
		220V	Α	8 (4)
	DC13			
		24V	Α	20
		48V	Α	16
		60V	Α	12
		110V	Α	1
		220V	Α	0.4
		440V	Α	0.15
Power dissipation			W	0.6
Mechanical features			•••	0.0
Terminals screw				M3
Tightening torque for te	arminals may		Nm	0.8
Conductor size	Similas max		1 1111	0.0
Conductor Size	AWC Rigid coble			
	AWG - Rigid cable		A1A/C	20
		min	AWG	20
		Max	AWG	12
	AWG - Flexible cable			
		min	AWG	20
		Max	AWG	12
	Conductor size (IEC) - Flexible cable			
		min	mm²	0.5
		Max	mm²	2.5
	Conductor size (IEC) - Rigid cable			
		min	mm²	0.5
		Max	mm²	2.5
Mechanical life			cycles	1X10 <sup>6</sup>
UL technical data				
Motor power for direct-	on-line control			_
	for three-phase motor			
		120V	HP	1.5
		240V	HP	3
		480V	HP	5
		600V	HP	5
	for single-phase motor			
		120V	HP	0.75
		240V	HP	1.5
Ambient conditions				
Temperature				
	Operating temperature			
	-ps.amg temperature	min	°C	-25
		max	°C	+55
		IIIax	U	100
	Storage temperature			
	Storage temperature	min	°C	-40

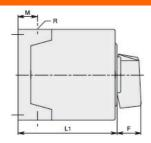
**ENERGY AND AUTOMATION** 

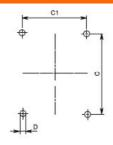
ENCLOSED ROTARY CAM SWITCH GX SERIES, CHANGEOVER SWITCH 2 POLES 20A IN PLASTIC ENCLOSURE 90X90MM WITH BLACK HANDLE





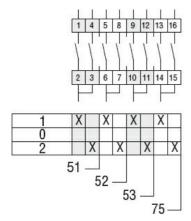






GX16	90x90	1 - 2	3-5	90	90	79	79	4.5	25	19	30	71.3	98.3	4xPG16	IP65
GX20		1 - 2	3-5	90	90	79	79	4.5	25	19	30	71.3	90.3	4XFG10	1100
GX16	110x110	1 - 3	4-7												
GX20		1 - 3	4-7	110	110	00.4	83	4.5	32	21	20.5	0E E	119.5	4xPG21	IDGE
GX32		1 - 2	3-4	110	110	98.4	03	4.5	32	21	39.5	85.5	119.5	4XPGZ1	IP65
GX40		1 - 2	3-4												

## Wiring diagrams



## Certifications and compliance

Compliance

IEC/EN/BS 60947-1

IEC/EN/BS 60947-3

IEC/EN/BS 60947-5-1

IEC/EN/BS 61058-1

Certificates

EAC

ETIM classification

**ETIM 8.0** 

EC001029 -Selector switch, complete