

ROTARY CAM SWITCH GX SERIES, CHANGEOVER SWITCH 1 POLE 20A, FOR FRONT MOUNTING WITH BLACK HANDLE, FRONT PLATE 48X48MM

Product designation			Rotary cam switches
Product type designation			GX20
General characteristics			<u> </u>
Switching diagram			51 - Changeover switch 1 pole
N° of elements			1
Mounting form			U - Front mounting with black handle
Contact characteristics			Diagrama in a maria in
Rated insulation voltage Ui			
	IEC/EN	V	690
	UL/CSA	V	600
Rated impulse withstand voltage Uimp		kV	6
Conventional free air thermal current Ith	150/5N		0.0
	IEC/EN UL/CSA	A	20 15
Rated operational voltage	UL/CSA	A V	440
Rated operational impulse voltage		kV	4
Maximum fuse size for short-circuit protection In (gG)		ic v	'
(30)	10kA	Α	20
	15kA	Α	20
	25kA	Α	20
Rated short time current lcw			
	1s	kA	250
Conductivity			10/5 mA/V
Operational current le IEC/EN			
AC1/AC21A		Α	20
AC15			20
AOTO	110V	Α	10
	220/230V	Α	8
	380/400V	Α	6
	660/690V	Α	1.5
Rated operational power in AC			
Three-phase AC-3			0.7
	220/230V	kW	3.7
	380/440V 500/690V	kW kW	5.5 5.5
Single-phase AC-3	300/0807	L/V/	J.J
olligie pliase 70-5	110V	kW	0.75
	220/230V	kW	1.8
	380/440V	kW	3
Three-phase AC23A			
	220/230V	kW	4
	380/440V	kW	7.5
	500/690V	kW	7.5
Single-phase AC23A	4401	1 147	0.75
	110V	kW	0.75
	220/230V	kW kw	2.2
Rated operational current in DC	380/440V	kW	3.5





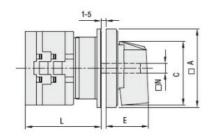
ROTARY CAM SWITCH GX SERIES, CHANGEOVER SWITCH 1 POLE 20A, FOR FRONT MOUNTING WITH BLACK HANDLE, FRONT PLATE 48X48MM

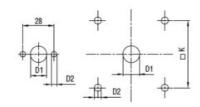
	D0044			
	DC21A	40)/	٨	20
		48V 60V	A	20
		110V	A	20 4
		220V	A	0.6
		220V 440V	A	0.25
	DC22A (polos in porios)	440 V	Α	0.25
	DC23A (poles in series)	0.41/	٨	00 (4)
		24V	A	20 (1)
		48V	A	20 (2)
		60V	A	20 (3)
		110V	A	10 (3)
	D040	220V	A	8 (4)
	DC13	0.41.7		22
		24V	A	20
		48V	Α	16
		60V	Α	12
		110V	Α	1
		220V	Α	0.4
·		440V	Α	0.15
Power dissipation			W	0.6
Mechanical features				
Terminals screw				M3
Tightening torque for te	erminals max		Nm	0.8
Conductor size				
	AWG - Rigid cable			
	•	min	AWG	20
		Max	AWG	12
	AWG - Flexible cable			
		min	AWG	20
		Max	AWG	12
	Conductor size (IEC) - Flexible cable			
	(-0)	min	mm²	0.5
		Max	mm²	2.5
	Conductor size (IEC) - Rigid cable			
	7 (120) Trigid dable	min	mm²	0.5
		Max	mm²	2.5
Mechanical life		IVICA	cycles	1X10 ⁶
UL technical data			Cycles	17/10
Motor power for direct-	on-line control			
Motor power for direct				
	for three-phase motor	120V	HP	1.5
		240V	HP	3
		480V	HP	
				5
	for simple above water	600V	HP	5
	for single-phase motor	400\/	UD	0.75
		120V	HP	0.75
A sobject againstities		240V	HP	1.5
Ambient conditions				
Temperature	O control to the control of			
	Operating temperature		o -	
		min	°C	-25
		max	°C	+55
	Storage temperature			
		min	°C	-40

ENERGY AND AUTOMATION

ROTARY CAM SWITCH GX SERIES, CHANGEOVER SWITCH 1 POLE 20A, FOR FRONT MOUNTING WITH BLACK HANDLE, FRONT PLATE 48X48MM

	max	,C	+70
Resistance & Protection			
Frontal IP degree			IP65
Terminals IP degree	_	•	IP20
Dimensions			

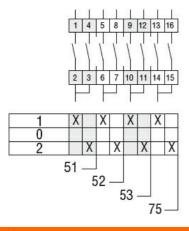




Drillings for 4 screws fixing (4V version).

Series	Dimensions							L Number of elements											
	□A	C	ØD1	ØD2	Е	□K	□N	1	2	3	4	5	6	7	8	9	10	11	12
GX16	48	39.5	12	5	26.5	36	6	43	51.5	60	68.5	77	85.5	94	102.5	111	119.5	128	136.5
GX20	48	39.5	12	5	26.5	36	6	43	51.5	60	68.5	77	85.5	94	102.5	111	119.5	128	136.5
GX32	65	53	14	5	34.5	48	7	51	63	75	85	99	111	123	135	147	159	171	183
GX40	65	53	14	5	34.5	48	7	51	63	75	85	99	111	123	135	147	159	171	183

Wiring diagrams



Certifications and compliance

Compliance

CSA C22.2 n° 14

IEC/EN/BS 60947-1

IEC/EN/BS 60947-3

IEC/EN/BS 60947-5-1

IEC/EN/BS 61058-1

UL60947-4-1

Certificates

cULus

EAC

ETIM classification

ETIM 8.0

GX2051U

EC001105 - Offload switch