

## **GX2026U** ROTARY CAM SWITCH GX SERIES, 3-PHASE MOTOR REVERSING SWITCH WITH SPRING RETURN 20A, FOR FRONT MOUNTING WITH BLACK HANDLE, FRONT PLATE 48X48MM

Product designation			Rotary cam
Product type designation			switches GX20
General characteristics			9720
Switching diagram			26 - 3-phase motor reversing switch with spring return
N° of elements			3
Mounting form			U - Front mounting with black handle
Contact characteristics			
Rated insulation voltage Ui			
	IEC/EN	V	690
	UL/CSA	V	600
Rated impulse withstand voltage Uimp		kV	6
Conventional free air thermal current Ith			
	IEC/EN	A	20
	UL/CSA	A V	15
Rated operational voltage Rated operational impulse voltage		kV	440
Maximum fuse size for short-circuit protection In (gG)		ĸv	4
Maximum ruse size for short-circuit protection in (go)	10kA	А	20
	15kA	A	20
	25kA	A	20
Rated short time current Icw			
	1s	kA	250
Conductivity			10/5 mA/V
Operational current le IEC/EN			
AC1/AC21A			
		Α	20
AC15			
	110V	A	10
	220/230V	A	8
	380/400V	A	6
Deted energtional nerves in AC	660/690V	A	1.5
Rated operational power in AC Three-phase AC-3			
Thee-phase AC-5	220/230V	kW	3.7
	380/440V	kW	5.5
	500/690V	kW	5.5
Single-phase AC-3			
5 1	110V	kW	0.75
	220/230V	kW	1.8
	380/440V	kW	3
Three-phase AC23A			
	220/230V	kW	4
	380/440V	kW	7.5
	500/690V	kW	7.5
Single-phase AC23A			
	110V	kW	0.75
	220/230V	kW	2.2
	380/440V	kW	3.5

GX2026U



Rated operational current in DC

	DC21A			
		48V	А	20
		60V	A	20
		110V	A	4
		220V	А	0.6
		440V	А	0.25
	DC23A (poles in series)			
		24V	А	20 (1)
		48V	А	20 (2)
		60V	А	20 (3)
		110V	А	10 (3)
		220V	А	8 (4)
	DC13			
		24V	А	20
		48V	А	16
		60V	А	12
		110V	А	1
		220V	А	0.4
		440V	А	0.15
Power dissipation			W	0.6
Mechanical features				
Terminals screw				M3
Tightening torque for te	erminals max		Nm	0.8
Conductor size				
	AWG - Rigid cable			
	<b>9 1 1 1</b>	min	AWG	20
		Max	AWG	12
	AWG - Flexible cable			
		min	AWG	20
		Max	AWG	12
	Conductor size (IEC) - Flexible cable			
		min	mm²	0.5
		Max	mm²	2.5
	Conductor size (IEC) - Rigid cable			
		min	mm²	0.5
		Max	mm²	2.5
Mechanical life			cycles	1X10 <sup>6</sup>
UL technical data			,	
Motor power for direct-	on-line control			
	for three-phase motor			
		120V	HP	1.5
		240V	HP	3
		480V	HP	5
		600V	HP	5
	for single-phase motor			
	3.5 F	120V	HP	0.75
		240V	HP	1.5
Ambient conditions				-
Temperature				
	Operating temperature			
		min	°C	-25
		max	°C	+55
		max	0	

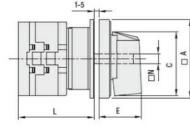
GX2026U

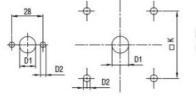
Storage temperature



## GX2026U ROTARY CAM SWITCH GX SERIES, 3-PHASE MOTOR REVERSING SWITCH WITH SPRING RETURN 20A, FOR FRONT MOUNTING WITH BLACK HANDLE, FRONT PLATE 48X48MM

	min max	°C °C	-40 +70
Resistance & Protection			
Frontal IP degree			IP65
Terminals IP degree			IP20
Dimensions			
10			

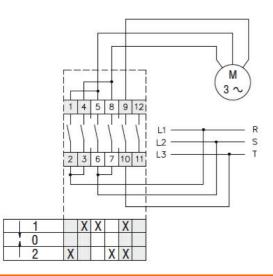




Drillings for 4 screws fixing (4V version).

Series			D	imensio	ns			L Number of elements											
Selles	□A	С	ØD1	ØD2	E	□K	۵N	1	2	3	4	5	6	7	8	9	10	11	12
GX16	48	39.5	12	5	26.5	36	6	43	51.5	60	68.5	77	85.5	94	102.5	111	119.5	128	136.5
GX20	48	39.5	12	5	26.5	36	6	43	51.5	60	68.5	77	85.5	94	102.5	111	119.5	128	136.5
GX32	65	53	14	5	34.5	48	7	51	63	75	85	99	111	123	135	147	159	171	183
GX40	65	53	14	5	34.5	48	7	51	63	75	85	99	111	123	135	147	159	171	183

Wiring diagrams



## Certifications and compliance

. .

Compliance		
	CSA C22.2 n° 14	
	IEC/EN/BS 60947-1	
	IEC/EN/BS 60947-3	
	IEC/EN/BS 60947-5-1	
	IEC/EN/BS 61058-1	
	UL60947-4-1	
Certificates		
	cULus	
	EAC	
ETIM classification		
ETIM 8.0		EC001105 - Off- load switch

GX2026U