

ROTARY CAM SWITCH GX SERIES, MULTI-STEP 0-1-2, 3 POLES 20A, FOR FRONT MOUNTING WITH BLACK HANDLE, FRONT PLATE 48X48MM

Product designation			Rotary cam switches
Product type designation			GX20
General characteristics			
Switching diagram			135 - Multi-step 0-1-2 3 poles
N° of elements			3
Mounting form			U - Front mounting with black handle
Contact characteristics			black Hariaic
Rated insulation voltage Ui			
	IEC/EN	V	690
	UL/CSA	V	600
Rated impulse withstand voltage Uimp		kV	6
Conventional free air thermal current Ith			
	IEC/EN	Α	20
	UL/CSA	Α	15
Rated operational voltage		V	440
Rated operational impulse voltage		kV	4
Maximum fuse size for short-circuit protection In (gG)	401.4	•	0.0
	10kA 15kA	A A	20 20
	25kA	A	20
Rated short time current lcw	ZJKA		20
Nated Short time current low	1s	kA	250
Conductivity			10/5 mA/V
Operational current le IEC/EN			
AC1/AC21A			
		Α	20
AC15			
	110V	Α	10
	220/230V	Α	8
	380/400V	Α	6
	660/690V	Α	1.5
Rated operational power in AC			
Three-phase AC-3	000/000/	1474	2.7
	220/230V 380/440V	kW	3.7
	380/440V 500/690V	kW kW	5.5 5.5
Single-phase AC-3	300/080V	r\ v v	J.J
Oiligie-pilase AO-3	110V	kW	0.75
	220/230V	kW	1.8
	380/440V	kW	3
Three-phase AC23A		<u> </u>	
·	220/230V	kW	4
	380/440V	kW	7.5
	500/690V	kW	7.5
Single-phase AC23A			
	110V	kW	0.75
	220/230V	kW	2.2
Rated operational current in DC	380/440V	kW	3.5





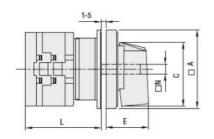
ROTARY CAM SWITCH GX SERIES, MULTI-STEP 0-1-2, 3 POLES 20A, FOR FRONT MOUNTING WITH BLACK HANDLE, FRONT PLATE 48X48MM

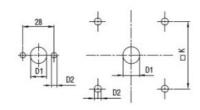
	DC24A			
	DC21A	48V	۸	20
		46 V 60 V	A A	20
		110V		
		220V	A	4
		440V	A A	0.6
	DC22 A (polos in parios)	440 V	A	0.25
	DC23A (poles in series)	24V	۸	20 (1)
		48V	A A	20 (1)
		60V	A	20 (2)
		110V	A	20 (3) 10 (3)
		220V	A	8 (4)
	DC13	220 V		0 (4)
	DC13	24V	Α	20
		48V	A	16
		60V	A	12
		110V	A	1
		220V		
			A	0.4
Danier diamination		440V	Α	0.15
Power dissipation			W	0.6
Mechanical features				MO
Terminals screw			NI	M3
Tightening torque for te	erminais max		Nm	0.8
Conductor size				
	AWG - Rigid cable	_		
		min	AWG	20
		Max	AWG	12
	AWG - Flexible cable	_		
		min	AWG	20
	-	Max	AWG	12
	Conductor size (IEC) - Flexible cable	_	_	
		min	mm²	0.5
		Max	mm²	2.5
	Conductor size (IEC) - Rigid cable			
		min	mm²	0.5
		Max	mm²	2.5
Mechanical life			cycles	1X10 ⁶
UL technical data				
Motor power for direct-				
	for three-phase motor			
	for three-phase motor	120V	HP	1.5
	for three-phase motor	240V	HP	3
	for three-phase motor	240V 480V	HP HP	3 5
		240V	HP	3
	for three-phase motor for single-phase motor	240V 480V 600V	HP HP HP	3 5 5
		240V 480V 600V	HP HP HP	3 5 5 0.75
		240V 480V 600V	HP HP HP	3 5 5
Ambient conditions		240V 480V 600V	HP HP HP	3 5 5 0.75
Ambient conditions Temperature	for single-phase motor	240V 480V 600V	HP HP HP	3 5 5 0.75
		240V 480V 600V 120V 240V	HP HP HP HP	3 5 5 0.75 1.5
	for single-phase motor	240V 480V 600V 120V 240V	HP HP HP HP	3 5 5 0.75 1.5
	for single-phase motor Operating temperature	240V 480V 600V 120V 240V	HP HP HP HP	3 5 5 0.75 1.5
	for single-phase motor	240V 480V 600V 120V 240V	HP HP HP HP C °C	3 5 5 0.75 1.5
	for single-phase motor Operating temperature	240V 480V 600V 120V 240V	HP HP HP HP	3 5 5 0.75 1.5



ROTARY CAM SWITCH GX SERIES, MULTI-STEP 0-1-2, 3 POLES 20A, FOR FRONT MOUNTING WITH BLACK HANDLE, FRONT PLATE 48X48MM

Resistance & Protection
Frontal IP degree
IP65
Terminals IP degree
IP20
Dimensions

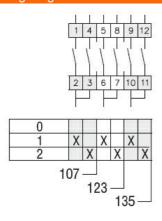




Drillings for 4 screws fixing (4V version).

Series -	Dimensions						L Number of elements												
	□A	C	ØD1	ØD2	Е	□K	□N	1	2	3	4	5	6	7	8	9	10	11	12
GX16	48	39.5	12	5	26.5	36	6	43	51.5	60	68.5	77	85.5	94	102.5	111	119.5	128	136.5
GX20	48	39.5	12	5	26.5	36	6	43	51.5	60	68.5	77	85.5	94	102.5	111	119.5	128	136.5
GX32	65	53	14	5	34.5	48	7	51	63	75	85	99	111	123	135	147	159	171	183
GX40	65	53	14	5	34.5	48	7	51	63	75	85	99	111	123	135	147	159	171	183

Wiring diagrams



Certifications and compliance

Compliance

CSA C22.2 n° 14

IEC/EN/BS 60947-1

IEC/EN/BS 60947-3

IEC/EN/BS 60947-5-1

IEC/EN/BS 61058-1 UL60947-4-1

Certificates

cULus

EAC

ETIM classification

ETIM 8.0

EC001029 -Selector switch, complete