

ENCLOSED ROTARY CAM SWITCH GX SERIES, MULTI-STEP 0-1-2-3-4-5, 1 POLE 20A IN PLASTIC ENCLOSURE 90X90MM WITH BLACK HANDLE

Product designation Product type designation	n			Enclosed rotary cam switch GX20
General characteristics	.1			GAZU
Switching diagram				110 - Multi-step 0-1-2-3-4-5 1 pole
N° of elements				3
Mounting form				P - Plastic enclosure with black handle
Contact characteristics				DIACK HARIOTE
Rated insulation voltage	Ui			
		IEC/EN UL/CSA	V V	690 600
Rated impulse withstand	d voltage Uimp	02/00/(kV	6
Conventional free air the				
		IEC/EN UL/CSA	A	20
Dated approximately voltage	70	UL/CSA	A V	15 440
Rated operational voltage Rated operational impulsion			kV	4
	short-circuit protection In (gG)		K V	<u> </u>
Maximum ruse size for s	more directic protection in (gG)	10kA	Α	20
		15kA	A	20
		25kA	Α	20
Rated short time current	lcw	<u> </u>		
		1s	kA	250
Conductivity				10/5 mA/V
Operational current le IE	EC/EN			
	AC1/AC21A			
			Α	20
	AC15			
		110V	Α	10
		220/230V	Α	8
		380/400V	A	6
Data d aparational passa	r in AC	660/690V	Α	1.5
Rated operational powe				
	Three-phase AC-3	220/230V	kW	3.7
		380/440V	kW	5.7 5.5
		500/440V	kW	5.5
	Single-phase AC-3	230,000 1		
	- 0 - p	110V	kW	0.75
		220/230V	kW	1.8
		380/440V	kW	3
	Three-phase AC23A			
		220/230V	kW	4
		380/440V	kW	7.5
		500/690V	kW	7.5
	Single-phase AC23A			
		110V	kW	0.75
		220/230V	kW	2.2
<u> </u>		380/440V	kW	3.5
Rated operational currer	nt in DC			





ENCLOSED ROTARY CAM SWITCH GX SERIES, MULTI-STEP 0-1-2-3-4-5, 1 POLE 20A IN PLASTIC ENCLOSURE 90X90MM WITH BLACK HANDLE

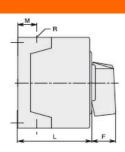
	DC24A			
	DC21A	48V	٨	20
		46 V 60 V	A A	20
		110V		
		220V	A	4
		440V	A A	0.6
	DC22 A (polos in parios)	440 V	A	0.25
	DC23A (poles in series)	24V	۸	20 (1)
		48V	A A	20 (1)
		60V	A	20 (2)
		110V	A	20 (3) 10 (3)
		220V	A	8 (4)
	DC13	220 V		0 (4)
	DC13	24V	Α	20
		48V	A	16
		60V	A	12
		110V	A	1
		220V		
			A	0.4
Danier diamination		440V	Α	0.15
Power dissipation			W	0.6
Mechanical features				MO
Terminals screw			NI	M3
Tightening torque for te	erminais max		Nm	0.8
Conductor size				
	AWG - Rigid cable	_		
		min	AWG	20
		Max	AWG	12
	AWG - Flexible cable	_		
		min	AWG	20
	-	Max	AWG	12
	Conductor size (IEC) - Flexible cable	_	_	
		min	mm²	0.5
		Max	mm²	2.5
	Conductor size (IEC) - Rigid cable			
		min	mm²	0.5
		Max	mm²	2.5
Mechanical life			cycles	1X10 ⁶
UL technical data				
Motor power for direct-				
	for three-phase motor			
	for three-phase motor	120V	HP	1.5
	for three-phase motor	240V	HP	3
	for three-phase motor	240V 480V	HP HP	3 5
		240V	HP	3
	for three-phase motor for single-phase motor	240V 480V 600V	HP HP HP	3 5 5
		240V 480V 600V	HP HP HP	3 5 5 0.75
		240V 480V 600V	HP HP HP	3 5 5
Ambient conditions		240V 480V 600V	HP HP HP	3 5 5 0.75
Ambient conditions Temperature	for single-phase motor	240V 480V 600V	HP HP HP	3 5 5 0.75
		240V 480V 600V 120V 240V	HP HP HP HP	3 5 5 0.75 1.5
	for single-phase motor	240V 480V 600V 120V 240V	HP HP HP HP	3 5 5 0.75 1.5
	for single-phase motor Operating temperature	240V 480V 600V 120V 240V	HP HP HP HP	3 5 5 0.75 1.5
	for single-phase motor	240V 480V 600V 120V 240V	HP HP HP HP C °C	3 5 5 0.75 1.5
	for single-phase motor Operating temperature	240V 480V 600V 120V 240V	HP HP HP HP	3 5 5 0.75 1.5

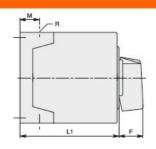


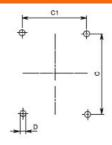
ENCLOSED ROTARY CAM SWITCH GX SERIES, MULTI-STEP 0-1-2-3-4-5, 1 POLE 20A IN PLASTIC ENCLOSURE 90X90MM WITH BLACK HANDLE



Dimensions

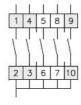






GX16	90x90	1-2	3-5	90	90	79	79	4.5	25	19	30	71.3	98.3	4xPG16	IP65
GX20		1 - 2	3-5	7.70	0.00	6,553	6080	(10.000	77.7	2.70		08.05571			
GX16	110x110	1 - 3	4 - 7		1				The state of the s						
GX20		1 - 3	4-7	110	110	98.4	83	4.5	32	21	39.5	85.5	119.5	4xPG21	IP65
GX32		1 - 2	3-4	110	110	90.4	03	4.5	32	21	39.5	65.5	119.5	4XPGZ1	1100
GX40		1 - 2	3-4												

Wiring diagrams



0					
1	X				
2			Χ		
3		1: 0			X
4		X			
5				Χ	
			110	1	

Certifications and compliance

Compliance

IEC/EN/BS 60947-1

IEC/EN/BS 60947-3

IEC/EN/BS 60947-5-1

IEC/EN/BS 61058-1

Certificates

EAC

ETIM classification

ETIM 8.0

EC001029 -Selector switch, complete