

# **GX20109U** ROTARY CAM SWITCH GX SERIES, MULTI-STEP 0-1-2-3-4, 1 POLE 20A, FOR FRONT MOUNTING WITH BLACK HANDLE, FRONT PLATE 48X48MM

Product designation			Rotary cam
Product type designation			switches GX20
General characteristics			C//20
Switching diagram			109 - Multi-step 0-1-2-3-4 1 pole
N° of elements			2
Mounting form			U - Front mounting with black handle
Contact characteristics			DIACK HARIULE
Rated insulation voltage Ui			
5	IEC/EN	V	690
	UL/CSA	V	600
Rated impulse withstand voltage Uimp		kV	6
Conventional free air thermal current Ith			
	IEC/EN	А	20
	UL/CSA	Α	15
Rated operational voltage		V	440
Rated operational impulse voltage		kV	4
Maximum fuse size for short-circuit protection In (gG)			
	10kA	A	20
	15kA	A	20
Rated short time current Icw	25kA	A	20
Rated short time current icw	1s	kA	250
Conductivity	15	ĸA	 10/5 mA/V
Operational current le IEC/EN			10/3 11/4/ 1
AC1/AC21A			
		А	20
AC15			
	110V	А	10
	220/230V	А	8
	380/400V	А	6
	660/690V	Α	1.5
Rated operational power in AC			
Three-phase AC-3			
	220/230V	kW	3.7
	380/440V	kW	5.5
Single-phase AC-3	500/690V	kW	5.5
Single-phase AC-3	110V	kW	0.75
	220/230V	kW	1.8
	380/440V	kW	3
Three-phase AC23A	000,1101		0
	220/230V	kW	4
	380/440V	kW	7.5
	500/690V	kW	7.5
Single-phase AC23A			
	110V	kW	0.75
	220/230V	kW	2.2
Rated operational current in DC	380/440V	kW	3.5

#### Rated operational current in DC

GX20109U

electric ENERGY AND AUTOMATION

GX20109U ROTARY CAM SWITCH GX SERIES, MULTI-STEP 0-1-2-3-4, 1 POLE 20A, FOR FRONT MOUNTING WITH BLACK HANDLE, FRONT PLATE 48X48MM

	DC21A			
	DEZTA	48V	А	20
		40V 60V	A	20
		110V	A	4
		220V	A	0.6
		440V	A	0.25
	DC23A (poles in series)			
		24V	А	20 (1)
		48V	А	20 (2)
		60V	А	20 (3)
		110V	А	10 (3)
		220V	А	8 (4)
	DC13			
		24V	А	20
		48V	А	16
		60V	А	12
		110V	А	1
		220V	А	0.4
		440V	А	0.15
Power dissipation			W	0.6
Mechanical features				
Terminals screw				M3
Tightening torque for te	erminals max		Nm	0.8
Conductor size				
	AWG - Rigid cable			
		min	AWG	20
		Max	AWG	12
	AWG - Flexible cable			
		min	AWG	20
		Max	AWG	12
	Conductor size (IEC) - Flexible cable			
		min	mm²	0.5
		Max	mm²	2.5
	Conductor size (IEC) - Rigid cable		2	o -
		min	mm²	0.5
Mashaulath		Max	mm²	2.5
Mechanical life UL technical data			cycles	1X10 <sup>6</sup>
Motor power for direct-	-on-line control			
	for three-phase motor			
		120V	HP	1.5
		240V	HP	3
		480V	HP	5
		400V 600V	HP	5
	for single-phase motor	0001		
		120V	HP	0.75
		240V	HP	1.5
Ambient conditions				
Temperature				
	Operating temperature			
		min	°C	-25
		max	°C	+55
	Storage temperature			
	Slorage lemperature			
	Storage temperature	min	°C	-40

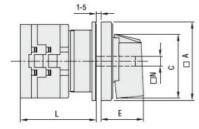
GX20109U

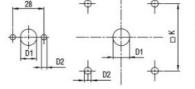
The characteristics described in this document are subject to updates or modifications at any time. The descriptions, technical and functional information, illustrations and instructions in this brochure are purely illustrative, and are consequently not contractually binding



## **GX20109U** ROTARY CAM SWITCH GX SERIES, MULTI-STEP 0-1-2-3-4, 1 POLE 20A, FOR FRONT MOUNTING WITH BLACK HANDLE, FRONT PLATE 48X48MM



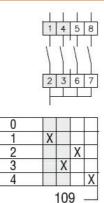




Drillings for 4 screws fixing (4V version).

Series			D	imensio	ns			L Number of elements											
Series	□A	С	ØD1	ØD2	E	□K	۵N	1	2	3	4	5	6	7	8	9	10	11	12
GX16	48	39.5	12	5	26.5	36	6	43	51.5	60	68.5	77	85.5	94	102.5	111	119.5	128	136.5
GX20	48	39.5	12	5	26.5	36	6	43	51.5	60	68.5	77	85.5	94	102.5	111	119.5	128	136.5
GX32	65	53	14	5	34.5	48	7	51	63	75	85	99	111	123	135	147	159	171	183
GX40	65	53	14	5	34.5	48	7	51	63	75	85	99	111	123	135	147	159	171	183

#### Wiring diagrams



# Certifications and compliance

## Compliance

oomphanoo		
	CSA C22.2 n° 14	
	IEC/EN/BS 60947-1	
	IEC/EN/BS 60947-3	
	IEC/EN/BS 60947-5-1	
	IEC/EN/BS 61058-1	
	UL60947-4-1	
Certificates		
	cULus	
	EAC	
ETIM classification		
		EC001029 -
ETIM 8.0		Selector switch,
		complete

GX20109U