

# ENCLOSED ROTARY CAM SWITCH GX SERIES, MULTI-STEP 0-1-2, 1 POLE 20A IN PLASTIC ENCLOSURE 90X90MM WITH BLACK HANDLE

Product designation			Enclosed rotary
Product type designation			cam switch GX20
General characteristics			<b>3</b> /120
Switching diagram			107 - Multi-step 0-1-2 1 pole
N° of elements			1
Mounting form			P - Plastic enclosure with black handle
Contact characteristics			Black Harraio
Rated insulation voltage Ui			
	IEC/EN	V	690
	UL/CSA	V	600
Rated impulse withstand voltage Uimp		kV	6
Conventional free air thermal current Ith	150/5N		0.0
	IEC/EN UL/CSA	A	20 15
Rated operational voltage	UL/C5A	A V	440
Rated operational impulse voltage		kV	4
Maximum fuse size for short-circuit protection In (gG)		100	'
(30)	10kA	Α	20
	15kA	Α	20
	25kA	Α	20
Rated short time current lcw			
	1s	kA	250
Conductivity			10/5 mA/V
Operational current le IEC/EN			
AC1/AC21A		Α	20
AC15			20
AOTS	110V	Α	10
	220/230V	Α	8
	380/400V	Α	6
	660/690V	Α	1.5
Rated operational power in AC			
Three-phase AC-3	/		
	220/230V	kW	3.7
	380/440V 500/690V	kW kW	5.5 5.5
Single-phase AC-3	300/090 V	KVV	3.3
Olligie pliase AO 3	110V	kW	0.75
	220/230V	kW	1.8
	380/440V	kW	3
Three-phase AC23A			
	220/230V	kW	4
	380/440V	kW	7.5
	500/690V	kW	7.5
Single-phase AC23A	4401	1 147	0.75
	110V	kW	0.75
	220/230V 380/440V	kW kW	2.2 3.5
Rated operational current in DC	300/4407	r v v	ა.ა



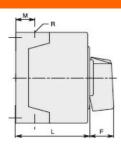
# ENCLOSED ROTARY CAM SWITCH GX SERIES, MULTI-STEP 0-1-2, 1 POLE 20A IN PLASTIC ENCLOSURE 90X90MM WITH BLACK HANDLE

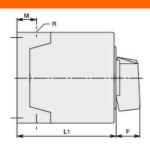
	2004			
	DC21A	4014		
		48V	A	20
		60V	Α	20
		110V	Α	4
		220V	Α	0.6
		440V	Α	0.25
	DC23A (poles in series)			
		24V	Α	20 (1)
		48V	Α	20 (2)
		60V	Α	20 (3)
		110V	Α	10 (3)
		220V	Α	8 (4)
	DC13			
		24V	Α	20
		48V	Α	16
		60V	Α	12
		110V	Α	1
		220V	Α	0.4
		440V	Α	0.15
Power dissipation			W	0.6
Mechanical features			•••	0.0
Terminals screw				M3
Tightening torque for te	arminals may		Nm	0.8
Conductor size	Similas max		1 1111	0.0
Conductor Size	AWC Rigid coble			
	AWG - Rigid cable		A1A/C	20
		min	AWG	20
		Max	AWG	12
	AWG - Flexible cable			
		min	AWG	20
		Max	AWG	12
	Conductor size (IEC) - Flexible cable			
		min	mm²	0.5
		Max	mm²	2.5
	Conductor size (IEC) - Rigid cable			
		min	mm²	0.5
		Max	mm²	2.5
Mechanical life			cycles	1X10 <sup>6</sup>
UL technical data				
Motor power for direct-	on-line control			_
	for three-phase motor			
		120V	HP	1.5
		240V	HP	3
		480V	HP	5
		600V	HP	5
	for single-phase motor			
		120V	HP	0.75
		240V	HP	1.5
Ambient conditions				
Temperature				
	Operating temperature			
	-ps.amg temperature	min	°C	-25
		max	°C	+55
		IIIax	U	100
	Storage temperature			
	Storage temperature	min	°C	-40

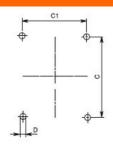
**ENERGY AND AUTOMATION** 

# ENCLOSED ROTARY CAM SWITCH GX SERIES, MULTI-STEP 0-1-2, 1 POLE 20A IN PLASTIC ENCLOSURE 90X90MM WITH BLACK HANDLE



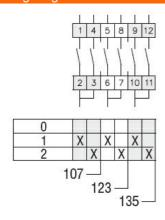






GX16 GX20	90x90	1-2	3-5 3-5	90	90	79	79	4.5	25	19	30	71.3	98.3	4xPG16	IP65
GX16	110x110	1 - 3	4-7				3								1
GX20		1 - 3	4-7	110	110	00.4	00	4.5	20	01	20.5	05.5	1105	40004	IDCE
GX32		1 - 2	3 - 4	110	110	98.4	83	4.5	32	21	39.5	85.5	119.5	4xPG21	IP65
GX40		1 - 2	3 - 4												

### Wiring diagrams



### Certifications and compliance

Compliance

IEC/EN/BS 60947-1

IEC/EN/BS 60947-3

IEC/EN/BS 60947-5-1

IEC/EN/BS 61058-1

Certificates

EAC

ETIM classification

**ETIM 8.0** 

EC001029 -Selector switch, complete