### electric ROTARY CAM SWITCH GX SERIES, ON-OFF SWITCH 4 POLES 20A, FOR FRONT MOUNTING WITH BLACK HANDLE, FRONT PLATE 48X48MM **ENERGY AND AUTOMATION**

Product designation			Rotary cam switches
Product type designation			GX20
General characteristics			
Switching diagram			08 - ON/OFF switch 4 poles
N° of elements			2
Mounting form			U - Front mounting with black handle
Contact characteristics			Sider Harrare
Rated insulation voltage Ui			
	IEC/EN	V	690
	UL/CSA	V	600
Rated impulse withstand voltage Uimp		kV	6
Conventional free air thermal current Ith			
	IEC/EN	Α	20
D	UL/CSA	Α	15
Rated operational voltage		V	440
Rated operational impulse voltage		kV	4
Maximum fuse size for short-circuit protection In (gG)	401.4		00
	10kA 15kA	A A	20 20
	25kA	A	20
Rated short time current lcw	ZJRA		20
Nated Short time current tow	1s	kA	250
Conductivity	10	10.1	10/5 mA/V
Operational current le IEC/EN			10/0 1117 (
AC1/AC21A			
		Α	20
AC15			
	110V	Α	10
	220/230V	Α	8
	380/400V	Α	6
	660/690V	Α	1.5
Rated operational power in AC			
Three-phase AC-3			
	220/230V	kW	3.7
	380/440V	kW	5.5
Cingle phase AC 2	500/690V	kW	5.5
Single-phase AC-3	110V	<b>L///</b>	0.75
	220/230V	kW kW	0.75 1.8
	380/440V	kW	3
Three-phase AC23A	300/4401	IVVV	
Tilloo phaso Nozon	220/230V	kW	4
	380/440V	kW	7.5
	500/690V	kW	7.5
Single-phase AC23A			
<b>5</b> .	110V	kW	0.75
	220/230V	kW	2.2
	380/440V	kW	3.5

**ENERGY AND AUTOMATION** 

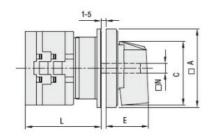
# electric ROTARY CAM SWITCH GX SERIES, ON-OFF SWITCH 4 POLES 20A, FOR FRONT MOUNTING WITH BLACK HANDLE, FRONT PLATE 48X48MM

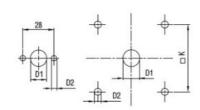
	D0044			
	DC21A	401/	۸	00
		48V	A	20
		60V	A	20
		110V	A	4
		220V 440V	A A	0.6 0.25
	DC224 (polos is serios)	440 V	Α	0.23
	DC23A (poles in series)	24V	۸	20 (1)
			A	20 (1)
		48V	A	20 (2)
		60V	A	20 (3)
		110V	A	10 (3)
	2010	220V	Α	8 (4)
	DC13	0.41/	Δ.	00
		24V	A	20
		48V	Α	16
		60V	Α	12
		110V	Α	1
		220V	Α	0.4
		440V	Α	0.15
Power dissipation			W	0.6
Mechanical features				
Terminals screw				M3
Tightening torque for te	rminals max		Nm	0.8
Conductor size				
	AWG - Rigid cable			
		min	AWG	20
		Max	AWG	12
	AWG - Flexible cable			
		min	AWG	20
		Max	AWG	12
	Conductor size (IEC) - Flexible cable			
	, <i>,</i>	min	mm²	0.5
		Max	mm²	2.5
	Conductor size (IEC) - Rigid cable			
	, ,	min	mm²	0.5
		Max	mm²	2.5
Mechanical life			cycles	1X10 <sup>6</sup>
UL technical data				
Motor power for direct-	and Programme Confe			
	on-line control			
	on-line control for three-phase motor	120V	HP	1.5
		120V 240V	HP HP	1.5 3
		240V	HP	3
		240V 480V	HP HP	3 5
	for three-phase motor	240V	HP	3
		240V 480V 600V	HP HP HP	3 5 5
	for three-phase motor	240V 480V 600V	HP HP HP	3 5 5 0.75
	for three-phase motor	240V 480V 600V	HP HP HP	3 5 5
Ambient conditions	for three-phase motor	240V 480V 600V	HP HP HP	3 5 5 0.75
	for three-phase motor  for single-phase motor	240V 480V 600V	HP HP HP	3 5 5 0.75
Ambient conditions	for three-phase motor	240V 480V 600V 120V 240V	HP HP HP HP	3 5 5 0.75 1.5
Ambient conditions	for three-phase motor  for single-phase motor	240V 480V 600V 120V 240V	HP HP HP HP	3 5 5 0.75 1.5
Ambient conditions	for three-phase motor  for single-phase motor  Operating temperature	240V 480V 600V 120V 240V	HP HP HP HP	3 5 5 0.75 1.5
Ambient conditions	for three-phase motor  for single-phase motor	240V 480V 600V 120V 240V	HP HP HP HP	3 5 5 0.75 1.5

electric ROTARY CAM SWITCH GX SERIES, ON-OFF SWITCH 4 POLES 20A, FOR FRONT MOUNTING
WITH BLACK HANDLE, FRONT PLATE 48X48MM

**ENERGY AND AUTOMATION** 

	max °C +70
Resistance & Protection	
Frontal IP degree	IP65
Terminals IP degree	IP20
Dimoneione	

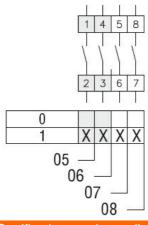




Drillings for 4 screws fixing (4V version).

Corios	Dimensions						L Number of elements												
Series	□A	C	ØD1	ØD2	Е	□K	□N	1	2	3	4	5	6	7	8	9	10	11	12
GX16	48	39.5	12	5	26.5	36	6	43	51.5	60	68.5	77	85.5	94	102.5	111	119.5	128	136.5
GX20	48	39.5	12	5	26.5	36	6	43	51.5	60	68.5	77	85.5	94	102.5	111	119.5	128	136.5
GX32	65	53	14	5	34.5	48	7	51	63	75	85	99	111	123	135	147	159	171	183
GX40	65	53	14	5	34.5	48	7	51	63	75	85	99	111	123	135	147	159	171	183

## Wiring diagrams



## Certifications and compliance

## Compliance

CSA C22.2 n° 14

IEC/EN/BS 60947-1

IEC/EN/BS 60947-3

IEC/EN/BS 60947-5-1

IEC/EN/BS 61058-1 UL60947-4-1

Certificates

cULus

EAC

## ETIM classification

ETIM 8.0

EC001029 -Selector switch, complete