

electric ROTARY CAM SWITCH GX SERIES, ON-OFF SWITCH 3 POLES 20A, FOR FRONT MOUNTING WITHOUT FRONT PLATE WITH KEY OPERATION FOR HOLE Ø22MM FIXING **ENERGY AND AUTOMATION**

Product designation			Rotary cam switches
Product type designation General characteristics			GX20
			07 - ON/OFF
Switching diagram			switch 3 poles
N° of elements			2
Mounting form			U12 - Front mounting without front plate with key operation for hole diam. 22mm fixing
Contact characteristics			, and the second
Rated insulation voltage Ui			
	IEC/EN	V	690
	UL/CSA	V	600
Rated impulse withstand voltage Uimp		kV	6
Conventional free air thermal current Ith	IEC/EN	Α	20
	UL/CSA	A	15
Rated operational voltage	OLIOOA	V	440
Rated operational impulse voltage		kV	4
Maximum fuse size for short-circuit protection In (gG)			
	10kA	Α	20
	15kA	Α	20
	25kA	Α	20
Rated short time current lcw	4.0	LΛ	250
Conductivity	1s	kA	250 10/5 mA/V
Operational current le IEC/EN			10/3 1117/ 1
AC1/AC21A			
		Α	20
AC15			
	110V	Α	10
	220/230V	Α	8
	380/400V	A	6
Rated operational power in AC	660/690V	Α	1.5
Three-phase AC-3			
	220/230V	kW	3.7
	380/440V	kW	5.5
	500/690V	kW	5.5
Single-phase AC-3			
	110V	kW	0.75
	220/230V	kW	1.8
Three-phase AC23A	380/440V	kW	3
Τιίου μιασο ποζοπ	220/230V	kW	4
	380/440V	kW	7.5
	500/690V	kW	7.5
Single-phase AC23A			
	110V	kW	0.75
	220/230V	kW	2.2



ENERGY AND AUTOMATION

electric ROTARY CAM SWITCH GX SERIES, ON-OFF SWITCH 3 POLES 20A, FOR FRONT MOUNTING WITHOUT FRONT PLATE WITH KEY OPERATION FOR HOLE Ø22MM FIXING

		380/440V	kW	3.5
Rated operational cur				
	DC21A	401/	۸	00
		48V	A	20
		60V 110V	A A	20 4
		220V	A	0.6
		440V	A	0.25
	DC23A (poles in series)	440 V		0.23
	DOZOA (poles in series)	24V	Α	20 (1)
		48V	A	20 (2)
		60V	A	20 (3)
		110V	A	10 (3)
		220V	Α	8 (4)
	DC13			3 (1)
	2010	24V	Α	20
		48V	Α	16
		60V	Α	12
		110V	Α	1
		220V	Α	0.4
		440V	Α	0.15
Power dissipation			W	0.6
Mechanical features				
Terminals screw				M3
Fightening torque for	terminals max		Nm	0.8
Conductor size				
	AWG - Rigid cable			
	•	min	AWG	20
		Max	AWG	12
	AWG - Flexible cable			
		min	AWG	20
		Max	AWG	12
	Conductor size (IEC) - Flexible cable			
		min	mm²	0.5
		Max	mm²	2.5
	Conductor size (IEC) - Rigid cable			
		min	mm²	0.5
		Max	mm²	2.5
		·	cycles	1X10 ⁶
			,	
JL technical data			,	
JL technical data	t-on-line control			
JL technical data	t-on-line control for three-phase motor			
JL technical data		120V	HP	1.5
JL technical data		240V	HP HP	3
JL technical data		240V 480V	HP HP HP	3 5
JL technical data	for three-phase motor	240V	HP HP	3
JL technical data		240V 480V 600V	HP HP HP	3 5 5
Mechanical life JL technical data Motor power for direc	for three-phase motor	240V 480V 600V	HP HP HP HP	3 5 5 0.75
JL technical data Motor power for direc	for three-phase motor	240V 480V 600V	HP HP HP	3 5 5
JL technical data Motor power for direc	for three-phase motor	240V 480V 600V	HP HP HP HP	3 5 5 0.75
JL technical data	for three-phase motor	240V 480V 600V	HP HP HP HP	3 5 5 0.75
JL technical data Motor power for direct Ambient conditions	for three-phase motor	240V 480V 600V	HP HP HP HP	3 5 5 0.75
JL technical data Motor power for direct Ambient conditions	for three-phase motor for single-phase motor	240V 480V 600V	HP HP HP HP	3 5 5 0.75



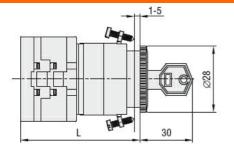
ROTARY CAM SWITCH GX SERIES, ON-OFF SWITCH 3 POLES 20A, FOR FRONT MOUNTING WITHOUT FRONT PLATE WITH KEY OPERATION FOR HOLE Ø22MM FIXING

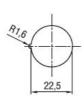
ENERGY AND AUTOMATION

Resistance & Protection
Frontal IP degree
Terminals IP degree

Storage temperature				
	min	°C	-40	
	max	°C	+70	
on				
			IP65	
			IP20	

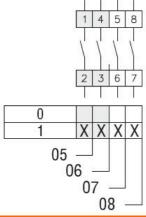
Dimensions





Series	L			
	1	2	3	8
GX16	54	62.5	71	113.4
GX20	54	62.5	71	113.4

Wiring diagrams



Certifications and compliance

Compliance

CSA C22.2 n° 14

IEC/EN/BS 60947-1

IEC/EN/BS 60947-3

IEC/EN/BS 60947-5-1

IEC/EN/BS 61058-1

UL60947-4-1

Certificates

cULus EAC

ETIM classification

ETIM 8.0

EC001029 -Selector switch, complete