ROTARY CAM SWITCH GX SERIES, AMMETER SWITCH 16A, FOR FRONT MOUNTING WITH BLACK HANDLE, FRONT PLATE 48X48MM

Product designation			Rotary cam switches
Product type designation			GX16
General characteristics			
Switching diagram			98 - Ammeter switch
N° of elements			3
Mounting form			U - Front mounting with
Contact characteristics			black handle
Rated insulation voltage Ui			
rated institution voltage of	IEC/EN	V	690
	UL/CSA	V	600
Rated impulse withstand voltage Uimp		kV	6
Conventional free air thermal current Ith			
	IEC/EN	Α	16
	UL/CSA	Α	12
Rated operational voltage		V	440
Rated operational impulse voltage		kV	4
Maximum fuse size for short-circuit protection In (gG)			
	10kA	Α	16
	15kA	Α	16
	25kA	Α	16
Rated short time current Icw			
	1s	kA	250
Conductivity			10/5 mA/V
Operational current le IEC/EN			
AC1/AC21A			4.0
1045		Α	16
AC15	110\/	۸	10
	110V 220/230V	A A	10 8
	380/400V	A	o 4
	660/690V	A	1.5
Rated operational power in AC	330/030 V	- / \	1.0
Three-phase AC-3			
	220/230V	kW	3.5
	380/440V	kW	4.5
	500/690V	kW	5.5
Single-phase AC-3			
	110V	kW	0.55
	220/230V	kW	1.5
	380/440V	kW	2.2
Three-phase AC23A			
	220/230V	kW	3.7
	380/440V	kW	6.5
<u> </u>	500/690V	kW	7.5
Single-phase AC23A	44014	1 3 8 7	0.75
	110V	kW	0.75
	220/230V	kW	1.8
Rated operational current in DC	380/440V	kW	3

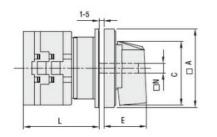
ROTARY CAM SWITCH GX SERIES, AMMETER SWITCH 16A, FOR FRONT MOUNTING WITH BLACK HANDLE, FRONT PLATE 48X48MM

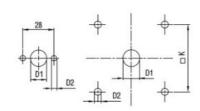
	B00/4			
	DC21A	4014		
		48V	A	16
		60V	Α	16
		110V	Α	4
		220V	Α	0.6
		440V	Α	0.25
	DC23A (poles in series)			
		24V	Α	16 (1)
		48V	Α	16 (2)
		60V	Α	16 (3)
		110V	Α	10 (3)
		220V	Α	7 (4)
	DC13			
		24V	Α	16
		48V	Α	14
		60V	Α	10
		110V	Α	1
		220V	Α	0.4
		440V	Α	0.15
Power dissipation			W	0.6
Mechanical features				0.0
Terminals screw				3M
Tightening torque for te	erminals may		Nm	0.5
Conductor size	errilliais max		INIII	0.5
Conductor Size	AWC Bigid cable			
	AWG - Rigid cable		A1A/C	20
		min	AWG	20
		Max	AWG	12
	AWG - Flexible cable			
		min	AWG	20
		Max	AWG	12
	Conductor size (IEC) - Flexible cable			
		min	mm²	0.5
		Max	mm²	2.5
	Conductor size (IEC) - Rigid cable			
		min	mm²	0.5
		Max	mm²	2.5
Mechanical life			cycles	1X10 ⁶
UL technical data				
Motor power for direct-	-on-line control			_
	for three-phase motor			
		120V	HP	1.5
		240V	HP	3
		480V	HP	5
		600V	HP	5
	for single-phase motor			
	<u> </u>			0.75
		120V	HP	
		120V 240V	HP HP	
Ambient conditions		120V 240V	HP HP	1
Ambient conditions Temperature				
Ambient conditions Temperature	Operating temperature			
	Operating temperature	240V	HP	1
	Operating temperature	240V min	HP °C	-25
		240V	HP	1
	Operating temperature Storage temperature	240V min	HP °C	-25

ENERGY AND AUTOMATION

ROTARY CAM SWITCH GX SERIES, AMMETER SWITCH 16A, FOR FRONT MOUNTING WITH BLACK HANDLE, FRONT PLATE 48X48MM

Resistance & Protection
Frontal IP degree
IP65
Terminals IP degree
IP20
Dimensions

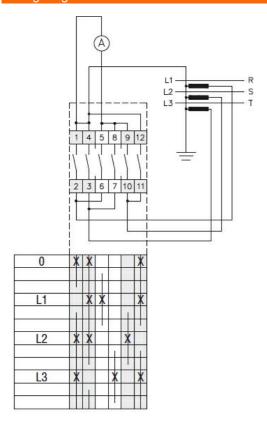




Drillings for 4 screws fixing (4V version).

Series	Dimensions					L Number of elements													
Selles	□A	C	ØD1	ØD2	Е	□K	□N	1	2	3	4	5	6	7	8	9	10	11	12
GX16	48	39.5	12	5	26.5	36	6	43	51.5	60	68.5	77	85.5	94	102.5	111	119.5	128	136.5
GX20	48	39.5	12	5	26.5	36	6	43	51.5	60	68.5	77	85.5	94	102.5	111	119.5	128	136.5
GX32	65	53	14	5	34.5	48	7	51	63	75	85	99	111	123	135	147	159	171	183
GX40	65	53	14	5	34.5	48	7	51	63	75	85	99	111	123	135	147	159	171	183

Wiring diagrams



Certifications and compliance

Compliance

CSA C22.2 n° 14

IEC/EN/BS 60947-1

IEC/EN/BS 60947-3

IEC/EN/BS 60947-5-1

IEC/EN/BS 61058-1

UL60947-4-1



GX1698L

ROTARY CAM SWITCH GX SERIES, AMMETER SWITCH 16A, FOR FRONT MOUNTING WITH BLACK HANDLE, FRONT PLATE 48X48MM

O ("")				
Certificates				
	cULus			

ETIM classification

EAC

ETIM 8.0 EC001105 - Off-load switch