

ROTARY CAM SWITCH GX SERIES, MULTI-STEP 1-2-3-4-5-6, 1 POLE 16A, FOR FRONT MOUNTING WITH BLACK HANDLE, FRONT PLATE 48X48MM

Product designation			Rotary cam switches
Product type designation			GX16
General characteristics			
Switching diagram			85 - Multi-step 1- 2-3-4-6 1 pole
N° of elements			3
Mounting form			U - Front mounting with black handle
Contact characteristics			Sidor Haridio
Rated insulation voltage Ui			
	IEC/EN	V	690
	UL/CSA	V	600
Rated impulse withstand voltage Uimp		kV	6
Conventional free air thermal current Ith	150/5N		4.0
	IEC/EN UL/CSA	A	16 12
Rated operational voltage	UL/CSA	A V	440
Rated operational impulse voltage		kV	4
Maximum fuse size for short-circuit protection In (gG)		100	'
(90)	10kA	Α	16
	15kA	Α	16
	25kA	Α	16
Rated short time current Icw			
	1s	kA	250
Conductivity			10/5 mA/V
Operational current le IEC/EN			
AC1/AC21A		Α	16
AC15			10
AOTO	110V	Α	10
	220/230V	Α	8
	380/400V	Α	4
	660/690V	Α	1.5
Rated operational power in AC			
Three-phase AC-3	/		
	220/230V	kW	3.5
	380/440V 500/690V	kW kW	4.5 5.5
Single-phase AC-3	300/090 V	KVV	3.3
Olligie phase AO 5	110V	kW	0.55
	220/230V	kW	1.5
	380/440V	kW	2.2
Three-phase AC23A			
	220/230V	kW	3.7
	380/440V	kW	6.5
	500/690V	kW	7.5
Single-phase AC23A	4401	1 147	0.75
	110V	kW	0.75
	220/230V 380/440V	kW kW	1.8
Rated operational current in DC	30U/44UV	r v v	3



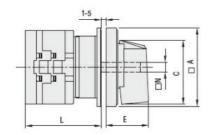
ROTARY CAM SWITCH GX SERIES, MULTI-STEP 1-2-3-4-5-6, 1 POLE 16A, FOR FRONT MOUNTING WITH BLACK HANDLE, FRONT PLATE 48X48MM

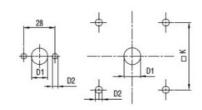
	D0044			
	DC21A	40)/	۸	4.0
		48V	A	16
		60V	A	16
		110V	A	4
		220V	A	0.6
		440V	Α	0.25
	DC23A (poles in series)			
		24V	Α	16 (1)
		48V	Α	16 (2)
		60V	Α	16 (3)
		110V	Α	10 (3)
	-	220V	Α	7 (4)
	DC13			
		24V	Α	16
		48V	Α	14
		60V	Α	10
		110V	Α	1
		220V	Α	0.4
		440V	Α	0.15
Power dissipation			W	0.6
Mechanical features				
Terminals screw				3M
Tightening torque for te	erminals max		Nm	0.5
Conductor size				
	AWG - Rigid cable			
	•	min	AWG	20
		Max	AWG	12
	AWG - Flexible cable			_
		min	AWG	20
		Max	AWG	12
	Conductor size (IEC) - Flexible cable			
		min	mm²	0.5
		Max	mm²	2.5
	Conductor size (IEC) - Rigid cable	Wicox		
	Conductor Size (IEO) Trigid cable	min	mm²	0.5
		Max	mm²	2.5
Mechanical life		IVICA	cycles	1X10 ⁶
UL technical data			Cycles	17/10
Motor power for direct-	on-line control			
stor porror for unout	for three-phase motor			
	ioi ando phado motor	120V	HP	1.5
		240V	HP	3
		480V	HP	5
		600V	HP	5
	for single phase mater	000 V	ПР	<u> </u>
	for single-phase motor	120V	HP	0.75
Ambient conditions		240V	HP	1
Ambient conditions				
Temperature	Operating temperature			
	Operating temperature		۰.	25
		min	°C	-25
	0	max	°C	+55
	Storage temperature		0.0	40
		min	°C	-40



ROTARY CAM SWITCH GX SERIES, MULTI-STEP 1-2-3-4-5-6, 1 POLE 16A, FOR FRONT MOUNTING WITH BLACK HANDLE, FRONT PLATE 48X48MM

Resistance & Protection
Frontal IP degree
IP65
Terminals IP degree
IP20
Dimensions

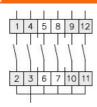




Drillings for 4 screws fixing (4V version).

Series			D	imensio	ns							LI	Number	of eler	ments				
Selles	□A	C	ØD1	ØD2	Е	□K	□N	1	2	3	4	5	6	7	8	9	10	11	12
GX16	48	39.5	12	5	26.5	36	6	43	51.5	60	68.5	77	85.5	94	102.5	111	119.5	128	136.5
GX20	48	39.5	12	5	26.5	36	6	43	51.5	60	68.5	77	85.5	94	102.5	111	119.5	128	136.5
GX32	65	53	14	5	34.5	48	7	51	63	75	85	99	111	123	135	147	159	171	183
GX40	65	53	14	5	34.5	48	7	51	63	75	85	99	111	123	135	147	159	171	183

Wiring diagrams



					X	1
			Χ			2
	Χ					3
				X		4
		Χ				5
X						6

Certifications and compliance

Compliance

CSA C22.2 n° 14

IEC/EN/BS 60947-1

IEC/EN/BS 60947-3

IEC/EN/BS 60947-5-1 IEC/EN/BS 61058-1

UL60947-4-1

Certificates

cULus

EAC

ETIM classification

ETIM 8.0

EC001029 -Selector switch, complete