ENCLOSED ROTARY CAM SWITCH GX SERIES, MULTI-STEP 1-2-3-4-5, 1 POLE 16A IN PLASTIC ENCLOSURE 90X90MM WITH BLACK HANDLE

Product designation			Enclosed rotary cam switch
Product type designation			GX16
General characteristics			
Switching diagram			84 - Multi-step 1- 2-3-4-5 1 pole
N° of elements			3
Mounting form			P - Plastic enclosure with black handle
Contact characteristics			black Harraic
Rated insulation voltage Ui			
	IEC/EN	V	690
	UL/CSA	V	600
Rated impulse withstand voltage Uimp		kV	6
Conventional free air thermal current Ith			
	IEC/EN	Α	16
	UL/CSA	Α	12
Rated operational voltage		V	440
Rated operational impulse voltage		kV	4
Maximum fuse size for short-circuit protection In (gG)		_	
	10kA	A	16
	15kA 25kA	A	16 16
Rated short time current Icw	23KA	Α	10
Nated Short time current icw	1s	kA	250
Conductivity	13	IV-1	10/5 mA/V
Operational current le IEC/EN			10/0 11// 0
AC1/AC21A			
, , , , , , , , , , , , , , , , , , ,		Α	16
AC15			-
	110V	Α	10
	220/230V	Α	8
	380/400V	Α	4
	660/690V	Α	1.5
Rated operational power in AC			
Three-phase AC-3			
	220/230V	kW	3.5
	380/440V	kW	4.5
	500/690V	kW	5.5
Single-phase AC-3	4401	1.1.67	0.55
	110V	kW	0.55
	220/230V	kW	1.5 2.2
Three-phase AC23A	380/440V	kW	۷.۷
Tillee-pilase ACZSA	220/230V	kW	3.7
	380/440V	kW	6.5
	500/440V	kW	7.5
Single-phase AC23A	220,000 V		
5g.s psss	110V	kW	0.75
	220/230V	kW	1.8
	380/440V	kW	3

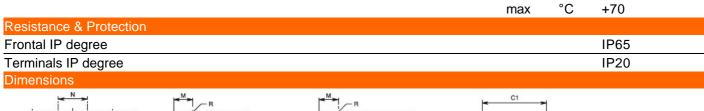


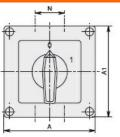
ENCLOSED ROTARY CAM SWITCH GX SERIES, MULTI-STEP 1-2-3-4-5, 1 POLE 16A IN PLASTIC ENCLOSURE 90X90MM WITH BLACK HANDLE

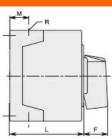
	DC21A			
	DCZTA	48V	Α	16
		60V	A	16
		110V	A	4
		220V	A	0.6
		440V	A	0.25
	DC23A (poles in series)	440 V		0.23
	DOZON (poles in series)	24V	Α	16 (1)
		48V	A	16 (2)
		60V	A	16 (3)
		110V	A	10 (3)
		220V	Α	7 (4)
	DC13			. (.)
		24V	Α	16
		48V	Α	14
		60V	Α	10
		110V	Α	1
		220V	Α	0.4
		440V	Α	0.15
Power dissipation			W	0.6
Mechanical features				
Terminals screw				3M
Tightening torque for te	erminals max		Nm	0.5
Conductor size				
	AWG - Rigid cable			
	3	min	AWG	20
		Max	AWG	12
	AWG - Flexible cable			
				00
		min	AWG	20
		min Max	AWG AWG	12
	Conductor size (IEC) - Flexible cable			
	Conductor size (IEC) - Flexible cable			
	Conductor size (IEC) - Flexible cable	Max	AWG	12
	Conductor size (IEC) - Flexible cable Conductor size (IEC) - Rigid cable	Max min	AWG	0.5
		Max min	AWG	0.5
		Max min Max	AWG mm² mm²	12 0.5 2.5
Mechanical life		Max min Max min	AWG mm² mm² mm²	0.5 2.5 0.5
UL technical data	Conductor size (IEC) - Rigid cable	Max min Max min	AWG mm² mm² mm² mm²	0.5 2.5 0.5 2.5
	Conductor size (IEC) - Rigid cable	Max min Max min	AWG mm² mm² mm² mm²	0.5 2.5 0.5 2.5
UL technical data	Conductor size (IEC) - Rigid cable	Max min Max min Max	AWG mm² mm² mm² cycles	0.5 2.5 0.5 2.5 1X10 ⁶
UL technical data	Conductor size (IEC) - Rigid cable	Max min Max min Max	AWG mm² mm² mm² cycles	12 0.5 2.5 0.5 2.5 1X10 ⁶
UL technical data	Conductor size (IEC) - Rigid cable	Max min Max min Max	AWG mm² mm² mm² cycles HP HP	12 0.5 2.5 0.5 2.5 1X10 ⁶ 1.5 3
UL technical data	Conductor size (IEC) - Rigid cable	Max min Max min Max 120V 240V 480V	AWG mm² mm² mm² cycles HP HP	12 0.5 2.5 0.5 2.5 1X10 ⁶ 1.5 3 5
UL technical data	Conductor size (IEC) - Rigid cable -on-line control for three-phase motor	Max min Max min Max	AWG mm² mm² mm² cycles HP HP	12 0.5 2.5 0.5 2.5 1X10 ⁶ 1.5 3
UL technical data	Conductor size (IEC) - Rigid cable	Max min Max min Max 120V 240V 480V 600V	AWG mm² mm² mm² cycles HP HP HP	12 0.5 2.5 0.5 2.5 1X10 ⁶ 1.5 3 5 5
UL technical data	Conductor size (IEC) - Rigid cable -on-line control for three-phase motor	Max min Max min Max 120V 240V 480V 600V	AWG mm² mm² mm² cycles HP HP HP HP	12 0.5 2.5 0.5 2.5 1X10° 1.5 3 5 5
UL technical data Motor power for direct-	Conductor size (IEC) - Rigid cable -on-line control for three-phase motor	Max min Max min Max 120V 240V 480V 600V	AWG mm² mm² mm² cycles HP HP HP	12 0.5 2.5 0.5 2.5 1X10 ⁶ 1.5 3 5 5
UL technical data Motor power for direct-	Conductor size (IEC) - Rigid cable -on-line control for three-phase motor	Max min Max min Max 120V 240V 480V 600V	AWG mm² mm² mm² cycles HP HP HP HP	12 0.5 2.5 0.5 2.5 1X10° 1.5 3 5 5
UL technical data Motor power for direct-	Conductor size (IEC) - Rigid cable -on-line control for three-phase motor for single-phase motor	Max min Max min Max 120V 240V 480V 600V	AWG mm² mm² mm² cycles HP HP HP HP	12 0.5 2.5 0.5 2.5 1X10° 1.5 3 5 5
UL technical data Motor power for direct-	Conductor size (IEC) - Rigid cable -on-line control for three-phase motor	Max min Max min Max 120V 240V 480V 600V 120V 240V	AWG mm² mm² mm² cycles HP HP HP HP	12 0.5 2.5 0.5 2.5 1X10 ⁶ 1.5 3 5 5
UL technical data Motor power for direct-	Conductor size (IEC) - Rigid cable -on-line control for three-phase motor for single-phase motor	Max min Max min Max 120V 240V 480V 600V 120V 240V	AWG mm² mm² mm² cycles HP HP HP HP HP HP	12 0.5 2.5 0.5 2.5 1X10 ⁶ 1.5 3 5 5 0.75 1
UL technical data Motor power for direct-	Conductor size (IEC) - Rigid cable -on-line control for three-phase motor for single-phase motor Operating temperature	Max min Max min Max 120V 240V 480V 600V 120V 240V	AWG mm² mm² mm² cycles HP HP HP HP	12 0.5 2.5 0.5 2.5 1X10 ⁶ 1.5 3 5 5
UL technical data Motor power for direct-	Conductor size (IEC) - Rigid cable -on-line control for three-phase motor for single-phase motor	Max min Max min Max 120V 240V 480V 600V 120V 240V	AWG mm² mm² mm² cycles HP HP HP HP HP HP	12 0.5 2.5 0.5 2.5 1X10 ⁶ 1.5 3 5 5 0.75 1

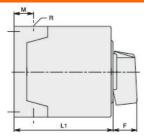


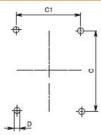
ENCLOSED ROTARY CAM SWITCH GX SERIES, MULTI-STEP 1-2-3-4-5, 1 POLE 16A IN PLASTIC ENCLOSURE 90X90MM WITH BLACK HANDLE





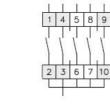






GX16	90x90	1 - 2	3-5	90	90	79	79	4.5	25	19	30	71.3	98.3	4xPG16	IP65
GX20		1 - 2	3-5	90	90	79	79	4.5	25	19	30	71.3	90.3	4XFG10	11-00
GX16	110x110	1 - 3	4 - 7												
GX20 GX32		1 - 3	4-7	110	110	98.4	83	4.5	32	21	39.5	85.5	119.5	4xPG21	IP65
GX32		1 - 2	3-4	110	110	90.4	03	4.5	32	21	39.5	65.5	119.5	4XPGZ1	1100
GX40		1-2	3-4												

Wiring diagrams



1	X				
2			Χ		
3					χ
4		Χ			
5				Χ	

Certifications and compliance

Compliance

IEC/EN/BS 60947-1

IEC/EN/BS 60947-3

IEC/EN/BS 60947-5-1

IEC/EN/BS 61058-1

Certificates

EAC

ETIM classification

ETIM 8.0

EC001029 -Selector switch, complete