

ENCLOSED ROTARY CAM SWITCH GX SERIES, CHANGEOVER SWITCH WITHOUT 0, 3 POLES 16A IN PLASTIC ENCLOSURE 90X90MM WITH BLACK HANDLE

Product designation	an an			Enclosed rotary cam switch
Product type designation General characteristics				GX16
Switching diagram				56 - Changeover switch without 0 3 poles
N° of elements				3
Mounting form				P - Plastic enclosure with black handle
Contact characteristics				
Rated insulation voltage	e Ui			
		IEC/EN UL/CSA	V V	690 600
Rated impulse withstan	nd voltage Llimp	OLICOA	kV	6
Conventional free air th			ΚV	
Conventional free all th	omar ourient in	IEC/EN	Α	16
		UL/CSA	Α	12
Rated operational volta	ae	02/00/1	V	440
Rated operational impu	-		kV	4
	short-circuit protection In (gG)			
	1	10kA	Α	16
		15kA	Α	16
		25kA	Α	16
Rated short time currer	nt Icw			
		1s	kA	250
Conductivity				10/5 mA/V
Operational current le l	EC/EN			
	AC1/AC21A			
			Α	16
	AC15			
		110V	Α	10
		220/230V	Α	8
		380/400V	A	4
Data dan anational norm	an in AO	660/690V	Α	1.5
Rated operational power				
	Three-phase AC-3	220/230V	kW	3.5
		380/440V	kW	4.5
		500/690V	kW	5.5
	Single-phase AC-3	000/0001	1000	0.0
	Single phase / to c	110V	kW	0.55
		220/230V	kW	1.5
		380/440V	kW	2.2
	Three-phase AC23A			_
	•	220/230V	kW	3.7
		380/440V	kW	6.5
		500/690V	kW	7.5
	Single-phase AC23A			
		110V	kW	0.75
		220/230V	kW	1.8
		380/440V	kW	3
Rated operational curre	ent in DC			



ENCLOSED ROTARY CAM SWITCH GX SERIES, CHANGEOVER SWITCH WITHOUT 0, 3 POLES 16A IN PLASTIC ENCLOSURE 90X90MM WITH BLACK HANDLE

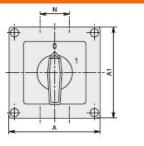
	DC21A			
		48V	Α	16
		60V	Α	16
		110V	Α	4
		220V	Α	0.6
		440V	Α	0.25
	DC23A (poles in series)			
	2 0 2 0 1 1 (p 5 1 0 5 1 1 0 5 1 1 0 5 1	24V	Α	16 (1)
		48V	Α	16 (2)
		60V	A	16 (3)
		110V	A	10 (3)
		220V	A	7 (4)
	DC13	220 V		1 (4)
	DC13	24V	Α	16
		48V	A	14
		60V	A	10
		110V	Α	1
		220V	Α	0.4
		440V	A	0.15
Power dissipation			W	0.6
Mechanical features				
Terminals screw				3M
Tightening torque for te	rminals max		Nm	0.5
Conductor size				
	AWG - Rigid cable			
		min	AWG	20
		Max	AWG	12
	AWG - Flexible cable			-
		min	AWG	20
		Max	AWG	12
	Conductor size (IEC) - Flexible cable			
	(),	min	mm²	0.5
		Max	mm²	2.5
	Conductor size (IEC) - Rigid cable			
	Trigid Sabio	min	mm²	0.5
		Max	mm²	2.5
Mechanical life		IVICA	cycles	1X10 ⁶
UL technical data			Cycles	17/10
Motor power for direct-	on-line control			
Motor power for direct-				
	for three-phase motor	1201/	ЫD	1 5
		120V	HP	1.5
		240V	HP	3
		480V	HP	5
		600V	HP	5
	for single-phase motor			
		120V	HP	0.75
		240V	HP	1
Ambient conditions				
Temperature				
	Operating temperature			
		min	°C	-25
		max	°C	+55
	Storage temperature			
		min	°C	-40

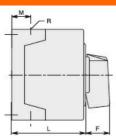


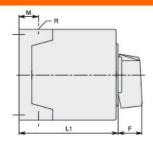
ENCLOSED ROTARY CAM SWITCH GX SERIES, CHANGEOVER SWITCH WITHOUT 0, 3
POLES 16A IN PLASTIC ENCLOSURE 90X90MM WITH BLACK HANDLE

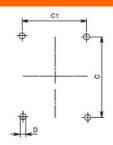


Dimensions



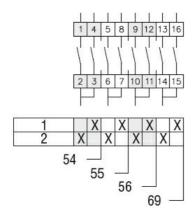






GX16 GX20	90x90	1 - 2 1 - 2	3-5 3-5	90	90	79	79	4.5	25	19	30	71.3	98.3	4xPG16	IP65
GX16	110x110	1 - 3	4-7				1								
GX20		1 - 3	4-7	110	110	00.4	02	4.5	32	01	20.5	0E E	119.5	4xPG21	IP65
GX32		1 - 2	3-4	110	110	98.4	83	4.5	32	21	39.5	85.5	119.5	4XPGZ1	1100
GX40		1 - 2	3-4												

Wiring diagrams



Certifications and compliance

Compliance

IEC/EN/BS 60947-1

IEC/EN/BS 60947-3

IEC/EN/BS 60947-5-1

IEC/EN/BS 61058-1

Certificates

EAC

ETIM classification

ETIM 8.0

EC001029 -Selector switch, complete