

ENCLOSED ROTARY CAM SWITCH GX SERIES, CHANGEOVER SWITCH WITHOUT 0, 2 POLES 16A IN PLASTIC ENCLOSURE 90X90MM WITH BLACK HANDLE

Product designation				Enclosed rotary cam switch
Product type designation General characteristics				GX16
Switching diagram				55 - Changeover switch without 0 2 poles
N° of elements				2
Mounting form				P - Plastic enclosure with black handle
Contact characteristics				
Rated insulation voltage I	Ji			
		IEC/EN	V	690
		UL/CSA	V	600
Rated impulse withstand	•		kV	6
Conventional free air ther	mal current Ith			
		IEC/EN	Α	16
		UL/CSA	Α	12
Rated operational voltage			V	440
Rated operational impuls			kV	4
Maximum fuse size for sh	nort-circuit protection In (gG)			
		10kA	Α	16
		15kA	Α	16
		25kA	Α	16
Rated short time current	Icw			
		1s	kA	250
Conductivity	- (= · ·			10/5 mA/V
Operational current le IE				
F	AC1/AC21A		^	4.0
-	1045		Α	16
F	AC15	110\/	۸	10
		110V 220/230V	A	10
		380/400V	A	8 4
		660/690V	A A	1.5
Rated operational power	in AC	000/090 V		1.5
	Γhree-phase AC-3			
	The phase No o	220/230V	kW	3.5
		380/440V	kW	4.5
		500/690V	kW	5.5
3	Single-phase AC-3	. ,	<u> </u>	
	<u>.</u>	110V	kW	0.55
		220/230V	kW	1.5
		380/440V	kW	2.2
7	Three-phase AC23A			
		220/230V	kW	3.7
		380/440V	kW	6.5
		500/690V	kW	7.5
3	Single-phase AC23A		· 	
		110V	kW	0.75
		220/230V	kW	1.8
		380/440V	kW	3
Rated operational curren	t in DC			



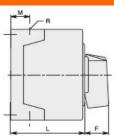
ENCLOSED ROTARY CAM SWITCH GX SERIES, CHANGEOVER SWITCH WITHOUT 0, 2 POLES 16A IN PLASTIC ENCLOSURE 90X90MM WITH BLACK HANDLE

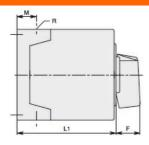
	DC21A			
	DCZTA	48V	Α	16
		60V	A	16
		110V	A	4
		220V	A	0.6
		440V	A	0.25
	DC23A (poles in series)	440 V		0.23
	DOZON (poles in series)	24V	Α	16 (1)
		48V	A	16 (2)
		60V	A	16 (3)
		110V	A	10 (3)
		220V	Α	7 (4)
	DC13			. (.)
		24V	Α	16
		48V	Α	14
		60V	Α	10
		110V	Α	1
		220V	Α	0.4
		440V	Α	0.15
Power dissipation			W	0.6
Mechanical features				
Terminals screw				3M
Tightening torque for te	erminals max		Nm	0.5
Conductor size				
	AWG - Rigid cable			
	3	min	AWG	20
		Max	AWG	12
	AWG - Flexible cable			
				00
		min	AWG	20
		min Max	AWG AWG	12
	Conductor size (IEC) - Flexible cable			
	Conductor size (IEC) - Flexible cable			
	Conductor size (IEC) - Flexible cable	Max	AWG	12
	Conductor size (IEC) - Flexible cable Conductor size (IEC) - Rigid cable	Max min	AWG	0.5
		Max min	AWG	0.5
		Max min Max	AWG mm² mm²	12 0.5 2.5
Mechanical life		Max min Max min	AWG mm² mm² mm²	0.5 2.5 0.5
UL technical data	Conductor size (IEC) - Rigid cable	Max min Max min	AWG mm² mm² mm² mm²	0.5 2.5 0.5 2.5
	Conductor size (IEC) - Rigid cable	Max min Max min	AWG mm² mm² mm² mm²	0.5 2.5 0.5 2.5
UL technical data	Conductor size (IEC) - Rigid cable	Max min Max min Max	AWG mm² mm² mm² cycles	0.5 2.5 0.5 2.5 1X10 ⁶
UL technical data	Conductor size (IEC) - Rigid cable	Max min Max min Max	AWG mm² mm² mm² cycles	12 0.5 2.5 0.5 2.5 1X10 ⁶
UL technical data	Conductor size (IEC) - Rigid cable	Max min Max min Max	AWG mm² mm² mm² cycles HP HP	12 0.5 2.5 0.5 2.5 1X10 ⁶ 1.5 3
UL technical data	Conductor size (IEC) - Rigid cable	Max min Max min Max 120V 240V 480V	AWG mm² mm² mm² cycles HP HP	12 0.5 2.5 0.5 2.5 1X10 ⁶ 1.5 3 5
UL technical data	Conductor size (IEC) - Rigid cable -on-line control for three-phase motor	Max min Max min Max	AWG mm² mm² mm² cycles HP HP	12 0.5 2.5 0.5 2.5 1X10 ⁶ 1.5 3
UL technical data	Conductor size (IEC) - Rigid cable	Max min Max min Max 120V 240V 480V 600V	AWG mm² mm² mm² cycles HP HP HP	12 0.5 2.5 0.5 2.5 1X10 ⁶ 1.5 3 5 5
UL technical data	Conductor size (IEC) - Rigid cable -on-line control for three-phase motor	Max min Max min Max 120V 240V 480V 600V	AWG mm² mm² mm² cycles HP HP HP HP	12 0.5 2.5 0.5 2.5 1X10° 1.5 3 5 5
UL technical data Motor power for direct-	Conductor size (IEC) - Rigid cable -on-line control for three-phase motor	Max min Max min Max 120V 240V 480V 600V	AWG mm² mm² mm² cycles HP HP HP	12 0.5 2.5 0.5 2.5 1X10 ⁶ 1.5 3 5 5
UL technical data Motor power for direct-	Conductor size (IEC) - Rigid cable -on-line control for three-phase motor	Max min Max min Max 120V 240V 480V 600V	AWG mm² mm² mm² cycles HP HP HP HP	12 0.5 2.5 0.5 2.5 1X10° 1.5 3 5 5
UL technical data Motor power for direct-	Conductor size (IEC) - Rigid cable -on-line control for three-phase motor for single-phase motor	Max min Max min Max 120V 240V 480V 600V	AWG mm² mm² mm² cycles HP HP HP HP	12 0.5 2.5 0.5 2.5 1X10° 1.5 3 5 5
UL technical data Motor power for direct-	Conductor size (IEC) - Rigid cable -on-line control for three-phase motor	Max min Max min Max 120V 240V 480V 600V 120V 240V	AWG mm² mm² mm² cycles HP HP HP HP	12 0.5 2.5 0.5 2.5 1X10 ⁶ 1.5 3 5 5
UL technical data Motor power for direct-	Conductor size (IEC) - Rigid cable -on-line control for three-phase motor for single-phase motor	Max min Max min Max 120V 240V 480V 600V 120V 240V	AWG mm² mm² mm² cycles HP HP HP HP HP HP	12 0.5 2.5 0.5 2.5 1X10 ⁶ 1.5 3 5 5 0.75 1
UL technical data Motor power for direct-	Conductor size (IEC) - Rigid cable -on-line control for three-phase motor for single-phase motor Operating temperature	Max min Max min Max 120V 240V 480V 600V 120V 240V	AWG mm² mm² mm² cycles HP HP HP HP	12 0.5 2.5 0.5 2.5 1X10 ⁶ 1.5 3 5 5
UL technical data Motor power for direct-	Conductor size (IEC) - Rigid cable -on-line control for three-phase motor for single-phase motor	Max min Max min Max 120V 240V 480V 600V 120V 240V	AWG mm² mm² mm² cycles HP HP HP HP HP HP	12 0.5 2.5 0.5 2.5 1X10 ⁶ 1.5 3 5 5 0.75 1

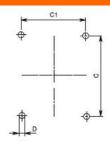


ENCLOSED ROTARY CAM SWITCH GX SERIES, CHANGEOVER SWITCH WITHOUT 0, 2 POLES 16A IN PLASTIC ENCLOSURE 90X90MM WITH BLACK HANDLE



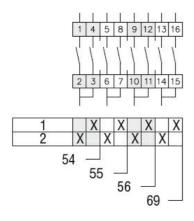






GX16 GX20	90x90	1-2	3-5 3-5	90	90	79	79	4.5	25	19	30	71.3	98.3	4xPG16	IP65
GX16	110x110	1 - 3	4-7			The state of the s									* ***
GX20		1 - 3	4-7	110	110	98.4	83	4.5	32	21	20.5	0E E	119.5	4xPG21	IDGE
GX32		1 - 2	3-4	110	110	90.4	03	4.5	32	21	39.5	85.5	119.5	4XPGZ1	IP65
GX40		1 - 2	3-4												

Wiring diagrams



Certifications and compliance

Compliance

IEC/EN/BS 60947-1

IEC/EN/BS 60947-3

IEC/EN/BS 60947-5-1

IEC/EN/BS 61058-1

Certificates

EAC

ETIM classification

ETIM 8.0

EC001029 -Selector switch, complete