

ENCLOSED ROTARY CAM SWITCH GX SERIES, MULTI-STEP 0-1-2-3, 3 POLES 16A IN PLASTIC ENCLOSURE 90X90MM WITH BLACK HANDLE

Product designation				Enclosed rotary
-				cam switch
Product type designat General characteristic				GX16
Switching diagram	0			136 - Multi-step 0-1-2-3 3 poles
N° of elements				5
Mounting form				P - Plastic enclosure with black handle
Contact characteristics	S			
Rated insulation voltage	ge Ui			
		IEC/EN UL/CSA	V V	690 600
Rated impulse withsta	nd voltage Llimp	UL/CSA	kV	6
Conventional free air t	• •		IX V	
Conventional free all t	normal carrent far	IEC/EN	Α	16
		UL/CSA	A	12
Rated operational volt	age	0200.1	V	440
Rated operational imp			kV	4
	r short-circuit protection In (gG)			
	, (6)	10kA	Α	16
		15kA	Α	16
		25kA	Α	16
Rated short time curre	ent Icw			
		1s	kA	250
Conductivity				10/5 mA/V
Operational current le				
	AC1/AC21A			
			Α	16
	AC15	440)4		
		110V	A	10
		220/230V	A	8
		380/400V	A	4
Rated operational pow	vor in AC	660/690V	A	1.5
Rated operational pov	Three-phase AC-3			
	Tillee pilase Ae-o	220/230V	kW	3.5
		380/440V	kW	4.5
		500/690V	kW	5.5
	Single-phase AC-3			
	3 1 3 3 3	110V	kW	0.55
		220/230V	kW	1.5
		380/440V	kW	2.2
	Three-phase AC23A			
		220/230V	kW	3.7
		380/440V	kW	6.5
		500/690V	kW	7.5
	Single-phase AC23A			
		110V	kW	0.75
		220/230V	kW	1.8
		380/440V	kW	3
Rated operational curr	rent in DC			



ENCLOSED ROTARY CAM SWITCH GX SERIES, MULTI-STEP 0-1-2-3, 3 POLES 16A IN PLASTIC ENCLOSURE 90X90MM WITH BLACK HANDLE

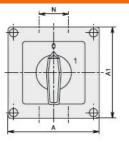
	DC21A			
	DCZTA	48V	Α	16
		60V	A	16
		110V	A	4
		220V	A	0.6
		440V	A	0.25
	DC23A (poles in series)	440 V		0.23
	DOZON (poles in series)	24V	Α	16 (1)
		48V	A	16 (2)
		60V	A	16 (3)
		110V	A	10 (3)
		220V	Α	7 (4)
	DC13			. (.)
		24V	Α	16
		48V	Α	14
		60V	Α	10
		110V	Α	1
		220V	Α	0.4
		440V	Α	0.15
Power dissipation			W	0.6
Mechanical features				
Terminals screw				3M
Tightening torque for te	erminals max		Nm	0.5
Conductor size				
	AWG - Rigid cable			
	3	min	AWG	20
		Max	AWG	12
	AWG - Flexible cable			
				00
		min	AWG	20
		min Max	AWG AWG	12
	Conductor size (IEC) - Flexible cable			
	Conductor size (IEC) - Flexible cable			
	Conductor size (IEC) - Flexible cable	Max	AWG	12
	Conductor size (IEC) - Flexible cable Conductor size (IEC) - Rigid cable	Max min	AWG	0.5
		Max min	AWG	0.5
		Max min Max	AWG mm² mm²	12 0.5 2.5
Mechanical life		Max min Max min	AWG mm² mm² mm²	0.5 2.5 0.5
UL technical data	Conductor size (IEC) - Rigid cable	Max min Max min	AWG mm² mm² mm² mm²	0.5 2.5 0.5 2.5
	Conductor size (IEC) - Rigid cable	Max min Max min	AWG mm² mm² mm² mm²	0.5 2.5 0.5 2.5
UL technical data	Conductor size (IEC) - Rigid cable	Max min Max min Max	AWG mm² mm² mm² cycles	0.5 2.5 0.5 2.5 1X10 ⁶
UL technical data	Conductor size (IEC) - Rigid cable	Max min Max min Max	AWG mm² mm² mm² cycles	12 0.5 2.5 0.5 2.5 1X10 ⁶
UL technical data	Conductor size (IEC) - Rigid cable	Max min Max min Max	AWG mm² mm² mm² cycles HP HP	12 0.5 2.5 0.5 2.5 1X10 ⁶ 1.5 3
UL technical data	Conductor size (IEC) - Rigid cable	Max min Max min Max 120V 240V 480V	AWG mm² mm² mm² cycles HP HP	12 0.5 2.5 0.5 2.5 1X10 ⁶ 1.5 3 5
UL technical data	Conductor size (IEC) - Rigid cable -on-line control for three-phase motor	Max min Max min Max	AWG mm² mm² mm² cycles HP HP	12 0.5 2.5 0.5 2.5 1X10 ⁶ 1.5 3
UL technical data	Conductor size (IEC) - Rigid cable	Max min Max min Max 120V 240V 480V 600V	AWG mm² mm² mm² cycles HP HP HP	12 0.5 2.5 0.5 2.5 1X10 ⁶ 1.5 3 5 5
UL technical data	Conductor size (IEC) - Rigid cable -on-line control for three-phase motor	Max min Max min Max 120V 240V 480V 600V	AWG mm² mm² mm² cycles HP HP HP HP	12 0.5 2.5 0.5 2.5 1X10° 1.5 3 5 5
UL technical data Motor power for direct-	Conductor size (IEC) - Rigid cable -on-line control for three-phase motor	Max min Max min Max 120V 240V 480V 600V	AWG mm² mm² mm² cycles HP HP HP	12 0.5 2.5 0.5 2.5 1X10 ⁶ 1.5 3 5 5
UL technical data Motor power for direct-	Conductor size (IEC) - Rigid cable -on-line control for three-phase motor	Max min Max min Max 120V 240V 480V 600V	AWG mm² mm² mm² cycles HP HP HP HP	12 0.5 2.5 0.5 2.5 1X10° 1.5 3 5 5
UL technical data Motor power for direct-	Conductor size (IEC) - Rigid cable -on-line control for three-phase motor for single-phase motor	Max min Max min Max 120V 240V 480V 600V	AWG mm² mm² mm² cycles HP HP HP HP	12 0.5 2.5 0.5 2.5 1X10° 1.5 3 5 5
UL technical data Motor power for direct-	Conductor size (IEC) - Rigid cable -on-line control for three-phase motor	Max min Max min Max 120V 240V 480V 600V 120V 240V	AWG mm² mm² mm² cycles HP HP HP HP	12 0.5 2.5 0.5 2.5 1X10 ⁶ 1.5 3 5 5
UL technical data Motor power for direct-	Conductor size (IEC) - Rigid cable -on-line control for three-phase motor for single-phase motor	Max min Max min Max 120V 240V 480V 600V 120V 240V	AWG mm² mm² mm² cycles HP HP HP HP HP HP	12 0.5 2.5 0.5 2.5 1X10 ⁶ 1.5 3 5 5 0.75 1
UL technical data Motor power for direct-	Conductor size (IEC) - Rigid cable -on-line control for three-phase motor for single-phase motor Operating temperature	Max min Max min Max 120V 240V 480V 600V 120V 240V	AWG mm² mm² mm² cycles HP HP HP HP	12 0.5 2.5 0.5 2.5 1X10 ⁶ 1.5 3 5 5
UL technical data Motor power for direct-	Conductor size (IEC) - Rigid cable -on-line control for three-phase motor for single-phase motor	Max min Max min Max 120V 240V 480V 600V 120V 240V	AWG mm² mm² mm² cycles HP HP HP HP HP HP	12 0.5 2.5 0.5 2.5 1X10 ⁶ 1.5 3 5 5 0.75 1

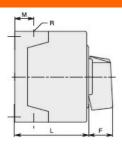


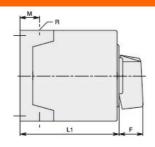
ENCLOSED ROTARY CAM SWITCH GX SERIES, MULTI-STEP 0-1-2-3, 3 POLES 16A IN PLASTIC ENCLOSURE 90X90MM WITH BLACK HANDLE

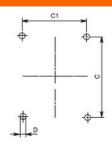


Dimensions



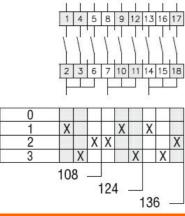






GX16	90x90	1 - 2	3-5	90	90	79	79	4.5	25	19	30	71.3	98.3	4xPG16	IP65
GX20		1 - 2	3-5	90	90	79	79	4.5	25	19	30	71.3	90.3	4XFG10	1100
GX16	110x110	1 - 3	4 - 7												
GX20 GX32		1 - 3	4-7	110	110	98.4	83	4.5	32	21	39.5	85.5	119.5	4xPG21	IP65
GX32		1 - 2	3-4	110	110	90.4	03	4.5	32	21	39.5	65.5	119.5	4XPGZ1	1100
GX40		1-2	3-4												

Wiring diagrams



Certifications and compliance

Compliance

IEC/EN/BS 60947-1 IEC/EN/BS 60947-3

IEC/EN/BS 60947-5-1

IEC/EN/BS 61058-1

Certificates

EAC

ETIM classification

ETIM 8.0

EC001029 -Selector switch, complete