

**ENERGY AND AUTOMATION** 

## electric ENCLOSED ROTARY CAM SWITCH GX SERIES, 3-PHASE MOTOR REVERSING SWITCH 16A IN PLASTIC ENCLOSURE 90X90MM WITH RED/YELLOW HANDLE

Product designation			Enclosed rotary
Product type designation			cam switch GX16
General characteristics			OXIO
Switching diagram			11 - 3-phase motor reversing switch
N° of elements			3
Mounting form			P25 - Plastic enclosure with red/yellow handle
Contact characteristics			·
Rated insulation voltage Ui			
	IEC/EN	V	690
	UL/CSA	V	600
Rated impulse withstand voltage Uimp		kV	6
Conventional free air thermal current Ith			
	IEC/EN	Α	16
	UL/CSA	Α	12
Rated operational voltage		V	440
Rated operational impulse voltage		kV	4
Maximum fuse size for short-circuit protection In (gG)			
	10kA	Α	16
	15kA	Α	16
	25kA	Α	16
Rated short time current lcw			
	1s	kA	250
Conductivity			10/5 mA/V
Operational current le IEC/EN			
AC1/AC21A			4.0
1045		Α	16
AC15	440\/	۸	10
	110V	A	10
	220/230V 380/400V	A	8 4
	60/400V 60/690V	A A	1.5
Rated operational power in AC	00/030 V		1.5
Three-phase AC-3			
	220/230V	kW	3.5
	380/440V	kW	4.5
	500/690V	kW	5.5
Single-phase AC-3			
- 3 - F	110V	kW	0.55
2	220/230V	kW	1.5
	380/440V	kW	2.2
Three-phase AC23A			
·	220/230V	kW	3.7
	880/440V	kW	6.5
	500/690V	kW	7.5
Single-phase AC23A			
	110V	kW	0.75
	220/230V	kW	1.8
	380/440V	kW	3
Rated operational current in DC			

**ENERGY AND AUTOMATION** 

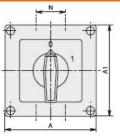
## electric ENCLOSED ROTARY CAM SWITCH GX SERIES, 3-PHASE MOTOR REVERSING SWITCH 16A IN PLASTIC ENCLOSURE 90X90MM WITH RED/YELLOW HANDLE

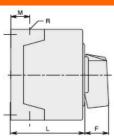
	DC044			
	DC21A	40)/	۸	4.0
		48V	A	16
		60V	A	16
		110V	A	4
		220V	A	0.6
	DC22A (nales in series)	440V	A	0.25
	DC23A (poles in series)	0.41/	٨	40 (4)
		24V	A	16 (1)
		48V	A	16 (2)
		60V	Α	16 (3)
		110V	Α	10 (3)
	B040	220V	Α	7 (4)
	DC13	0.41.7		4.0
		24V	Α	16
		48V	Α	14
		60V	Α	10
		110V	Α	1
		220V	Α	0.4
		440V	Α	0.15
Power dissipation			W	0.6
Mechanical features				
Terminals screw				3M
Tightening torque for te	erminals max		Nm	0.5
Conductor size				
	AWG - Rigid cable			
	Ç	min	AWG	20
		Max	AWG	12
	AWG - Flexible cable			
		min	AWG	20
		Max	AWG	12
	Conductor size (IEC) - Flexible cable	IVIOA	71110	
	Conductor Size (IEO) Trexible cable	min	mm²	0.5
		Max	mm²	2.5
	Conductor size (IEC) - Rigid cable	IVICA	111111	2.0
	Conductor size (IEC) - Rigid Cable	min	mm²	0.5
Markaniantifa		Max	mm²	2.5
Mechanical life UL technical data			cycles	1X10 <sup>6</sup>
	on line control			
Motor power for direct-				
	for three-phase motor	400) (	LID	4.5
		120V	HP	1.5
		240V	HP	3
		480V	HP	5
		600V	HP	5
	for single-phase motor			
		120V	HP	0.75
		240V	HP	1
Ambient conditions				
Temperature				
•				
·	Operating temperature			
·	Operating temperature	min	°C	-25
·	Operating temperature	min max	°C °C	-25 +55
·	Operating temperature  Storage temperature		°C	
·				

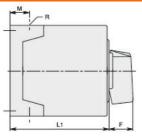
electric ENCLOSED ROTARY CAM SWITCH GX SERIES, 3-PHASE MOTOR REVERSING SWITCH 16A
IN PLASTIC ENCLOSURE 90X90MM WITH RED/YELLOW HANDLE

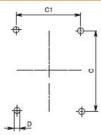
**ENERGY AND AUTOMATION** 





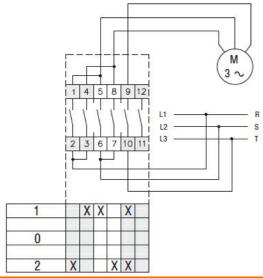






GX16	90x90	1 - 2	3-5	90	90	79	79	4.5	25	19	30	71.3	98.3	4xPG16	IP65
GX20		1 - 2	3-5	90	90	79	79	4.5	25	19	30	71.3	90.3	4XFG10	1100
GX16	110x110	1 - 3	4-7												
GX20 GX32		1 - 3	4-7	110	110	98.4	83	4.5	32	21	39.5	85.5	119.5	4xPG21	IP65
GX32		1 - 2	3-4	110	110	90.4	03	4.5	32	21	39.5	65.5	119.5	4XPGZ1	1200
GX40		1-2	3-4												

## Wiring diagrams



## Certifications and compliance

Compliance

IEC/EN/BS 60947-1

IEC/EN/BS 60947-3

IEC/EN/BS 60947-5-1

IEC/EN/BS 61058-1

Certificates

EAC

ETIM classification

**ETIM 8.0** 

EC001029 -Selector switch, complete