

ENCLOSED ROTARY CAM SWITCH GX SERIES, MULTI-STEP 0-1-2, 1 POLE 16A IN PLASTIC ENCLOSURE 90X90MM WITH BLACK HANDLE

Product designation			Enclosed rotary cam switch
Product type designation			GX16
General characteristics			
Switching diagram			107 - Multi-step 0-1-2 1 pole
N° of elements			1
Mounting form			P - Plastic enclosure with black handle
Contact characteristics			Diagramana i
Rated insulation voltage Ui			
	IEC/EN	V	690
	UL/CSA	V	600
Rated impulse withstand voltage Uimp		kV	6
Conventional free air thermal current Ith	150/5N		4.0
	IEC/EN UL/CSA	A	16 12
Rated operational voltage	UL/C5A	A V	440
Rated operational impulse voltage		kV	4
Maximum fuse size for short-circuit protection In (gG)		100	'
(3 c)	10kA	Α	16
	15kA	Α	16
	25kA	Α	16
Rated short time current lcw			
	1s	kA	250
Conductivity			10/5 mA/V
Operational current le IEC/EN			
AC1/AC21A		Α	16
AC15			10
A013	110V	Α	10
	220/230V	Α	8
	380/400V	Α	4
	660/690V	Α	1.5
Rated operational power in AC			
Three-phase AC-3			
	220/230V	kW	3.5
	380/440V 500/690V	kW kW	4.5 5.5
Single-phase AC-3	300/090 V	KVV	3.3
Single phase AO 3	110V	kW	0.55
	220/230V	kW	1.5
	380/440V	kW	2.2
Three-phase AC23A			
	220/230V	kW	3.7
	380/440V	kW	6.5
	500/690V	kW	7.5
Single-phase AC23A	4401	1 147	0.75
	110V	kW	0.75
	220/230V 380/440V	kW kW	1.8 3
Rated operational current in DC	360/440 V	KVV	3



ENCLOSED ROTARY CAM SWITCH GX SERIES, MULTI-STEP 0-1-2, 1 POLE 16A IN PLASTIC ENCLOSURE 90X90MM WITH BLACK HANDLE

	2004			
	DC21A	4014		
		48V	A	16
		60V	Α	16
		110V	Α	4
		220V	Α	0.6
		440V	Α	0.25
	DC23A (poles in series)			
		24V	Α	16 (1)
		48V	Α	16 (2)
		60V	Α	16 (3)
		110V	Α	10 (3)
		220V	Α	7 (4)
	DC13			
		24V	Α	16
		48V	Α	14
		60V	Α	10
		110V	Α	1
		220V	Α	0.4
		440V	Α	0.15
Power dissipation			W	0.6
Mechanical features				0.0
Terminals screw				3M
Tightening torque for te	erminals may		Nm	0.5
Conductor size	errilliais max		INIII	0.5
Conductor Size	AWC Bigid cable			
	AWG - Rigid cable		A1A/C	20
		min	AWG	20
		Max	AWG	12
	AWG - Flexible cable			
		min	AWG	20
		Max	AWG	12
	Conductor size (IEC) - Flexible cable			
		min	mm²	0.5
		Max	mm²	2.5
	Conductor size (IEC) - Rigid cable			
		min	mm²	0.5
		Max	mm²	2.5
Mechanical life			cycles	1X10 ⁶
UL technical data				
Motor power for direct-	-on-line control			_
	for three-phase motor			
		120V	HP	1.5
		240V	HP	3
		480V	HP	5
		600V	HP	5
	for single-phase motor			
	<u> </u>			0.75
		120V	HP	
		120V 240V	HP HP	
Ambient conditions		120V 240V	HP HP	1
Ambient conditions Temperature				
Ambient conditions Temperature	Operating temperature			
	Operating temperature	240V	HP	1
	Operating temperature	240V min	HP °C	-25
		240V	HP	1
	Operating temperature Storage temperature	240V min	HP °C	-25

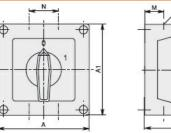
IP20

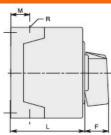
ENCLOSED ROTARY CAM SWITCH GX SERIES, MULTI-STEP 0-1-2, 1 POLE 16A IN PLASTIC ENCLOSURE 90X90MM WITH BLACK HANDLE

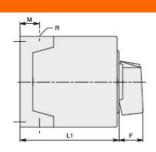


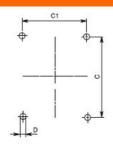
Terminals IP degree **Dimensions**

Frontal IP degree



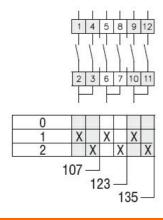






GX16 GX20	90x90	1-2	3-5 3-5	90	90	79	79	4.5	25	19	30	71.3	98.3	4xPG16	IP65
GX16	110x110	1 - 3	4-7				1					1			
GX20		1 - 3	4-7	110	110	00.4	00	4.5	20	04	20.5	05.5	1105	40004	IDCC
GX32		1 - 2	3-4	110	110	98.4	83	4.5	32	21	39.5	85.5	119.5	4xPG21	IP65
GX40		1 - 2	3-4												

Wiring diagrams



Certifications and compliance

Compliance

IEC/EN/BS 60947-1

IEC/EN/BS 60947-3

IEC/EN/BS 60947-5-1

IEC/EN/BS 61058-1

Certificates

EAC

ETIM classification

ETIM 8.0

EC001029 -Selector switch, complete