

ENERGY AND AUTOMATION

electric ROTARY CAM SWITCH GX SERIES, ON-OFF SWITCH 3 POLES 16A, FOR FRONT MOUNTING WITHOUT FRONT PLATE WITH KEY OPERATION FOR HOLE Ø22MM FIXING

Product designation			Rotary cam switches
Product type designation General characteristics			GX16
			07 - ON/OFF
Switching diagram			switch 3 poles
N° of elements			2
Mounting form			U12 - Front mounting without front plate with key operation for hole diam. 22mm fixing
Contact characteristics			
Rated insulation voltage Ui			
	IEC/EN	V	690
	UL/CSA	V	600
Rated impulse withstand voltage Uimp		kV	6
Conventional free air thermal current Ith	IEO/EN	Λ	16
	IEC/EN UL/CSA	A A	16 12
Rated operational voltage	UL/CSA		440
Rated operational impulse voltage		kV	4
Maximum fuse size for short-circuit protection In (gG)			<u> </u>
, ,	10kA	Α	16
	15kA	Α	16
	25kA	Α	16
Rated short time current lcw			
	1s	kA	250
Conductivity			10/5 mA/V
Operational current le IEC/EN			
AC1/AC21A		Α	16
AC15			10
7.010	110V	Α	10
	220/230V	Α	8
	380/400V	Α	4
	660/690V	Α	1.5
Rated operational power in AC			
Three-phase AC-3	000/000:		0.5
	220/230V	kW	3.5
	380/440V 500/690V	kW kW	4.5 5.5
Single-phase AC-3	300/030 V	KVV	0.0
olligio pilaco / to o	110V	kW	0.55
	220/230V	kW	1.5
	380/440V	kW	2.2
Three-phase AC23A			
	220/230V	kW	3.7
	380/440V	kW	6.5
	500/690V	kW	7.5
Single-phase AC23A	44017	1-147	0.75
	110V 220/230V	kW kW	0.75 1.8
	ZZU/Z3UV	r v v	1.0

GX1607U12



ENERGY AND AUTOMATION

electric ROTARY CAM SWITCH GX SERIES, ON-OFF SWITCH 3 POLES 16A, FOR FRONT MOUNTING WITHOUT FRONT PLATE WITH KEY OPERATION FOR HOLE Ø22MM FIXING

		380/440V	kW	3
Rated operational cu				
	DC21A		_	
		48V	A	16
		60V	A	16
		110V 220V	A	4
		220V 440V	A A	0.6 0.25
	DC23A (poles in series)	440 V	A	0.23
	DC23A (poles ill selles)	24V	Α	16 (1)
		48V	A	16 (1)
		60V	A	16 (3)
		110V	A	10 (3)
		220V	A	7 (4)
	DC13	2201	, , , , , , , , , , , , , , , , , , ,	r (¬)
	5010	24V	Α	16
		48V	A	14
		60V	A	10
		110V	A	1
		220V	A	0.4
		440V	A	0.15
Power dissipation		1101	W	0.6
Mechanical features				0.0
Terminals screw				3M
Tightening torque for	r terminals max		Nm	0.5
Conductor size				
	AWG - Rigid cable			
	S	min	AWG	20
		Max	AWG	12
	AWG - Flexible cable			
		min	AWG	20
		Max	AWG	12
	Conductor size (IEC) - Flexible cable			
		min	mm²	0.5
		Max	mm²	2.5
	Conductor size (IEC) - Rigid cable			
		min	mm²	0.5
		Max	mm²	2.5
Mechanical life			cycles	1X10 ⁶
JL technical data				
Motor power for dire	ct-on-line control			
	for three-phase motor			
		120V	HP	1.5
		240V	HP	3
		480V	HP	5
		600V	HP	5
	for single-phase motor			
		120V	HP	0.75
		240V	HP	1
Ambient conditions				
Temperature				
	Operating temperature			
		min	°C	-25
		max	°C	+55

IP20



ROTARY CAM SWITCH GX SERIES, ON-OFF SWITCH 3 POLES 16A, FOR FRONT MOUNTING WITHOUT FRONT PLATE WITH KEY OPERATION FOR HOLE Ø22MM FIXING

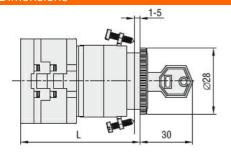
ENERGY AND AUTOMATION

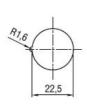
Storage temperature °C -40 min °C max +70 Resistance & Protection IP65

Dimensions

Frontal IP degree

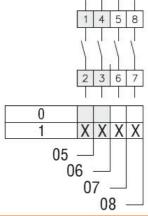
Terminals IP degree





Series	L				
	1	2	3	8	
GX16	54	62.5	71	113.4	
GX20	54	62.5	71	113.4	

Wiring diagrams



Certifications and compliance

Compliance

CSA C22.2 n° 14

IEC/EN/BS 60947-1

IEC/EN/BS 60947-3

IEC/EN/BS 60947-5-1

IEC/EN/BS 61058-1 UL60947-4-1

Certificates

cULus

EAC

ETIM classification

ETIM 8.0

EC001029 -Selector switch, complete

3/3