



ENCLOSED ROTARY CAM SWITCH GN SERIES, MULTI-STEP 1-2-3-4, 3 POLES 315A IN METAL ENCLOSURE 250X316MM WITH BLACK HANDLE

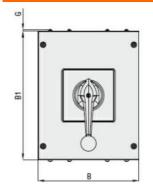
Product designation			Enclosed rotary cam switch
Product type designation General characteristics			GN315
Switching diagram			94 - Multi-step 1- 2-3-4 3 poles
N° of elements			6
Mounting form			L - Metal enclosure with black handle
Contact characteristics			
Rated insulation voltage Ui			
	IEC/EN	V	690
Detect impulse withstead valters Llimp	UL/CSA	V	600
Rated impulse withstand voltage Uimp Conventional free air thermal current Ith		kV	8
Conventional nee all thermal current till	IEC/EN	Α	315
	UL/CSA	A	255
Rated operational voltage		V	690
Rated operational impulse voltage		kV	6
Maximum fuse size for short-circuit protection In (gG)			
	10kA	Α	315
	15kA	Α	315
Rated short time current Icw			
0 () () () ()	1s	kA	5200
Operational current le IEC/EN			
AC1/AC21A		Α	315
Rated operational power in AC			313
Three-phase AC-3			
mas phase no s	220/230V	kW	37
	380/440V	kW	55
	500/690V	kW	69
Single-phase AC-3			
	110V	kW	11
	220/230V	kW	22
Dated an arctional augment in DC	380/440V	kW	30
Rated operational current in DC DC21A			
DOZTA	48V	Α	200
	60V	A	200
	110V	Α	35
	220V	Α	2.5
	440V	Α	0.9
Power dissipation		W	64.5
Mechanical features			
Terminals screw			M10
Tightening torque for terminals max		Nm	10
Conductor size			
AWG - Rigid cable	Max	AWG	1XMCM350
AWG - Flexible cable	IVIdX	AVVG	1 AIVIGIVIOU
AWO I IOAIDIO GUDIO	Max	AWG	1XMCM350

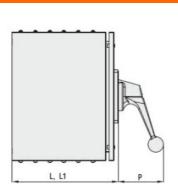


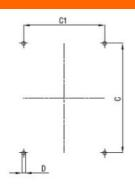
ENCLOSED ROTARY CAM SWITCH GN SERIES, MULTI-STEP 1-2-3-4, 3 POLES 315A IN METAL ENCLOSURE 250X316MM WITH BLACK HANDLE

/lax	mm²	1X185
/lax	mm²	1X185
	cycles	2X10⁵
:0V	HP	30
۷0·	HP	50
VO	HP	100
V0	HP	75
		_
:0V	HP	15
۷0·	HP	30
min	°C	-25
nax	°C	+55
		_
min	°C	-40
nax	°C	+70
		IP54
		IP00
	Max OV OV OV OV OV Thin nax Thin nax	Max mm² cycles OV HP

Dimensions





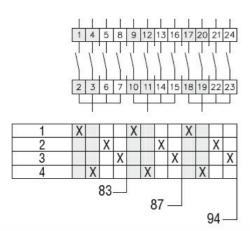


Carios	Enclosure size	Number of	f elements	Dimensions							Protection		
Series		L	L1	L	L1	В	B1	С	C1	D	G	P	degree
GN200	250x316	1 - 3	4 - 6	162	252	250	316	270	200	9	4.5	98	IP54
GN315	7.577.895.357.3	1 - 3	4 - 6	162	252	250	316	270	200	9	4.5	98	IP54

Wiring diagrams



ENCLOSED ROTARY CAM SWITCH GN SERIES, MULTI-STEP 1-2-3-4, 3 POLES 315A IN METAL ENCLOSURE 250X316MM WITH BLACK HANDLE



Certifications and compliance

Compliance

IEC/EN/BS 60947-1

IEC/EN/BS 60947-3

IEC/EN/BS 60947-5-1

ETIM classification

ETIM 8.0

EC001029 -Selector switch, complete