

GN31513L ENCLOSED ROTARY CAM SWITCH GN SERIES, DAHLANDER MOTOR CONTROL SWITCH 1-0-2, 315A IN METAL ENCLOSURE 250X316MM WITH BLACK HANDLE

Product designation			Enclosed rotary
Product type designation			cam switch GN315
General characteristics			Choro
Switching diagram			13 - Dahlander motor control switch 1-0-2
N° of elements			4
Mounting form			L - Metal enclosure with black handle
Contact characteristics			
Rated insulation voltage Ui			
	IEC/EN	V	690
	UL/CSA	V	600
Rated impulse withstand voltage Uimp		kV	8
Conventional free air thermal current Ith			045
	IEC/EN UL/CSA	A	315 255
Rated operational voltage	01/03A	A V	<u> 255 </u>
Rated operational impulse voltage		kV	6
Maximum fuse size for short-circuit protection In (gG)		κν	0
	10kA	А	315
	15kA	A	315
Rated short time current Icw			
	1s	kA	5200
Operational current le IEC/EN			
AC1/AC21A		А	315
Rated operational power in AC			
Three-phase AC-3			
	220/230V	kW	37
	380/440V	kW	55
	500/690V	kW	69
Single-phase AC-3			
	110V	kW	11
	220/230V 380/440V	kW kW	22 30
Rated operational current in DC	300/440 V	K V V	50
DC21A			
202	48V	А	200
	60V	A	200
	110V	А	35
	220V	А	2.5
	440V	А	0.9
Power dissipation		W	64.5
Mechanical features			
Terminals screw			M10
Tightening torque for terminals max		Nm	10
Conductor size			
AWG - Rigid cable	Max	AWG	1XMCM350

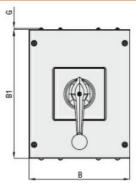
GN31513L

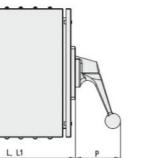


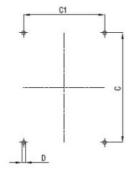
GN31513L ENCLOSED ROTARY CAM SWITCH GN SERIES, DAHLANDER MOTOR CONTROL SWITCH 1-0-2, 315A IN METAL ENCLOSURE 250X316MM WITH BLACK HANDLE

		Max	AWG	1XMCM350
	Conductor size (IEC) - Flexible cable			
		Max	mm²	1X185
	Conductor size (IEC) - Rigid cable			
		Max	mm²	1X185
Mechanical life			cycles	2X10⁵
UL technical data				
Motor power for direct	t-on-line control			
	for three-phase motor			
		120V	HP	30
		240V	HP	50
		480V	HP	100
		600V	HP	75
	for single-phase motor			
		120V	HP	15
		240V	HP	30
Ambient conditions				
Temperature				
	Operating temperature			
		min	°C	-25
		max	°C	+55
	Storage temperature			
		min	°C	-40
		max	°C	+70
Resistance & Protecti	on			
Frontal IP degree				IP54
Terminals IP degree				IP00
Dimensions				

Dimensions





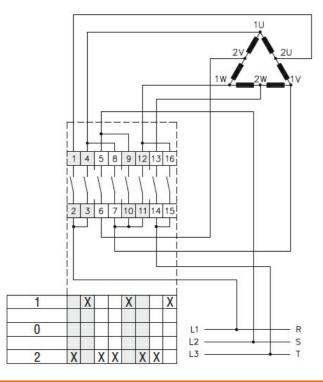


Series	Enclosure size	Number of	f elements	Dimensions							Protection		
		L	L1	L	L1	В	B1	C	C1	D	G	Р	degree
GN200	250x316	1-3	4 - 6	162	252	250	316	270	200	9	4.5	98	IP54
GN315		1-3	4 - 6	162	252	250	316	270	200	9	4.5	98	IP54
Wiring di	agrame												



GN31513L ENCLOSED ROTARY CAM SWITCH GN SERIES, DAHLANDER MOTOR CONTROL SWITCH 1-0-2, 315A IN METAL ENCLOSURE 250X316MM WITH BLACK HANDLE

ENERGY AND AUTOMATION



Certifications and compliance

Compliance

IEC/EN/BS 60947-1 IEC/EN/BS 60947-3 IEC/EN/BS 60947-5-1

ETIM classification

ETIM 8.0

EC001029 -Selector switch, complete