



ENCLOSED ROTARY CAM SWITCH GN SERIES, MULTI-STEP 0-1-2-3, 2 POLES 315A IN METAL ENCLOSURE 250X316MM WITH BLACK HANDLE

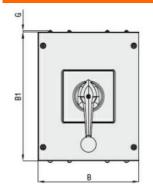
Product designation			Enclosed rotary cam switch
Product type designation General characteristics			GN315
Switching diagram			124 - Multi-step 0-1-2-3 2 poles
N° of elements			3
Mounting form			L - Metal enclosure with black handle
Contact characteristics			
Rated insulation voltage Ui			
	IEC/EN	V	690
Dated impulse withstand voltage Himp	UL/CSA	V	600
Rated impulse withstand voltage Uimp Conventional free air thermal current Ith		kV	8
Conventional free all thermal current ith	IEC/EN	Α	315
	UL/CSA	A	255
Rated operational voltage	0100/	V	690
Rated operational impulse voltage		kV	6
Maximum fuse size for short-circuit protecti	ion In (gG)		
	10kA	Α	315
	15kA	Α	315
Rated short time current Icw			
	1s	kA	5200
Operational current le IEC/EN			
AC1/AC21A		Α	315
Rated operational power in AC			313
Three-phase AC-3			
	220/230V	kW	37
	380/440V	kW	55
	500/690V	kW	69
Single-phase AC-3			
	110V	kW	11
	220/230V	kW	22
Dated exerctional aureunt in DC	380/440V	kW	30
Rated operational current in DC DC21A			
DOZTA	48V	Α	200
	60V	A	200
	110V	Α	35
	220V	Α	2.5
	440V	Α	0.9
Power dissipation		W	64.5
Mechanical features			
Terminals screw			M10
Tightening torque for terminals max Conductor size		Nm	10
AWG - Rigid cable	e Max	AWG	1XMCM350
AWG - Flexible ca		AWG	1/(IVIOIVIOOU
7.000 1.1001010 00	Max	AWG	1XMCM350

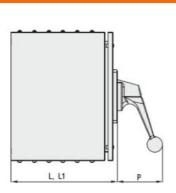


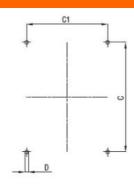
ENCLOSED ROTARY CAM SWITCH GN SERIES, MULTI-STEP 0-1-2-3, 2 POLES 315A IN METAL ENCLOSURE 250X316MM WITH BLACK HANDLE

	Conductor size (IEC) - Flexible cable			
	, , , , , , , , , , , , , , , , , , ,	Max	mm²	1X185
	Conductor size (IEC) - Rigid cable			
		Max	mm²	1X185
Mechanical life			cycles	2X10⁵
UL technical data				
Motor power for direct	t-on-line control			
	for three-phase motor			
		120V	HP	30
		240V	HP	50
		480V	HP	100
		600V	HP	75
	for single-phase motor			
		120V	HP	15
		240V	HP	30
Ambient conditions				
Temperature				
	Operating temperature			
		min	°C	-25
		max	°C	+55
	Storage temperature			
	•	min	°C	-40
		max	°C	+70
Resistance & Protecti	ion			
Frontal IP degree				IP54
Terminals IP degree				IP00

Dimensions





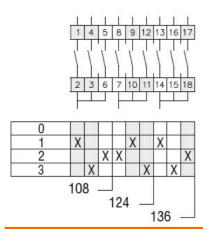


Carios	Enclosure size	Number of	f elements	Dimensions							Protection		
Series		L	L1	L	L1	В	B1	С	C1	D	G	P	degree
GN200	250x316	1 - 3	4 - 6	162	252	250	316	270	200	9	4.5	98	IP54
GN315	7.577.895.357.3	1 - 3	4 - 6	162	252	250	316	270	200	9	4.5	98	IP54

Wiring diagrams



ENCLOSED ROTARY CAM SWITCH GN SERIES, MULTI-STEP 0-1-2-3, 2 POLES 315A IN METAL ENCLOSURE 250X316MM WITH BLACK HANDLE



Certifications and compliance

Compliance

IEC/EN/BS 60947-1

IEC/EN/BS 60947-3

IEC/EN/BS 60947-5-1

ETIM classification

ETIM 8.0

EC001029 -Selector switch, complete