

ENCLOSED ROTARY CAM SWITCH GN SERIES, ON-OFF SWITCH 3 POLES 315A IN METAL ENCLOSURE 250X316MM WITH BLACK HANDLE

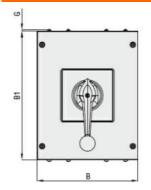
Product designation				Enclosed rotary
Product type designation				cam switch GN315
General characteristics				
Switching diagram				10 - ON/OFF switch 3 poles
N° of elements				2
Mounting form				L - Metal enclosure with black handle
Contact characteristics				
Rated insulation voltage Ui				
		IEC/EN	V	690
Data d imposible a with atomal va	ulta an I liman	UL/CSA	V	600
Rated impulse withstand vo			kV	8
Conventional free all therm	ai current itri	IEC/EN	Α	315
		UL/CSA	A	255
Rated operational voltage		02/00/1	V	690
Rated operational impulse	voltage		kV	6
Maximum fuse size for sho	rt-circuit protection In (gG)			
		10kA	Α	315
_		15kA	Α	315
Rated short time current lov	N			
0 " 1 1 1 1	ev.	1s	kA	5200
Operational current le IEC/				
AC	31/AC21A		Α	315
Rated operational power in	AC			313
	ree-phase AC-3			
	, so product to	220/230V	kW	37
		380/440V	kW	55
		500/690V	kW	69
Sir	ngle-phase AC-3			
		110V	kW	11
		220/230V	kW	22
Pated enerational current in	NDC	380/440V	kW	30
Rated operational current in	221A			
DC	, <u>,</u> ,,,,,,,,,,,,,,,,,,,,,,,,,,,,,,,,,,	48V	Α	200
		60V	A	200
		110V	Α	35
		220V	Α	2.5
		440V	Α	0.9
Power dissipation			W	64.5
Mechanical features				N44.0
Terminals screw	Nina	M10		
Tightening torque for terming Conductor size	iais iiiax		Nm	10
	/G - Rigid cable			
AV	1 Trigia cable	Max	AWG	1XMCM350
AV	VG - Flexible cable	IVIUA	,	.,
<i>/</i> ···		Max	AWG	1XMCM350

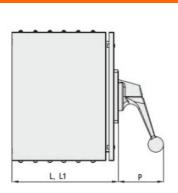


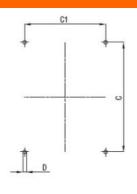
ENCLOSED ROTARY CAM SWITCH GN SERIES, ON-OFF SWITCH 3 POLES 315A IN METAL ENCLOSURE 250X316MM WITH BLACK HANDLE

	Conductor size (IEC) - Flexible cable			
		Max	mm²	1X185
	Conductor size (IEC) - Rigid cable			
		Max	mm²	1X185
Mechanical life			cycles	2X10⁵
UL technical data				
Motor power for direct-	-on-line control			
	for three-phase motor			
		120V	HP	30
		240V	HP	50
		480V	HP	100
		600V	HP	75
	for single-phase motor			
		120V	HP	15
		240V	HP	30
Ambient conditions				
Temperature				
	Operating temperature			
		min	°C	-25
		max	°C	+55
	Storage temperature			
		min	°C	-40
		max	°C	+70
Resistance & Protection	on			
Frontal IP degree				IP54
Terminals IP degree				IP00

Dimensions







Carios	Enclosure	Number of	f elements	Dimensions							Protection		
Series	size	L	L1	L	L1	В	B1	С	C1	D	G	P	degree
GN200	250x316	1 - 3	4 - 6	162	252	250	316	270	200	9	4.5	98	IP54
GN315	7.577.895.357.3	1 - 3	4 - 6	162	252	250	316	270	200	9	4.5	98	IP54

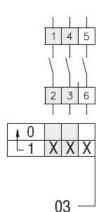
Wiring diagrams





ENERGY AND AUTOMATION

ENCLOSED ROTARY CAM SWITCH GN SERIES, ON-OFF SWITCH 3 POLES 315A IN METAL ENCLOSURE 250X316MM WITH BLACK HANDLE



Certifications and compliance

Compliance

IEC/EN/BS 60947-1

IEC/EN/BS 60947-3

IEC/EN/BS 60947-5-1

ETIM classification

ETIM 8.0

EC001029 -Selector switch, complete