

GN31503L ENCLOSED ROTARY CAM SWITCH GN SERIES, ON-OFF SWITCH 3 POLES 315A IN METAL ENCLOSURE 250X316MM WITH BLACK HANDLE

Product designation			Enclosed rotary cam switch
Product type designation			GN315
General characteristics			
Switching diagram			03 - ON/OFF spring return switch 3 poles
N° of elements			2
Mounting form			L - Metal enclosure with black handle
Contact characteristics			
Rated insulation voltage Ui			
	IEC/EN	V	690
	UL/CSA	V	600
Rated impulse withstand voltage Uimp		kV	8
Conventional free air thermal current Ith		^	245
	IEC/EN UL/CSA	A A	315 255
Rated operational voltage	UL/CSA	 V	<u> </u>
Rated operational impulse voltage		kV	6
Maximum fuse size for short-circuit protection In (gG)		IX V	0
(3 <i>c</i>)	10kA	А	315
	15kA	А	315
Rated short time current Icw			
	1s	kA	5200
Operational current le IEC/EN			
AC1/AC21A		А	315
Rated operational power in AC			
Three-phase AC-3			
	220/230V	kW	37
	380/440V	kW	55
	500/690V	kW	69
Single-phase AC-3	110V	kW	11
	220/230V	kW	22
	380/440V	kW	30
Rated operational current in DC	000,1101		
DC21A			
	48V	А	200
	60V	А	200
	110V	А	35
	220V	A	2.5
	440V	A	0.9
Power dissipation		W	64.5
Mechanical features Terminals screw			M10
Tightening torque for terminals max		Nm	10
Conductor size		INII	10
AWG - Rigid cable			
	Max	AWG	1XMCM350
AWG - Flexible cable			

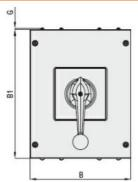
GN31503L

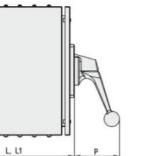


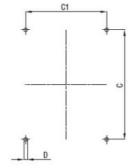
GN31503L ENCLOSED ROTARY CAM SWITCH GN SERIES, ON-OFF SWITCH 3 POLES 315A IN METAL ENCLOSURE 250X316MM WITH BLACK HANDLE

		Max	AWG	1XMCM350
	Conductor size (IEC) - Flexible cable			
		Max	mm²	1X185
	Conductor size (IEC) - Rigid cable			
		Max	mm²	1X185
Mechanical life			cycles	2X10⁵
UL technical data				
Motor power for direct	t-on-line control			
	for three-phase motor			
		120V	HP	30
		240V	HP	50
		480V	HP	100
		600V	HP	75
	for single-phase motor			
		120V	HP	15
		240V	HP	30
Ambient conditions				
Temperature				
	Operating temperature			
		min	°C	-25
		max	°C	+55
	Storage temperature			
		min	°C	-40
		max	°C	+70
Resistance & Protecti	ion			
Frontal IP degree				IP54
Terminals IP degree				IP00
Dimensions				

Dimensions







Corios	Enclosure	Number o	f elements		Dimensions						Protection		
Series	size	L	L1	L	L1	В	B1	C	C1	D	G	Р	degree
GN200	250x316	1-3	4 - 6	162	252	250	316	270	200	9	4.5	98	IP54
GN315		1-3	4 - 6	162	252	250	316	270	200	9	4.5	98	IP54
Wiring di	Aliring diagrams												

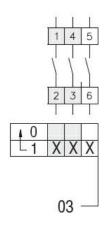
Wiring diagrams

GN31503L

complete



ENCLOSED ROTARY CAM SWITCH GN SERIES, ON-OFF SWITCH 3 POLES 315A IN METAL ENCLOSURE 250X316MM WITH BLACK HANDLE



Certifications a	Ind compliance	
Compliance		
	IEC/EN/BS 60947-1	
	IEC/EN/BS 60947-3	
	IEC/EN/BS 60947-5-1	
ETIM classifica	ation	
ETIM 8.0		EC001029 - Selector switch,

GN31503L