**ENERGY AND AUTOMATION** 

# ENCLOSED ROTARY CAM SWITCH GN SERIES, MULTI-STEP 1-2-3, 3 POLES 200A IN METAL ENCLOSURE 250X316MM WITH BLACK HANDLE

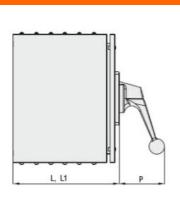
Product designation				Enclosed rotary
_	on			cam switch GN200
Product type designation General characteristics				GN200
Switching diagram				93 - Multi-step 1- 2-3 3 poles
N° of elements				5
Mounting form				L - Metal enclosure with black handle
Contact characteristics				
Rated insulation voltage	e Ui			
		IEC/EN	V	690
Data Para Las States	La Record Proc	UL/CSA	V	600
Rated impulse withstar Conventional free air th			kV	8
Conventional free air tr	nermal current ith	IEC/EN	۸	200
		UL/CSA	A A	200 200
Rated operational volta	200	UL/CSA	V	690
Rated operational impu			kV	6
	short-circuit protection In (gG)		IX V	
Waximam 1000 0120 101	chort choult protoction in (go)	10kA	Α	200
		15kA	A	200
Rated short time curre	nt Icw	<del>-</del>		
		1s	kA	3300
Operational current le	IEC/EN			
	AC1/AC21A			
			Α	200
Rated operational pow	er in AC			
	Three-phase AC-3			
		220/230V	kW	27.5
	=	380/440V	kW	47
Rated operational curre				
	DC21A	401/	Δ.	222
		48V 60V	A	200
		110V	A A	200 35
		220V	A	2.5
		440V	A	0.9
Power dissipation		1101	W	26
Mechanical features				
Terminals screw				M10
Tightening torque for te	erminals max		Nm	10
Conductor size				
	AWG - Rigid cable			
		Max	AWG	1X3
	AWG - Flexible cable			
		Max	AWG	0
	Conductor size (IEC) - Flexible cable	• -	_	43/0=
	0 1 ( 270) 51 ( 270)	Max	mm²	1X95
	Conductor size (IEC) - Rigid cable	R.A	na 12 2	1705
Mechanical life		Max	mm²	1X95
wechanical life			cycles	2X10⁵

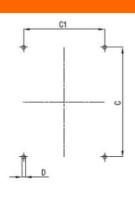
**ENERGY AND AUTOMATION** 

# ENCLOSED ROTARY CAM SWITCH GN SERIES, MULTI-STEP 1-2-3, 3 POLES 200A IN METAL ENCLOSURE 250X316MM WITH BLACK HANDLE

UL technical data			
Motor power for direct-on-line control			
for three-phase motor			
	120V	HP	30
	240V	HP	50
	480V	HP	100
	600V	HP	75
for single-phase motor			
	120V	HP	15
	240V	HP	30
Ambient conditions			
Temperature			
Operating temperature			
	min	°C	-25
	max	°C	+55
Storage temperature			
	min	°C	-40
	max	°C	+70
Resistance & Protection			
Frontal IP degree			IP54
Terminals IP degree			IP00

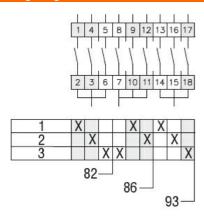
# Dimensions





Carias	Enclosure	Number of	f elements	Dimensions							Protection		
Series	size	L	L1	L	L1	В	B1	С	C1	D	G	Р	degree
GN200	250x316	1 - 3	4 - 6	162	252	250	316	270	200	9	4.5	98	IP54
GN315	7.501835.070	1 - 3	4 - 6	162	252	250	316	270	200	9	4.5	98	IP54

### Wiring diagrams



## Certifications and compliance

Compliance

IEC/EN/BS 60947-1



**ENERGY AND AUTOMATION** 

### GN20093L

ENCLOSED ROTARY CAM SWITCH GN SERIES, MULTI-STEP 1-2-3, 3 POLES 200A IN METAL ENCLOSURE 250X316MM WITH BLACK HANDLE

IEC/EN/BS 60947-3 IEC/EN/BS 60947-5-1

ETIM classification

ETIM 8.0

EC001029 -Selector switch, complete