ENERGY AND AUTOMATION

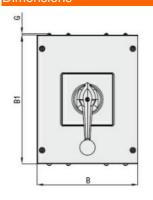
ENCLOSED ROTARY CAM SWITCH GN SERIES, DAHLANDER MOTOR CONTROL SWITCH 0-1-2, 200A IN METAL ENCLOSURE 250X316MM WITH BLACK HANDLE

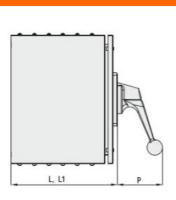
Product designation				Enclosed rotary
_				cam switch
Product type designation				GN200
General characteristics Switching diagram				19 - Dahlander motor control switch 0-1-2
N° of elements				4
Mounting form				L - Metal enclosure with black handle
Contact characteristics				
Rated insulation voltage	e Ui			
		IEC/EN	V	690
		UL/CSA	V	600
Rated impulse withstan			kV	8
Conventional free air th	ermal current Ith	IEO/EN	۸	000
		IEC/EN UL/CSA	A	200
Rated operational volta	ano.	UL/CSA	A V	200 690
Rated operational impu	<u> </u>		kV	6
	short-circuit protection In (gG)		N V	0
Waximum ruse size for	Short directic protection in (gG)	10kA	Α	200
		15kA	A	200
Rated short time currer	nt Icw			
		1s	kA	3300
Operational current le I	EC/EN			
·	AC1/AC21A			
			Α	200
Rated operational power	er in AC			
	Three-phase AC-3			
		220/230V	kW	27.5
_		380/440V	kW	47
Rated operational curre				
	DC21A		_	
		48V	A	200
		60V	A	200
		110V 220V	A A	35 2.5
		440V	A	0.9
Power dissipation		V	W	26
Mechanical features			**	20
Terminals screw				M10
Tightening torque for te	rminals max		Nm	10
Conductor size				
	AWG - Rigid cable			
		Max	AWG	1X3
	AWG - Flexible cable			
		Max	AWG	0
	Conductor size (IEC) - Flexible cable			
		Max	mm²	1X95
	Conductor size (IEC) - Rigid cable		_	4)/05
		Max	mm²	1X95

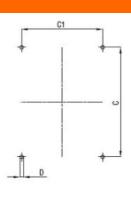
ENERGY AND AUTOMATION

ENCLOSED ROTARY CAM SWITCH GN SERIES, DAHLANDER MOTOR CONTROL SWITCH 0-1-2, 200A IN METAL ENCLOSURE 250X316MM WITH BLACK HANDLE

Manhaniaaliifa				0.7/4.05
Mechanical life			cycles	2X10⁵
UL technical data				
Motor power for direct				
	for three-phase motor			
		120V	HP	30
		240V	HP	50
		480V	HP	100
		600V	HP	75
	for single-phase motor			
	•	120V	HP	15
		240V	HP	30
Ambient conditions				
Temperature				
•	Operating temperature			
		min	°C	-25
		max	°C	+55
	Storage temperature			
	1	min	°C	-40
		max	°C	+70
Resistance & Protection	on	THOX	J	
Frontal IP degree				IP54
Terminals IP degree				IP00
Dimensions				11 00







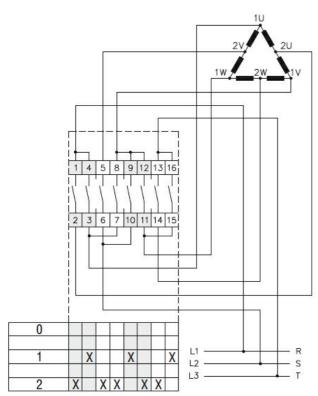
Carios	Enclosure	Number of	f elements	Dimensions							Protection		
Series	size	L	L1	L	L1	В	B1	С	C1	D	G	Р	degree
GN200	250x316	1 - 3	4 - 6	162	252	250	316	270	200	9	4.5	98	IP54
GN315	715018954074	1 - 3	4 - 6	162	252	250	316	270	200	9	4.5	98	IP54

Wiring diagrams

ENERGY AND AUTOMATION

ENCLOSED ROTARY CAM SWITCH GN SERIES, DAHLANDER MOTOR CONTROL SWITCH 0-

1-2, 200A IN METAL ENCLOSURE 250X316MM WITH BLACK HANDLE



Certifications and compliance

Compliance

IEC/EN/BS 60947-1

IEC/EN/BS 60947-3

IEC/EN/BS 60947-5-1

ETIM classification

ETIM 8.0

EC001029 -Selector switch, complete