

ENERGY AND AUTOMATION



Product designation			Rotary cam
Product type designation			switches GF20
General characteristics			Ol 20
Switching diagram			91 - ON/OFF
			switch 2 poles
N° of elements			1 U - Front
Mounting form			mounting with black handle
Contact characteristics			
Rated insulation voltage Ui			
	IEC/EN	V	480
Detections the with stead to alternal library	UL/CSA	V V	240
Rated impulse withstand voltage Uimp Conventional free air thermal current Ith		kV	4
	IEC/EN	Α	20
	UL/CSA	A	15
Rated operational voltage	32,00,1	V	480
Rated operational impulse voltage		kV	4
Maximum fuse size for short-circuit protection In (gG)			
	10kA	Α	20
	15kA	Α	20
	25kA	Α	20
Rated short time current Icw			050
One desertion to	1s	kA	250
Conductivity Operational current le IEC/EN			10/5 mA/V
AC1/AC21A			
AUTAUZTA		Α	20
AC15			
	110V	Α	10
	220/230V	Α	8
	380/400V	Α	6
Rated operational power in AC			
Three-phase AC-3		. ,	
	220/230V	kW	3
Single phase AC 2	380/440V	kW	5
Single-phase AC-3	110V	kW	0.5
	220/230V	kW	1.5
	380/440V	kW	2
Three-phase AC23A	230/1101		_
,	220/230V	kW	4
	380/440V	kW	7.5
Single-phase AC23A			

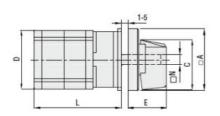
ENERGY AND AUTOMATION

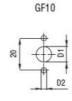
electric ROTARY CAM SWITCH GF SERIES, ON-OFF SWITCH 2 POLES 20A, FOR FRONT MOUNTING WITH BLACK HANDLE, FRONT PLATE 48X48MM

		110V	kW	0.75
		220/230V	kW	2
		380/440V	kW	2.5
Rated operational curre	ent in DC			
	DC21A			
		48V	Α	20
		60V	Α	20
		110V	Α	4
		220V	Α	0.7
		440V	Α	0.2
	DC13			
		24V	Α	6
		48V	Α	6
		60V	Α	3
		110V	Α	1
		220V	Α	0.4
		440V	Α	0.15
Power dissipation			W	0.8
Mechanical features				0.0
Terminals screw				M3
Tightening torque for te	erminals max		Nm	0.5
Conductor size				
0011000101 3120	AWG - Rigid cable			
	AWG Rigid odbio	min	AWG	20
		Max	AWG	12
	AWG - Flexible cable	IVICA	AVVO	12
	AWG - Flexible cable	min	AWG	20
		Max	AWG	12
	Conductor size (ICC) Flavible coble	IVIAX	AWG	12
	Conductor size (IEC) - Flexible cable	min	mama ²	0.5
		min May	mm²	0.5
	01(Max	mm²	2.5
	Conductor size (IEC) - Rigid cable			٥.5
		min	mm²	0.5
		Max	mm²	2.5
Mechanical life			cycles	1x10 ⁶
UL technical data				
Motor power for direct-				
	for three-phase motor			
		240V	HP	3
	for single-phase motor			
		240V	HP	1
Ambient conditions				
Temperature				
	Operating temperature			
		min	°C	-25
		max	°C	+55
	Storage temperature			
		min	°C	-40
		max	°C	+70
Resistance & Protection	on			
Frontal IP degree				IP40
Terminals IP degree				IP20
Dimensions				

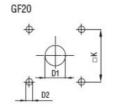
electric ROTARY CAM SWITCH GF SERIES, ON-OFF SWITCH 2 POLES 20A, FOR FRONT MOUNTING WITH BLACK HANDLE, FRONT PLATE 48X48MM

ENERGY AND AUTOMATION





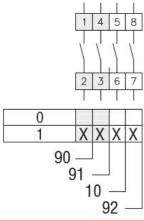




Drillings for 4 screws fixing (4V version).

Corios	Dimensions						L Number of elements													
Series	□A	С	D	ØD1	ØD2	Е	□K	N	1	2	3	4	5	6	7	8	9	10	11	12
GF10	30	24	29	9	3.2	18.5	-	Ø5	40	52	64	76	88	100	112	124	-	-	-	-
GF20	48	39.5	36	12	5	26.5	36	□6	44	57.5	71	84.5	98	111.5	125	138.5	152	165.5	179	192.5

Wiring diagrams



Certifications and compliance

Compliance

CSA C22.2 n° 14

IEC/EN/BS 60947-1

IEC/EN/BS 60947-3

IEC/EN/BS 60947-5-1

UL60947-4-1

Certificates

cULus

EAC

ETIM classification

ETIM 8.0

EC001029 -Selector switch, complete