ROTARY CAM SWITCH GF SERIES, ON-OFF SWITCH 1 POLE 20A, FOR FRONT MOUNTING WITH BLACK HANDLE, FRONT PLATE 48X48MM



Product designation			Rotary cam
			switches
Product type designation General characteristics			GF20
			90 - ON/OFF
Switching diagram			switch 1 pole
N° of elements			1
			U - Front
Mounting form			mounting with
Contact characteristics			black handle
Rated insulation voltage Ui			
Taisa madalan valaga an	IEC/EN	V	480
	UL/CSA	V	240
Rated impulse withstand voltage Uimp		kV	4
Conventional free air thermal current Ith			
	IEC/EN	Α	20
	UL/CSA	A	15
Rated operational voltage		V	480
Rated operational impulse voltage Maximum fuse size for short-circuit protection In (gG)		kV	4
Maximum ruse size for short-circuit protection in (gG)	10kA	Α	20
	15kA	A	20
	25kA	Α	20
Rated short time current lcw			
	1s	kA	250
Conductivity			10/5 mA/V
Operational current le IEC/EN			
AC1/AC21A		Δ.	00
AC15		Α	20
ACIS	110V	Α	10
	220/230V	A	8
	380/400V	Α	6
Rated operational power in AC			
Three-phase AC-3			
	220/230V	kW	3
	380/440V	kW	5
Single-phase AC-3	44017	1.147	0.5
	110V	kW	0.5
	220/230V 380/440V	kW kW	1.5 2
Three-phase AC23A	J00/440 V	IV V V	
THISS PHOSE NOZON	220/230V	kW	4
	380/440V	kW	7.5
Single-phase AC23A			

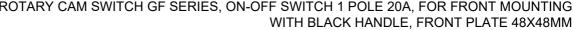


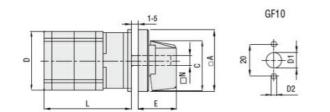
ROTARY CAM SWITCH GF SERIES, ON-OFF SWITCH 1 POLE 20A, FOR FRONT MOUNTING WITH BLACK HANDLE, FRONT PLATE 48X48MM

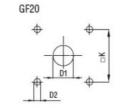
		110V	kW	0.75
		220/230V	kW	2
		380/440V	kW	2.5
Rated operational curi	rent in DC			
	DC21A			
		48V	Α	20
		60V	Α	20
		110V	Α	4
		220V	Α	0.7
		440V	Α	0.2
	DC13			
		24V	Α	6
		48V	Α	6
		60V	A	3
		110V	A	1
		220V	A	0.4
D P		440V	A	0.15
Power dissipation			W	0.8
Mechanical features				N40
Terminals screw				M3
Tightening torque for t	erminals max		Nm	0.5
Conductor size				
	AWG - Rigid cable			
		min	AWG	20
		Max	AWG	12
	AWG - Flexible cable			
		min	AWG	20
		Max	AWG	12
	Conductor size (IEC) - Flexible cable			
	(-0)	min	mm²	0.5
		Max	mm²	2.5
	Conductor size (IEC) - Rigid cable	Wich		2.0
	Conductor size (IEC) - Nigid cable	min	mm²	0.5
				2.5
NA I I I PC .		Max	mm²	
Mechanical life			cycles	1x10 ⁶
UL technical data				
Motor power for direct				
	for three-phase motor			
		240V	HP	3
	for single-phase motor			
		240V	HP	1
Ambient conditions				
Temperature				
	Operating temperature			
		min	°C	-25
		max	°C	+55
	Storage temperature			
	J r	min	°C	-40
		max	°C	+70
Resistance & Protecti	on	Пах		110
	011			IP40
Frontal IP degree				
Terminals IP degree				IP20
Dimensions				

ENERGY AND AUTOMATION

ROTARY CAM SWITCH GF SERIES, ON-OFF SWITCH 1 POLE 20A, FOR FRONT MOUNTING



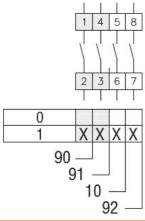




Drillings for 4 screws fixing (4V version).

Corios	Dimensions						L Number of elements													
Series	□A	С	D	ØD1	ØD2	Е	□K	N	1	2	3	4	5	6	7	8	9	10	11	12
GF10	30	24	29	9	3.2	18.5	-	Ø5	40	52	64	76	88	100	112	124	-	-	-	-
GF20	48	39.5	36	12	5	26.5	36	□6	44	57.5	71	84.5	98	111.5	125	138.5	152	165.5	179	192.5

Wiring diagrams



Certifications and compliance

Compliance

CSA C22.2 n° 14

IEC/EN/BS 60947-1

IEC/EN/BS 60947-3

IEC/EN/BS 60947-5-1

UL60947-4-1

Certificates

cULus

EAC

ETIM classification

ETIM 8.0

EC001029 -Selector switch, complete