GF2007U

Product designation			Rotary cam switches
Product type designation			GF20
General characteristics			
Switching diagram			07 - ON/OFF switch 3 poles
N° of elements			2
Mounting form			U - Front mounting with black handle
Contact characteristics			
Rated insulation voltage Ui			
	IEC/EN	V	480
	UL/CSA	V	240
Rated impulse withstand voltage Uimp		kV	4
Conventional free air thermal current Ith			
	IEC/EN	А	20
	UL/CSA	А	15
Rated operational voltage		V	480
Rated operational impulse voltage		kV	4
Maximum fuse size for short-circuit protection	n In (gG)		
	10kA	А	20
	15kA	А	20
	25kA	А	20
Rated short time current Icw			
	1s	kA	250
Conductivity			10/5 mA/V
Operational current le IEC/EN			
AC1/AC21A			
		А	20
AC15			
	110V	А	10
	220/230V	А	8
	380/400V	А	6
Rated operational power in AC			
Three-phase AC-3			
	220/230V	kW	3
	380/440V	kW	5
Single-phase AC-3			
	110V	kW	0.5
	220/230V	kW	1.5
	380/440V	kW	2
Three-phase AC23A			
	220/230V	kW	4
	380/440V	kW	7.5
Single-phase AC23A			
	110V	kW	0.75
	220/230V	kW	2
	380/440V	kW	2.5
Rated operational current in DC			
DC21A			
	48V	A	20
	60V	Α	20

GF2007U

OVA

OVE ENERGY AND AUTOMATION

GF2007U electric ROTARY CAM SWITCH GF SERIES, ON-OFF SWITCH 3 POLES 20A, FOR FRONT MOUNTING WITH BLACK HANDLE, FRONT PLATE 48X48MM

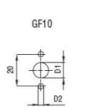
		110V	А	4
		220V	А	0.7
		440V	А	0.2
	DC13			
		24V	А	6
		48V	А	6
		60V	А	3
		110V	А	1
		220V	А	0.4
		440V	А	0.15
Power dissipation			W	0.8
Mechanical features				
Terminals screw				M3
Tightening torque for	terminals max		Nm	0.5
Conductor size				
	AWG - Rigid cable			
	<u> </u>	min	AWG	20
		Max	AWG	12
	AWG - Flexible cable			
		min	AWG	20
		Max	AWG	12
	Conductor size (IEC) - Flexible cable			
		min	mm²	0.5
		Max	mm²	2.5
	Conductor size (IEC) - Rigid cable			
	( , 3	min	mm²	0.5
		Max	mm²	2.5
Mechanical life			cycles	1x10 <sup>6</sup>
UL technical data			ý	
Motor power for direc	t-on-line control			
	for three-phase motor			
		240V	HP	3
	for single-phase motor			-
		240V	HP	1
Ambient conditions				-
Temperature				
	Operating temperature			
		min	°C	-25
		max	°Č	+55
	Storage temperature	max	<u> </u>	
		min	°C	-40
		max	°C	+70
Resistance & Protect	ion		Ŭ	
Frontal IP degree				IP40
Terminals IP degree				IP20
Dimensions				



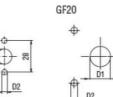
## **GF2007U** electric ROTARY CAM SWITCH GF SERIES, ON-OFF SWITCH 3 POLES 20A, FOR FRONT MOUNTING WITH BLACK HANDLE, FRONT PLATE 48X48MM

ENERGY AND AUTOMATION

c



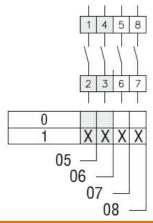
R



Drillings for 4 screws fixing (4V version).

Series Dimensions				L Number of elements																
Series	□A	С	D	ØD1	ØD2	E	□K	Ν	1	2	3	4	5	6	7	8	9	10	11	12
GF10	30	24	29	9	3.2	18.5	-	Ø5	40	52	64	76	88	100	112	124	-	-	-	-
GF20	48	39.5	36	12	5	26.5	36	□6	44	57.5	71	84.5	98	111.5	125	138.5	152	165.5	179	192.5

## Wiring diagrams



## Certifications and compliance

Compliance

	CSA C22.2 n° 14	
	IEC/EN/BS 60947-1	
	IEC/EN/BS 60947-3	
	IEC/EN/BS 60947-5-1	
	UL60947-4-1	
Certificates		
	cULus	
	EAC	
ETIM classification		
		EC001029 -
ETIM 8.0		Selector switch,

complete