

GF1054U ROTARY CAM SWITCH GF SERIES, CHANGEOVER SWITCH WITHOUT 0, 1 POLE 10A, FOR FRONT MOUNTING WITH BLACK HANDLE, FRONT PLATE 30X30MM

Product designation			Rotary cam switches
Product type designation			GF10
General characteristics			
Switching diagram			54 - Changeover switch without 0 1 pole
N° of elements			1
Mounting form			U - Front mounting with black handle
Contact characteristics			
Rated insulation voltage Ui			
	IEC/EN	V	480
Detection des with stand welts as Llines	UL/CSA	V	240
Rated impulse withstand voltage Uimp Conventional free air thermal current Ith		kV	4
	IEC/EN	А	10
	UL/CSA	A	10
Rated operational voltage	01/00/(V	480
Rated operational impulse voltage		kV	4
Maximum fuse size for short-circuit protection In (gG)			
	10kA	А	16
Rated short time current Icw			
	1s	kA	250
Conductivity			10/5 mA/V
Operational current le IEC/EN			
AC1/AC21A		_	
1045		А	10
AC15	110V	^	F
	220/230V	A A	5 3
	380/400V	A	2
Rated operational power in AC			
Three-phase AC-3			
	220/230V	kW	1.5
	380/440V	kW	2.2
Single-phase AC-3			
	110V	kW	0.3
	220/230V	kW	0.55
	380/440V	kW	0.75
Three-phase AC23A	220/230V	kW	1.8
	380/440V	kW	3
Single-phase AC23A	000/1101		-
	110V	kW	0.7
	220/230V	kW	0.75
	380/440V	kW	1.1
Rated operational current in DC			
DC21A			
	48V	A	10
	60V	A	7
	110V	А	2

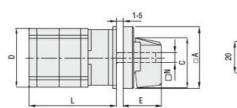


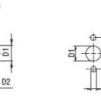
GF1054U ROTARY CAM SWITCH GF SERIES, CHANGEOVER SWITCH WITHOUT 0, 1 POLE 10A, FOR FRONT MOUNTING WITH BLACK HANDLE, FRONT PLATE 30X30MM

		220V	А	0.7
		440V	А	0.2
	DC13			
		24V	А	3
		48V	A	3
		60V	A	2
		110V	A	1
		220V	A	0.3
		440V		0.1
Dewer dissipation		440 V	A W	
Power dissipation Mechanical features			VV	0.4
Terminals screw				2.5M
Tightening torque for t	erminals max		Nm	0.4
Conductor size				
	AWG - Rigid cable			
		min	AWG	20
		Max	AWG	14
	AWG - Flexible cable	IVIAX	AWG	14
	AVVG - Flexible cable			00
		min	AWG	20
		Max	AWG	14
	Conductor size (IEC) - Flexible cable			
		min	mm²	0.5
		Max	mm²	1.5
	Conductor size (IEC) - Rigid cable			
		min	mm²	0.5
		Max	mm²	1.5
Mechanical life			cycles	1x10 ⁶
UL technical data				
Motor power for direct	-on-line control			
	for three-phase motor			
		240V	HP	2
	for single-phase motor	240 V		2
	tor single-phase motor	240V	HP	0.75
Ambient conditions		240 0	115	0.10
Temperature				
	Operating temperature			
		min	°C	-25
		max	°C	+55
	Storage temperature			
		min	°C	-40
		max	°C	+70
Resistance & Protecti	on			
Frontal IP degree				IP40
Terminals IP degree				IP20
Dimensions				



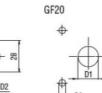
GF1054U ROTARY CAM SWITCH GF SERIES, CHANGEOVER SWITCH WITHOUT 0, 1 POLE 10A, FOR FRONT MOUNTING WITH BLACK HANDLE, FRONT PLATE 30X30MM





GF10

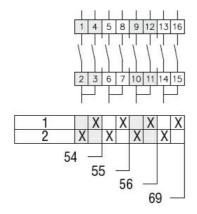
5



Drillings for 4 screws fixing (4V version).

Dimensions				L Number of elements																
Series	□A	С	D	ØD1	ØD2	E	□K	Ν	1	2	3	4	5	6	7	8	9	10	11	12
GF10	30	24	29	9	3.2	18.5	-	Ø5	40	52	64	76	88	100	112	124	-	-	-	-
GF20	48	39.5	36	12	5	26.5	36	□6	44	57.5	71	84.5	98	111.5	125	138.5	152	165.5	179	192.5

Wiring diagrams



Certifications and compliance

Compliance

Compliance		
	CSA C22.2 n° 14	
	IEC/EN/BS 60947-1	
	IEC/EN/BS 60947-3	
	IEC/EN/BS 60947-5-1	
	UL60947-4-1	
Certificates		
	cULus	
	EAC	
ETIM classification	n	
		EC001029 -
ETIM 8.0		Selector switch,

Selector switch, complete

ENERGY AND AUTOMATION