



ROTARY CAM SWITCH GF SERIES, MULTI-STEP 0-1-2-3-4, 1 POLE 10A, FOR FRONT MOUNTING WITH BLACK HANDLE, FRONT PLATE 30X30MM

Product designation Product type designation			Rotary cam switches GF10
General characteristics			01 10
Switching diagram			109 - Multi-step 0-1-2-3-4 1 pole
N° of elements			2
Mounting form			U - Front mounting with black handle
Contact characteristics			
Rated insulation voltage Ui			
	IEC/EN	V	480
Rated impulse withstand voltage Uimp	UL/CSA	V kV	240 4
Conventional free air thermal current Ith		K V	
Conventional need all thermal current filt	IEC/EN	Α	10
	UL/CSA	Α	10
Rated operational voltage		V	480
Rated operational impulse voltage		kV	4
Maximum fuse size for short-circuit protection In (gG)			
	10kA	A	16
Rated short time current lcw	,		050
Conductivity	1s	kA	250 10/5 mA/V
Operational current le IEC/EN			10/5 IIIA/ V
AC1/AC21A			
1.6 17.162 17.1		Α	10
AC15			
	110V	Α	5
	220/230V	Α	3
	380/400V	A	2
Rated operational power in AC			
Three-phase AC-3	220/230V	kW	1.5
	380/440V	kW	2.2
Single-phase AC-3	200, 1101		
~ 1	110V	kW	0.3
	220/230V	kW	0.55
	380/440V	kW	0.75
Three-phase AC23A	000/000		4.0
	220/230V	kW	1.8
Single-phase AC23A	380/440V	kW	3
Single-phase A023A	110V	kW	0.7
	220/230V	kW	0.75
	380/440V	kW	1.1
Rated operational current in DC			
DC21A			
	48V	Α	10
	60V	A	7
	110V 220V	A A	2 0.7
	2200		0.7



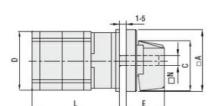


ROTARY CAM SWITCH GF SERIES, MULTI-STEP 0-1-2-3-4, 1 POLE 10A, FOR FRONT MOUNTING WITH BLACK HANDLE, FRONT PLATE 30X30MM

		440V	Α	0.2
	DC13	770 V		0.2
	5010	24V	Α	3
		48V	Α	3
		60V	A	2
		110V	Α	1
		220V	Α	0.3
		440V	A	0.1
Power dissipation			W	0.4
Mechanical features				.
Terminals screw				2.5M
Tightening torque for to	erminals max		Nm	0.4
Conductor size				
0 0	AWG - Rigid cable			
	7.11.0 Taga sabis	min	AWG	20
		Max	AWG	14
	AWG - Flexible cable			
		min	AWG	20
		Max	AWG	14
	Conductor size (IEC) - Flexible cable			
	2011audio1 0120 (120) 1 10/110/0 042/0	min	mm²	0.5
		Max	mm²	1.5
	Conductor size (IEC) - Rigid cable			
		min	mm²	0.5
		Max	mm²	1.5
Mechanical life			cycles	1x10 ⁶
UL technical data			.,	
Motor power for direct	-on-line control			
'	for three-phase motor			
		240V	HP	2
	for single-phase motor			
	3 1 3 1	240V	HP	0.75
Ambient conditions				
Temperature				
•	Operating temperature			
	1 0 1 1 2 2 2 2	min	°C	-25
		max	°C	+55
	Storage temperature			
		min	°C	-40
		max	°C	+70
Resistance & Protection	on			
Frontal IP degree				IP40
Terminals IP degree				IP20
Dimensions				

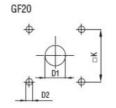


ROTARY CAM SWITCH GF SERIES, MULTI-STEP 0-1-2-3-4, 1 POLE 10A, FOR FRONT MOUNTING WITH BLACK HANDLE, FRONT PLATE 30X30MM





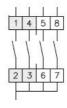




Drillings for 4 screws fixing (4V version).

Corios	Series Dimensions						L Number of elements													
Series	□A	С	D	ØD1	ØD2	Е	□K	N	1	2	3	4	5	6	7	8	9	10	11	12
GF10	30	24	29	9	3.2	18.5	-	Ø5	40	52	64	76	88	100	112	124	-	-	-	-
GF20	48	39.5	36	12	5	26.5	36	□6	44	57.5	71	84.5	98	111.5	125	138.5	152	165.5	179	192.5

Wiring diagrams



0				
1	X			
2			Χ	
3		X		
4				χ
		10	9	

Certifications and compliance

Compliance

CSA C22.2 n° 14

IEC/EN/BS 60947-1

IEC/EN/BS 60947-3

IEC/EN/BS 60947-5-1

UL60947-4-1

Certificates

cULus

EAC

ETIM classification

ETIM 8.0

EC001029 -Selector switch, complete