

ENCLOSED ROTARY CAM SWITCH 7GN SERIES, MULTI-STEP 1-2-3-4, 3 POLES 63A IN PLASTIC ENCLOSURE 125X175MM WITH BLACK HANDLE

Product designation			Enclosed rotary cam switch
Product type designation General characteristics			7GN63
Switching diagram			94 - Multi-step 1- 2-3-4 3 poles
N° of elements			6
Mounting form			P - Plastic enclosure with black handle
Contact characteristics			
Rated insulation voltage Ui			
	IEC/EN	V	690
Detect impulse withstead valters Llimp	UL/CSA	V	600
Rated impulse withstand voltage Uimp Conventional free air thermal current Ith		kV	6
Conventional nee all thermal current full	IEC/EN	Α	63
	UL/CSA	A	60
Rated operational voltage		V	480
Rated operational impulse voltage		kV	4
Maximum fuse size for short-circuit protection In (gG)			
	10kA	Α	63
	15kA	Α	63
	25kA	Α	63
	50kA	Α	63
Petrological control c	63kA	A	63
Rated short time current Icw	1s	kA	1600
Conductivity	13	NA.	10/5 mA/V
Operational current le IEC/EN			10/0 111/4 V
AC1/AC21A			
,,,,,,,,,,,,,,,,,,,,,,,,,,,,,,,,,,,,,,		Α	63
AC15			_
	110V	Α	32
	220/230V	Α	25
	380/400V	Α	15
	660/690V	Α	4
Rated operational power in AC			
Three-phase AC-3	000/0001/		44
	220/230V	kW	11
	380/440V 500/690V	kW kW	18.5 18.5
Single-phase AC-3	300/030 V	IX V	10.0
Single phase //C c	110V	kW	3.7
	220/230V	kW	6.5
	380/440V	kW	11.5
Three-phase AC23A			
	220/230V	kW	12.5
	380/440V	kW	30
- -	500/690V	kW	30
Single-phase AC23A			0.7
	110V	kW	3.7
	220/230V	kW	7.5



ENCLOSED ROTARY CAM SWITCH 7GN SERIES, MULTI-STEP 1-2-3-4, 3 POLES 63A IN PLASTIC ENCLOSURE 125X175MM WITH BLACK HANDLE

,		380/440V	kW	12.5
Rated operational cur				
	DC21A			
		48V	A	63
		60V	A	50
		110V	A	8
	DCCCA (nales in series)	220V	A	1
	DC23A (poles in series)	24V	Α	EO (1)
		48V	A	50 (1) 50 (2)
		60V	A	50 (2)
		110V	A	25 (3)
		220V	A	15 (4)
	DC13			(.)
		24V	Α	63
		48V	Α	40
		60V	Α	28
		110V	Α	3.3
Power dissipation			W	3.4
Mechanical features				
Terminals screw				M5
Tightening torque for t	terminals max		Nm	2
Conductor size				
	AWG - Rigid cable			
		min	AWG	14
		Max	AWG	6
	AWG - Flexible cable			
		min	AWG	14
		Max	AWG	8
	Conductor size (IEC) - Flexible cable			
		min	mm²	2.5
	0 1 ((150) B) (1 11	Max	mm²	10
	Conductor size (IEC) - Rigid cable	!		0.5
		min May	mm²	2.5
Mechanical life		Max	mm²	16 5×106
UL technical data			cycles	5x10 ⁶
Motor power for direct	t-on-line central			
wotor power for direct	for three-phase motor			
	for timee phase motor	120V	HP	7.5
		240V	HP	7.3 15
		480V	HP	25
		600V	HP	25
	for single-phase motor		• • • •	
	g.o pgooo.o.	120V	HP	3
		240V	HP	10
Ambient conditions				
Temperature				
•	Operating temperature			
	. •	min	°C	-25
		max	°C	+55
	Storage temperature			
	-	min	°C	-40
		max	°C	+70

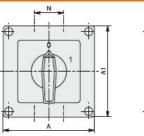
ENERGY AND AUTOMATION

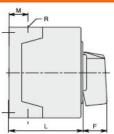
ENCLOSED ROTARY CAM SWITCH 7GN SERIES, MULTI-STEP 1-2-3-4, 3 POLES 63A IN PLASTIC ENCLOSURE 125X175MM WITH BLACK HANDLE

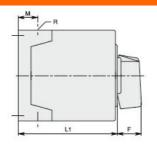
Resistance & Protection

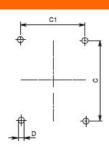
Frontal IP degree IP65
Terminals IP degree IP00

Dimensions



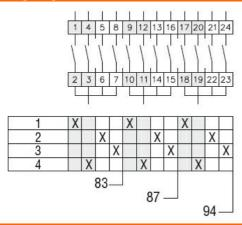






Series	Enclosure size	Number o	f elements	ents Dimensions							Cable	Protection			
		L	L1	Α	A1	C	C1	D	F	M	N	L	L1	entry	degree
7GN12	75x75	1-2	3 - 4												
7GN20]	1-2	3 - 4	75	75	50	64	4.5	19	14	28	57.5	79.8	4xPG13.5	IP65
7GN25		1	2-3												
7GN12	90x90	1 - 3	4 - 6												
7GN20		1-3	4 - 6	840	3000	555	252.50	9807030	46214	1500.00	5222		10000000	800000000000000000000000000000000000000	10000000
7GN25		1-2	3 - 4	90	90	79	63	4.5	25	19	30	71.3	98.3	4xPG16	IP65
7GN32		1-2	3 - 4												
7GN40		1	2-3												
7GN12	110x110	1-4	5 - 8												
7GN20		1-4	5 - 8												
7GN25		1-3	4 - 5	110	110	98.4	83	4.5	32	21	39.5	85.5	119.5	4xPG21	IP65
7GN32		1-3	4 - 5	110	110	30.4	00	7.0	02	21	00.0	00.0	113.5	TAI GET	11 00
7GN40		1-2	3 - 5												
7GN63		1-2	3 - 4												
7GN32	125x175	1 - 3	4 - 5												
7GN40		1 - 2	3 - 4	125	175	146	112	5.5	32	21	68	84.3	118.3	4xPG21	IP65
7GN63	1	1 - 2	3 - 4	120	175	140	112	0.0	02	21	00	04.0	110.0	2xPG11	11 00
7GN125		1	2												
7GN32	180x254	1 - 5	6-8												
7GN40	1	1 - 4	5 - 7	180	254	120	190	5.5	32	35	76	121	175	4xPG29	IP65
7GN63	1	1 - 3	4 - 6	100	204	120	130	0.0	J.	- 55	,,,	,21	,,,,	2xPG11	11 30
7GN125		1-2	3 - 4												

Wiring diagrams



Certifications and compliance

Compliance

IEC/EN/BS 60947-1

IEC/EN/BS 60947-3

IEC/EN/BS 60947-5-1

Certificates

EAC

ETIM classification



7GN6394P

ENCLOSED ROTARY CAM SWITCH 7GN SERIES, MULTI-STEP 1-2-3-4, 3 POLES 63A IN PLASTIC ENCLOSURE 125X175MM WITH BLACK HANDLE

ETIM 8.0

EC001029 -Selector switch, complete