



ENCLOSED ROTARY CAM SWITCH 7GN SERIES, MULTI-STEP 0-1-2-3, 3 POLES 63A IN PLASTIC ENCLOSURE 125X175MM WITH BLACK HANDLE

Product designation			Enclosed rotary cam switch
Product type designation General characteristics			7GN63
Switching diagram			136 - Multi-step 0-1-2-3 3 poles
N° of elements			5
Mounting form			P - Plastic enclosure with black handle
Contact characteristics			
Rated insulation voltage Ui			
	IEC/EN	V	690
Detect impulse withstead valtage Himp	UL/CSA	V	600
Rated impulse withstand voltage Uimp Conventional free air thermal current Ith		kV	6
Conventional nee all thermal current till	IEC/EN	Α	63
	UL/CSA	A	60
Rated operational voltage		V	480
Rated operational impulse voltage		kV	4
Maximum fuse size for short-circuit protection In (gG)			
	10kA	Α	63
	15kA	Α	63
	25kA	Α	63
	50kA	Α	63
Patrick at Secretary 11	63kA	A	63
Rated short time current Icw	10	kA	1600
Conductivity	1s	KA	10/5 mA/V
Operational current le IEC/EN			10/3 111/4/ V
AC1/AC21A			
7.0 11/1.02 17.1		Α	63
AC15			
	110V	Α	32
	220/230V	Α	25
	380/400V	Α	15
	660/690V	Α	4
Rated operational power in AC			
Three-phase AC-3	000/0001	1 147	44
	220/230V	kW	11
	380/440V 500/690V	kW kW	18.5 18.5
Single-phase AC-3	300/090 V	KVV	10.5
Single phase Ao 3	110V	kW	3.7
	220/230V	kW	6.5
	380/440V	kW	11.5
Three-phase AC23A			
•	220/230V	kW	12.5
	380/440V	kW	30
	500/690V	kW	30
Single-phase AC23A		,	
	110V	kW	3.7
	220/230V	kW	7.5



ENCLOSED ROTARY CAM SWITCH 7GN SERIES, MULTI-STEP 0-1-2-3, 3 POLES 63A IN PLASTIC ENCLOSURE 125X175MM WITH BLACK HANDLE

		380/440V	kW	12.5
Rated operational cu				
	DC21A	4014		
		48V 60V	A	63
		110V	A A	50 8
		220V	A	1
	DC23A (poles in series)	2201		'
	u sa	24V	Α	50 (1)
		48V	Α	50 (2)
		60V	Α	50 (3)
		110V	Α	25 (3)
	·	220V	A	15 (4)
	DC13			
		24V	A	63
		48V 60V	A A	40 28
		110V	A	3.3
Power dissipation		1100	W	3.4
Mechanical features				J
Terminals screw				M5
Tightening torque for	terminals max		Nm	2
Conductor size				
	AWG - Rigid cable			
		min	AWG	14
		Max	AWG	6
	AWG - Flexible cable		414/0	4.4
		min Max	AWG AWG	14 8
	Conductor size (IEC) - Flexible cable	IVIAX	AWG	0
	Conductor Size (IEO) Trickible cable	min	mm²	2.5
		Max	mm²	10
	Conductor size (IEC) - Rigid cable			
		min	mm²	2.5
		Max	mm²	16
Mechanical life			cycles	5x10 ⁶
UL technical data				
Motor power for direct				
	for three-phase motor	120V	HP	7.5
		240V	HP	7.5 15
		480V	HP	25
		600V	HP	25
	for single-phase motor			
	- -	120V	HP	3
		240V	HP	10
Ambient conditions				
Temperature				
	Operating temperature		00	05
		min	°C	-25 -55
	Storage temperature	max	C	+55
	Storage temperature	min	°C	-40
		max	°C	+70
		max		

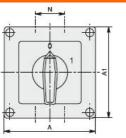
ENERGY AND AUTOMATION

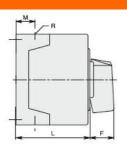
ENCLOSED ROTARY CAM SWITCH 7GN SERIES, MULTI-STEP 0-1-2-3, 3 POLES 63A IN PLASTIC ENCLOSURE 125X175MM WITH BLACK HANDLE

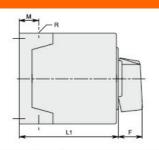
Resistance & Protection

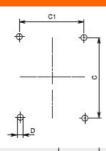
Frontal IP degree IP65
Terminals IP degree IP00

Dimensions



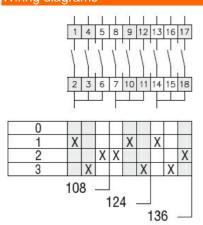






Series En	Enclosure	Number o	f elements	Dimensions							Cable	Protection			
	size	L	L1	Α	A1	C	C1	D	F	M	N	L	L1	entry	degree
7GN12	75x75	1-2	3 - 4												
7GN20		1-2	3 - 4	75	75	50	64	4.5	19	14	28	57.5	79.8	4xPG13.5	IP65
7GN25		1	2-3												
7GN12	90x90	1-3	4 - 6												
7GN20		1-3	4 - 6		1000	0000	10000	9800000	46250	10000	1000		1000000	2000 1211 2010 2010	1000000000
7GN25		1-2	3 - 4	90	90	79	63	4.5	25	19	30	71.3	98.3	4xPG16	IP65
7GN32		1 - 2	3 - 4												
7GN40		1	2-3												
7GN12	110x110	1-4	5 - 8												
7GN20		1-4	5 - 8												
7GN25		1-3	4 - 5	110	110	98.4	83	4.5	32	21	39.5	85.5	119.5	4xPG21	IP65
7GN32		1-3	4 - 5	110	110	30.4	00	7.0	02	"	00.0	00.0	113.5	TAIGET	11 00
7GN40		1-2	3 - 5												
7GN63		1-2	3 - 4												
7GN32	125x175	1 - 3	4 - 5												101
7GN40		1 - 2	3 - 4	125	175	146	112	5.5	32	21	68	84.3	118.3	4xPG21	IP65
7GN63		1 - 2	3 - 4	120	173	140	112	0.0	32	21	00	04.0	110.5	2xPG11	11 00
7GN125		1	2												
7GN32	180x254	1 - 5	6-8												
7GN40	1	1 - 4	5 - 7	180	254	120	190	5.5	32	35	76	121	175	4xPG29	IP65
7GN63	1	1 - 3	4 - 6	100	234	120	130	0.0	52	33	10	121	1/3	2xPG11	11 00
7GN125		1 - 2	3 - 4												

Wiring diagrams



Certifications and compliance

Compliance

IEC/EN/BS 60947-1

IEC/EN/BS 60947-3

IEC/EN/BS 60947-5-1

Certificates

EAC

ETIM classification



7GN63136P

ENCLOSED ROTARY CAM SWITCH 7GN SERIES, MULTI-STEP 0-1-2-3, 3 POLES 63A IN PLASTIC ENCLOSURE 125X175MM WITH BLACK HANDLE

ETIM 8.0

EC001029 -Selector switch, complete