

7GN6307P25

electric ENCLOSED ROTARY CAM SWITCH 7GN SERIES, ON-OFF SWITCH 3 POLES 63A IN PLASTIC ENCLOSURE 125X175MM WITH RED/YELLOW HANDLE **ENERGY AND AUTOMATION**

Product designation Product type designation	on			Enclosed rotary cam switch 7GN63
General characteristics				
Switching diagram				07 - ON/OFF switch 3 poles
N° of elements				2
Mounting form				P25 - Plastic enclosure with red/yellow handle
Contact characteristics				
Rated insulation voltage	e Ui			
		IEC/EN UL/CSA	690 600	
Rated impulse withstar	nd voltage Uimp		V kV	6
Conventional free air th				
		IEC/EN	Α	63
		UL/CSA	Α	60
Rated operational volta	ige		V	480
Rated operational impu	ılse voltage		kV	4
Maximum fuse size for	short-circuit protection In (gG)			
		10kA	Α	63
		15kA	Α	63
		25kA	Α	63
		50kA	Α	63
<u></u>		63kA	Α	63
Rated short time currer	nt ICW	10	IzΛ	1600
Conductivity		1s	kA	1600 10/5 mA/V
Conductivity Operational current le	IEC/EN			10/5 IIIA/ V
Operational current le	AC1/AC21A			
	NO I/NOZIA		Α	63
	AC15			
	,,,,,,,,,,,,,,,,,,,,,,,,,,,,,,,,,,,,,,,	110V	Α	32
		220/230V	Α	25
		380/400V	Α	15
		660/690V	Α	4
Rated operational power	er in AC			
	Three-phase AC-3			
		220/230V	kW	11
		380/440V	kW	18.5
		500/690V	kW	18.5
	Single-phase AC-3			
		110V	kW	3.7
		220/230V	kW	6.5
		380/440V	kW	11.5
	Three-phase AC23A	000/0001	1.3.57	40.5
		220/230V	kW	12.5
		380/440V	kW kW	30 30
	Single-phase AC23A	500/690V	r.vv	30
	Single-phase ACZSA	110V	kW	3.7
		220/230V	kW	7.5
		220,200 V		



7GN6307P25

electric ENCLOSED ROTARY CAM SWITCH 7GN SERIES, ON-OFF SWITCH 3 POLES 63A IN PLASTIC ENCLOSURE 125X175MM WITH RED/YELLOW HANDLE **ENERGY AND AUTOMATION**

		380/440V	kW	12.5
Rated operational cur				
	DC21A	4014		
		48V	A	63
		60V 110V	A A	50 8
		220V	A	1
	DC23A (poles in series)	2201	7,	'
	· · (P - · · · · · · · · · · ·)	24V	Α	50 (1)
		48V	Α	50 (2)
		60V	Α	50 (3)
		110V	Α	25 (3)
		220V	Α	15 (4)
	DC13			
		24V	Α	63
		48V	A	40
		60V	A	28
Dower dissination		110V	A W	3.3
Power dissipation Mechanical features			VV	ა.4
Terminals screw				M5
Tightening torque for	terminals max		Nm	2
Conductor size	terrimae max			
00.1440.01 0.20	AWG - Rigid cable			
	3	min	AWG	14
		Max	AWG	6
	AWG - Flexible cable			
		min	AWG	14
		Max	AWG	8
	Conductor size (IEC) - Flexible cable			
		min	mm²	2.5
	O (IFO) . Divide all la	Max	mm²	10
	Conductor size (IEC) - Rigid cable		· 2	2.5
		min Max	mm² mm²	2.5 16
Mechanical life		IVIAX	cycles	5x10 ⁶
UL technical data			Cycles	3X10
Motor power for direc	t-on-line control			
	for three-phase motor			
	·	120V	HP	7.5
		240V	HP	15
		480V	HP	25
		600V	HP	25
	for single-phase motor			
		120V	HP	3
A pobi onto a dition		240V	HP	10
Ambient conditions Temporature				
Temperature	Operating temperature			
	Operating temperature	min	°C	-25
		max	°C	-25 +55
	Storage temperature	ших		
	2.3.ago tomporataro	min	°C	-40
		max	°C	+70



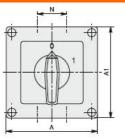
electric ENCLOSED ROTARY CAM SWITCH 7GN SERIES, ON-OFF SWITCH 3 POLES 63A IN PLASTIC ENCLOSURE 125X175MM WITH RED/YELLOW HANDLE

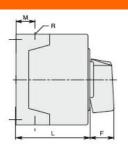
ENERGY AND AUTOMATION

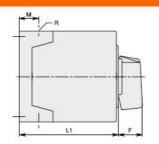
Resistance & Protection

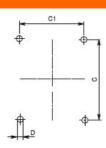
Frontal IP degree IP65
Terminals IP degree IP00

Dimensions



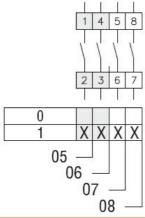






	Enclosure	Number o	f elements	Dimensions							Cable	Protection			
	size	L	L1	Α	A1	C	C1	D	F	M	N	L	L1	entry	degree
7GN12	75x75	1-2	3 - 4												
7GN20		1-2	3 - 4	75	75	50	64	4.5	19	14	28	57.5	79.8	4xPG13.5	IP65
7GN25		1	2-3												
7GN12	90x90	1-3	4 - 6												
7GN20		1-3	4 - 6		1000	0000	10000	9800000	46250	10000	1000		1000000	200 12 12 12 12 12 12 12	1000000000
7GN25		1-2	3 - 4	90	90	79	63	4.5	25	19	30	71.3	98.3	4xPG16	IP65
7GN32		1 - 2	3 - 4												
7GN40		1	2-3												
7GN12	110x110	1-4	5 - 8												
7GN20		1-4	5 - 8												
7GN25		1-3	4 - 5	110	110	98.4	83	4.5	32	21	39.5	85.5	119.5	4xPG21	IP65
7GN32		1-3	4 - 5	110	110	30.4	00	7.0	02	"	00.0	00.0	113.5	TAIGET	11 00
7GN40		1-2	3 - 5												
7GN63		1-2	3 - 4												
7GN32	125x175	1 - 3	4 - 5												191
7GN40		1 - 2	3 - 4	125	175	146	112	5.5	32	21	68	84.3	118.3	4xPG21	IP65
7GN63		1 - 2	3 - 4	120	173	140	112	0.0	32	21	00	04.0	110.5	2xPG11	11 00
7GN125		1	2												
7GN32	180x254	1 - 5	6-8												
7GN40	1	1 - 4	5 - 7	180	254	120	190	5.5	32	35	76	121	175	4xPG29	IP65
7GN63	1	1 - 3	4 - 6	100	234	120	130	0.0	52	33	10	121	1/3	2xPG11	11 00
7GN125		1 - 2	3 - 4												

Wiring diagrams



Certifications and compliance

Compliance

IEC/EN/BS 60947-1

IEC/EN/BS 60947-3

IEC/EN/BS 60947-5-1

Certificates

EAC

ETIM classification





electric ENCLOSED ROTARY CAM SWITCH 7GN SERIES, ON-OFF SWITCH 3 POLES 63A IN PLASTIC ENCLOSURE 125X175MM WITH RED/YELLOW HANDLE

ENERGY AND AUTOMATION

ETIM 8.0

EC001029 -Selector switch, complete