



ENCLOSED ROTARY CAM SWITCH 7GN SERIES, MULTI-STEP 1-2-3-4, 2 POLES 40A IN PLASTIC ENCLOSURE 110X110MM WITH BLACK HANDLE

Product designation				Enclosed rotary cam switch
Product type designation General characteristics				7GN40
Switching diagram				87 - Multi-step 1- 2-3-4 2 poles
N° of elements				4
Mounting form				P - Plastic enclosure with black handle
Contact characteristics				
Rated insulation voltage Ui				
		IEC/EN	V	690
		UL/CSA	V	600
Rated impulse withstand vo			kV	6
Conventional free air therma	al current Ith	150/51		4.0
		IEC/EN	A	40
Dated anarational valtage		UL/CSA	A V	50
Rated operational voltage	voltage		kV	480
Rated operational impulse value Maximum fuse size for short			KV	4
Maximum ruse size for shor	t-circuit protection in (gg)	10kA	Α	40
		15kA	A	40
		25kA	A	40
		50kA	Α	40
		63kA	Α	40
Rated short time current Icv	ı			
		1s	kA	1000
Conductivity				10/5 mA/V
Operational current le IEC/E	N			_
AC	1/AC21A			
			Α	40
AC	15			
		110V	Α	25
		220/230V	Α	22
		380/400V	Α	12
		660/690V	Α	2
Rated operational power in				
Ihr	ee-phase AC-3	000/0001/		•
		220/230V	kW	8
		380/440V 500/690V	kW kW	15
Sin	gle-phase AC-3	300/090V	KVV	15
Sili	gie-priase AC-3	110V	kW	3
		220/230V	kW	6.5
		380/440V	kW	8
 Thr	ee-phase AC23A	333, 1.10 V		
****		220/230V	kW	8
		380/440V	kW	18.5
		500/690V	kW	22
Sin	gle-phase AC23A			_
		110V	kW	3
		220/230V	kW	6



ENCLOSED ROTARY CAM SWITCH 7GN SERIES, MULTI-STEP 1-2-3-4, 2 POLES 40A IN PLASTIC ENCLOSURE 110X110MM WITH BLACK HANDLE

		380/440V	kW	11
Rated operational cur	rent in DC			
	DC21A			
		48V	Α	40
		60V	Α	40
		110V	A	6
	B0004 (1 : : :)	220V	Α	0.9
	DC23A (poles in series)	241/	۸	40 (4)
		24V 48V	A A	40 (1)
		60V	A	40 (2) 40 (3)
		110V	A	20 (3)
		220V	A	12 (4)
	DC13	2201	, ,	12 (1)
	5010	24V	Α	40
		48V	A	32
		60V	Α	16
		110V	Α	3
Power dissipation			W	2.0
Mechanical features				
Terminals screw				M4
Tightening torque for	terminals max		Nm	1.2
Conductor size				
	AWG - Rigid cable			
		min	AWG	16
		Max	AWG	8
	AWG - Flexible cable			
		min	AWG	16
		Max	AWG	10
	Conductor size (IEC) - Flexible cable			
		min	mm²	1.5
	0 1 1 1 (150) 5: :1 11	Max	mm²	6
	Conductor size (IEC) - Rigid cable	!		4.5
		min Mov	mm²	1.5
Mechanical life		Max	mm²	10 5x10 ⁶
UL technical data			cycles	5X IU*
Motor power for direc	t-on-line control			
wotor power for direc	for three-phase motor			
	.s. thoo phase motor	120V	HP	5
		240V	HP	10
		480V	HP	20
		600V	HP	20
	for single-phase motor			
	•	120V	HP	2
		240V	HP	5
Ambient conditions				
Temperature				
	Operating temperature			
		min	°C	-25
		max	°C	+55
	Storage temperature			
		min	°C	-40
		max	°C	+70

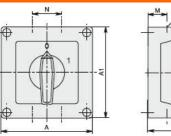
ENERGY AND AUTOMATION

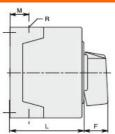
ENCLOSED ROTARY CAM SWITCH 7GN SERIES, MULTI-STEP 1-2-3-4, 2 POLES 40A IN PLASTIC ENCLOSURE 110X110MM WITH BLACK HANDLE

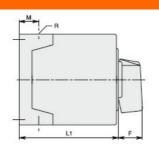
Resistance & Protection

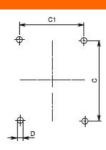
Frontal IP degree IP65
Terminals IP degree IP00

Dimensions



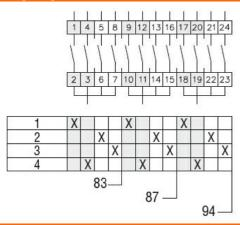






Series E	Enclosure	Number o	f elements		Dimensions							Cable	Protection		
	size	L	L1	Α	A1	C	C1	D	F	M	N	L	L1	entry	degree
7GN12	75x75	1-2	3 - 4												
7GN20]	1-2	3 - 4	75	75	50	64	4.5	19	14	28	57.5	79.8	4xPG13.5	IP65
7GN25		1	2-3												
7GN12	90x90	1 - 3	4 - 6												
7GN20		1-3	4 - 6	840	3000	555	252.50	9807030	46214	150000	5222		10000000	800000000000000000000000000000000000000	10000000
7GN25		1-2	3 - 4	90	90	79	63	4.5	25	19	30	71.3	98.3	4xPG16	IP65
7GN32		1-2	3 - 4												
7GN40		1	2-3												
7GN12	110x110	1-4	5 - 8												
7GN20		1-4	5 - 8												
7GN25		1-3	4 - 5	110	110	98.4	83	4.5	32	21	39.5	85.5	119.5	4xPG21	IP65
7GN32		1-3	4 - 5	110	110	30.4	00	7.0	02	21	00.0	00.0	113.5	TAI GET	11 00
7GN40		1-2	3 - 5												
7GN63		1-2	3 - 4												
7GN32	125x175	1 - 3	4 - 5												
7GN40		1 - 2	3 - 4	125	175	146	112	5.5	32	21	68	84.3	118.3	4xPG21	IP65
7GN63	1	1 - 2	3 - 4	120	175	140	112	0.0	02	21	00	04.0	110.0	2xPG11	11 00
7GN125		1	2												
7GN32	180x254	1 - 5	6-8												
7GN40	1	1 - 4	5 - 7	180	254	120	190	5.5	32	35	76	121	175	4xPG29	IP65
7GN63	1	1 - 3	4 - 6	100	204	120	130	0.0	J.	- 55	,,,	,21	,,,,	2xPG11	11 30
7GN125		1-2	3 - 4												

Wiring diagrams



Certifications and compliance

Compliance

IEC/EN/BS 60947-1

IEC/EN/BS 60947-3

IEC/EN/BS 60947-5-1

Certificates

EAC

ETIM classification



7GN4087P

ENCLOSED ROTARY CAM SWITCH 7GN SERIES, MULTI-STEP 1-2-3-4, 2 POLES 40A IN PLASTIC ENCLOSURE 110X110MM WITH BLACK HANDLE

ETIM 8.0

EC001029 -Selector switch, complete