

ENCLOSED ROTARY CAM SWITCH 7GN SERIES, CHANGEOVER SWITCH WITHOUT 0, 3 POLES 40A IN PLASTIC ENCLOSURE 110X110MM WITH BLACK HANDLE

Product designation Product type designation			Enclosed rotary cam switch 7GN40
General characteristics			70140
Switching diagram			56 - Changeover switch without 0 3 poles
N° of elements			3
Mounting form			P - Plastic enclosure with black handle
Contact characteristics			
Rated insulation voltage Ui			
	IEC/EN	V	690
Data Para Jan 20 star Ladica a Pro-	UL/CSA	V	600
Rated impulse withstand voltage Uimp		kV	6
Conventional free air thermal current Ith	IEC/EN	۸	40
	UL/CSA	A A	40 50
Rated operational voltage	OL/C3A		480
Rated operational impulse voltage		kV	4
Maximum fuse size for short-circuit protection In (gG)			· · · · · · · · · · · · · · · · · · ·
(ge)	10kA	Α	40
	15kA	Α	40
	25kA	Α	40
	50kA	Α	40
	63kA	Α	40
Rated short time current lcw			_
	1s	kA	1000
Conductivity			10/5 mA/V
Operational current le IEC/EN			
AC1/AC21A		_	
1045		A	40
AC15	440\/	۸	25
	110V 220/230V	A A	25 22
	380/400V	A	12
	660/690V	A	2
Rated operational power in AC	000/000 0		
Three-phase AC-3			
	220/230V	kW	8
	380/440V	kW	15
	500/690V	kW	15
Single-phase AC-3			
	110V	kW	3
	220/230V	kW	6.5
	380/440V	kW	8
Three-phase AC23A			
	220/230V	kW	8
	380/440V	kW	18.5
0: 1 1 1000	500/690V	kW	22
Single-phase AC23A	4401	1,147	2
	110V 220/230V	kW kW	3
	ZZU/Z3UV	V A A	6



ENCLOSED ROTARY CAM SWITCH 7GN SERIES, CHANGEOVER SWITCH WITHOUT 0, 3 POLES 40A IN PLASTIC ENCLOSURE 110X110MM WITH BLACK HANDLE

		380/440V	kW	11
Rated operational cur	rent in DC			
	DC21A			
		48V	Α	40
		60V	Α	40
		110V	Α	6
		220V	Α	0.9
	DC23A (poles in series)			
		24V	Α	40 (1)
		48V	Α	40 (2)
		60V	Α	40 (3)
		110V	Α	20 (3)
		220V	Α	12 (4)
	DC13			
		24V	Α	40
		48V	Α	32
		60V	Α	16
		110V	Α	3
Power dissipation			W	2.0
Mechanical features				
Terminals screw				M4
Tightening torque for t	terminals max		Nm	1.2
Conductor size				
	AWG - Rigid cable			
	-	min	AWG	16
		Max	AWG	8
	AWG - Flexible cable			
		min	AWG	16
		Max	AWG	10
	Conductor size (IEC) - Flexible cable			
	,	min	mm²	1.5
		Max	mm²	6
	Conductor size (IEC) - Rigid cable			
	3	min	mm²	1.5
		Max	mm²	10
Mechanical life		-	cycles	5x10 ⁶
UL technical data			.,	
Motor power for direct	t-on-line control			
2.2 2	for three-phase motor			
	and proses mese.	120V	HP	5
		240V	HP	10
		480V	HP	20
		600V	HP	20
	for single-phase motor		• • • •	
	ioi singio phase motor	120V	HP	2
		240V	HP	5
Ambient conditions		270 V		
Temperature				
Tomporataro	Operating temperature			
	Operating temperature	min	°C	-25
		max	°C	-25 +55
	Storago tomporaturo	IIIdX	U	TJJ
	Storage temperature	min	°C	-40
		min	°C	
		max		+70



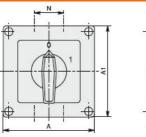
ENERGY AND AUTOMATION

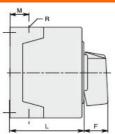
ENCLOSED ROTARY CAM SWITCH 7GN SERIES, CHANGEOVER SWITCH WITHOUT 0, 3
POLES 40A IN PLASTIC ENCLOSURE 110X110MM WITH BLACK HANDLE

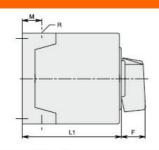
Resistance & Protection

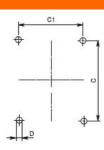
Frontal IP degree IP65
Terminals IP degree IP00

Dimensions



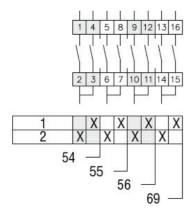






Series	Enclosure size	Number o	f elements	Dimensions					***	Cable	Protection				
		L	L1	Α	A1	C	C1	D	F	M	N	L	L1	entry	degree
7GN12	75x75	1-2	3 - 4												
7GN20		1-2	3 - 4	75	75	50	64	4.5	19	14	28	57.5	79.8	4xPG13.5	IP65
7GN25		1	2-3												
7GN12	90x90	1-3	4 - 6												
7GN20		1-3	4 - 6		1000	0000	10000	9800000	46250	10000	1000		1000000	200 12 12 12 12 12 12 12	1000000000
7GN25		1-2	3 - 4	90	90	79	63	4.5	25	19	30	71.3	98.3	4xPG16	IP65
7GN32		1 - 2	3 - 4												
7GN40		1	2-3												
7GN12	110x110	1-4	5 - 8												
7GN20		1-4	5 - 8												
7GN25		1-3	4 - 5	110	110	98.4	83	4.5	32	21	39.5	85.5	119.5	4xPG21	IP65
7GN32		1-3	4 - 5	110	110	30.4	00	7.0	02	"	00.0	00.0	113.5	TAIGET	11 00
7GN40		1-2	3 - 5												
7GN63		1-2	3 - 4												
7GN32	125x175	1 - 3	4 - 5												191
7GN40		1 - 2	3 - 4	125	175	146	112	5.5	32	21	68	84.3	118.3	4xPG21	IP65
7GN63		1 - 2	3 - 4	120	173	140	112	0.0	32	21	00	04.0	110.5	2xPG11	11 00
7GN125		1	2												
7GN32	180x254	1 - 5	6-8												
7GN40	1	1 - 4	5 - 7	180	254	120	190	5.5	32	35	76	121	175	4xPG29	IP65
7GN63	1	1 - 3	4 - 6	100	234	120	130	0.0	52	33	10	121	1/3	2xPG11	11 00
7GN125		1 - 2	3 - 4												

Wiring diagrams



Certifications and compliance

Compliance

IEC/EN/BS 60947-1

IEC/EN/BS 60947-3

IEC/EN/BS 60947-5-1

Certificates

EAC

ETIM classification



7GN4056P

ENCLOSED ROTARY CAM SWITCH 7GN SERIES, CHANGEOVER SWITCH WITHOUT 0, 3 POLES 40A IN PLASTIC ENCLOSURE 110X110MM WITH BLACK HANDLE

ETIM 8.0

EC001029 -Selector switch, complete