

ENCLOSED ROTARY CAM SWITCH 7GN SERIES, CHANGEOVER SWITCH WITHOUT 0, 2 POLES 40A IN PLASTIC ENCLOSURE 110X110MM WITH BLACK HANDLE

Donadoust designation				Enclosed rotary
Product designation				cam switch
Product type designati				7GN40
General characteristics				
Switching diagram				55 - Changeover switch without 0 2 poles
N° of elements				2
				P - Plastic
Mounting form				enclosure with black handle
Contact characteristics	6			
Rated insulation voltag	e Ui			
		IEC/EN	V	690
		UL/CSA	V	600
Rated impulse withstar			kV	6
Conventional free air th	nermal current Ith			
		IEC/EN	Α	40
		UL/CSA	Α	50
Rated operational volta	age		V	480
Rated operational impo	ulse voltage		kV	4
Maximum fuse size for	short-circuit protection In (gG)			
		10kA	Α	40
		15kA	Α	40
		25kA	Α	40
		50kA	Α	40
		63kA	Α	40
Rated short time curre	nt Icw			
		1s	kA	1000
Conductivity				10/5 mA/V
Operational current le				
	AC1/AC21A			
			A	40
	AC15			
		110V	Α	25
		220/230V	Α	22
		380/400V	Α	12
		660/690V	Α	2
Rated operational pow				
	Three-phase AC-3			
		220/230V	kW	8
		380/440V	kW	15
	0.1.1.2.2	500/690V	kW	15
	Single-phase AC-3			
		110V	kW	3
		220/230V	kW	6.5
	TI	380/440V	kW	8
	Three-phase AC23A	000/0001	1.147	0
		220/230V	kW	8
		380/440V	kW	18.5
	Cingle phase ACCCA	500/690V	kW	22
	Single-phase AC23A	440\/	[2] [4]	2
		110V 220/230V	kW kW	3 6
		ZZU/Z3UV	IV V V	U



ENCLOSED ROTARY CAM SWITCH 7GN SERIES, CHANGEOVER SWITCH WITHOUT 0, 2 POLES 40A IN PLASTIC ENCLOSURE 110X110MM WITH BLACK HANDLE

		380/440V	kW	11
Rated operational curr	rent in DC			
	DC21A			
		48V	Α	40
		60V	Α	40
		110V	Α	6
		220V	Α	0.9
	DC23A (poles in series)	2.07	_	10 (1)
		24V	A	40 (1)
		48V	A	40 (2)
		60V	A	40 (3)
		110V 220V	A	20 (3)
	DC13	2201	A	12 (4)
	DC13	24V	۸	40
		24 V 48 V	A A	40 32
		60V	A	16
		110V	A	3
Power dissipation		1100	W	2.0
Mechanical features			V V	<u></u>
Terminals screw				M4
Tightening torque for t	erminals max		Nm	1.2
Conductor size				
00.1.440.10.10.10.10	AWG - Rigid cable			
	7.11.5 Tagle basis	min	AWG	16
		Max	AWG	8
	AWG - Flexible cable			
		min	AWG	16
		Max	AWG	10
	Conductor size (IEC) - Flexible cable			_
	,	min	mm²	1.5
		Max	mm²	6
	Conductor size (IEC) - Rigid cable			
		min	mm²	1.5
		Max	mm²	10
Mechanical life			cycles	5x10 ⁶
UL technical data				
Motor power for direct				
	for three-phase motor			
		120V	HP	5
		240V	HP	10
		480V	HP	20
		600V	HP	20
	for single-phase motor			_
		120V	HP	2
A colling to		240V	HP	5
Ambient conditions				
Temperature				
	Operating temperature		°C	0.F
		min	°C	-25 - 5
	Characte to manage to mana	max	°C	+55
	Storage temperature	!	°C	40
		min	°C	-40 -70
		max		+70

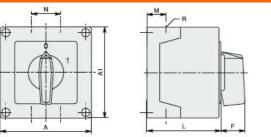
ENERGY AND AUTOMATION

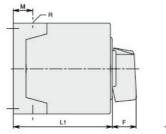
ENCLOSED ROTARY CAM SWITCH 7GN SERIES, CHANGEOVER SWITCH WITHOUT 0, 2
POLES 40A IN PLASTIC ENCLOSURE 110X110MM WITH BLACK HANDLE

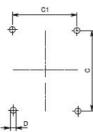
Resistance & Protection

Frontal IP degree IP65
Terminals IP degree IP00

Dimensions

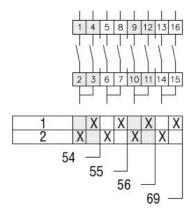






	Enclosure	Number of elements Dimensions							Cable	Protection					
	size	L	L1	Α	A1	C	C1	D	F	M	N	L	L1	entry	degree
7GN12	75x75	1-2	3 - 4												
7GN20]	1-2	3 - 4	75	75	50	64	4.5	19	14	28	57.5	79.8	4xPG13.5	IP65
7GN25		1	2-3												
7GN12	90x90	1 - 3	4 - 6												
7GN20		1-3	4 - 6	840	3000	555	252.50	9807030	46214	150000	5222		10000000	800 (2004)	10000000
7GN25		1-2	3 - 4	90	90	79	63	4.5	25	19	30	71.3	98.3	4xPG16	IP65
7GN32		1-2	3 - 4												
7GN40		1	2-3												
7GN12	110x110	1-4	5 - 8												
7GN20		1-4	5 - 8												
7GN25		1-3	4 - 5	110	110	98.4	83	4.5	32	21	39.5	85.5	119.5	4xPG21	IP65
7GN32		1-3	4 - 5	110	110	30.4	00	7.0	02	21	00.0	00.0	113.5	TAI GET	11 00
7GN40		1-2	3 - 5												
7GN63		1-2	3 - 4												
7GN32	125x175	1 - 3	4 - 5												
7GN40		1 - 2	3 - 4	125	175	146	112	5.5	32	21	68	84.3	118.3	4xPG21	IP65
7GN63	1	1 - 2	3 - 4	120	175	140	112	0.0	02	21	00	04.0	110.0	2xPG11	11 00
7GN125		1	2												
7GN32	180x254	1 - 5	6-8												
7GN40	1	1 - 4	5 - 7	180	254	120	190	5.5	32	35	76	121	175	4xPG29	IP65
7GN63	1	1 - 3	4 - 6	100	204	120	130	0.0	J.	- 55	,,,	,21	,,,,	2xPG11	11 30
7GN125		1-2	3 - 4												

Wiring diagrams



Certifications and compliance

Compliance

IEC/EN/BS 60947-1

IEC/EN/BS 60947-3

IEC/EN/BS 60947-5-1

Certificates

EAC

ETIM classification



7GN4055P

ENCLOSED ROTARY CAM SWITCH 7GN SERIES, CHANGEOVER SWITCH WITHOUT 0, 2 POLES 40A IN PLASTIC ENCLOSURE 110X110MM WITH BLACK HANDLE

ETIM 8.0

EC001029 -Selector switch, complete