

# ENCLOSED ROTARY CAM SWITCH 7GN SERIES, MULTI-STEP 1-2-3, 1 POLE 32A IN PLASTIC ENCLOSURE 90X90MM WITH BLACK HANDLE

**Enclosed rotary** Product designation cam switch 7GN32 Product type designation General characteristics 82 - Multi-step 1-Switching diagram 2-3 1 pole N° of elements 2 P - Plastic Mounting form enclosure with black handle Contact characteristics Rated insulation voltage Ui IEC/EN 690 V **UL/CSA** V 600 Rated impulse withstand voltage Uimp kV 6 Conventional free air thermal current Ith IEC/EN Α 32 UL/CSA Α 40 Rated operational voltage 480 Rated operational impulse voltage kV 4 Maximum fuse size for short-circuit protection In (gG) 10kA Α 32 15kA Α 32 25kA Α 32 50kA Α 32 Rated short time current Icw kΑ 800 1s 10/5 mA/V Conductivity Operational current le IEC/EN AC1/AC21A Α 32 AC15 Α 25 110V 220/230V Α 20 380/400V Α 10 660/690V Α 2 Rated operational power in AC Three-phase AC-3 220/230V kW 7.5 380/440V kW 11 500/690V kW 11 Single-phase AC-3 2.2 110V kW 220/230V kW 4 6.5 380/440V kW Three-phase AC23A 220/230V kW 8 380/440V kW 15 500/690V kW 18.5 Single-phase AC23A kW 2.2 110V 220/230V kW 4 380/440V kW 7.5

# electric ENCLOSED ROTARY CAM SWITCH 7GN SERIES, MULTI-STEP 1-2-3, 1 POLE 32A IN PLASTIC ENCLOSURE 90X90MM WITH BLACK HANDLE

Rated operational current in DC DC21A 48V Α 32 32 60V Α 110V 6 Α 220V 0.9 DC23A (poles in series) 24V Α 32 (1) 48V Α 32 (2) 60V Α 32 (3) 110V 15 (3) 220V 12 (4) Α DC13 24V Α 32 48V 25 Α 60V Α 16 110V 3 220V 0.5 Α Power dissipation W 1.5 Mechanical features Terminals screw M4 Tightening torque for terminals max 1.2 Nm Conductor size AWG - Rigid cable **AWG** min 16 **AWG** 8 Max AWG - Flexible cable min **AWG** 16 **AWG** Max 10 Conductor size (IEC) - Flexible cable min mm<sup>2</sup> 1.5 Max mm<sup>2</sup> 4 Conductor size (IEC) - Rigid cable mm² 1.5 min mm² 6 Max Mechanical life 5x106 cycles UL technical data Motor power for direct-on-line control for three-phase motor 120V HP 5 240V HP 10 480V HP 15 600V HP 15 for single-phase motor 120V HP 2 5 240V HP Ambient conditions Temperature Operating temperature °C min -25 °C +55 max Storage temperature °C min -40 °C +70 max



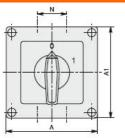
electric ENCLOSED ROTARY CAM SWITCH 7GN SERIES, MULTI-STEP 1-2-3, 1 POLE 32A IN PLASTIC ENCLOSURE 90X90MM WITH BLACK HANDLE

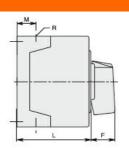
ENERGY AND AUTOMATION

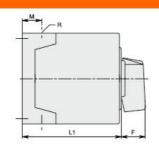
### Resistance & Protection

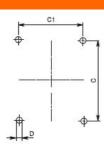
Frontal IP degree IP65
Terminals IP degree IP00

#### Dimensions



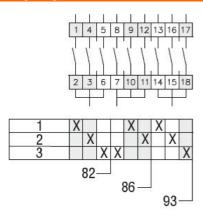






Series	Enclosure size	Number of elements		Dimensions										Cable	Protection
		L	L1	Α	A1	C	C1	D	F	M	N	L	L1	entry	degree
7GN12	75x75	1-2	3 - 4	75	75	50	64	4.5	19	14	28	57.5	79.8	4xPG13.5	IP65
7GN20		1-2	3 - 4												
7GN25		1	2-3												
7GN12	90x90	1-3	4 - 6												
7GN20		1-3	4 - 6	90	90	79	63	4.5	25	19	30	71.3	98.3	4xPG16	IP65
7GN25		1-2	3 - 4												
7GN32		1 - 2	3 - 4												
7GN40		1	2-3												
7GN12	110x110	1-4	5 - 8												
7GN20		1-4	5 - 8	110	110	98.4	83	4.5	32	21	39.5	85.5	119.5	4xPG21	IP65
7GN25		1-3	4 - 5												
7GN32		1-3	4 - 5												
7GN40		1-2	3 - 5												
7GN63		1-2	3 - 4												
7GN32	125x175	1 - 3	4 - 5												191
7GN40		1 - 2	3 - 4	125	175	146	112	5.5	32	21	68	84.3	118.3	4xPG21	IP65
7GN63		1 - 2	3 - 4	120	173	140	112	0.0	32	21	00	04.0	110.5	2xPG11	11 00
7GN125		1	2												
7GN32	180x254	1 - 5	6-8												
7GN40		1 - 4	5 - 7	180	254	120	190	5.5	32	35	76	121	175	4xPG29	IP65
7GN63	1	1 - 3	4 - 6	100	234	120	130	0.0	52	33	10	121	1/3	2xPG11	11 00
7GN125		1 - 2	3 - 4												

### Wiring diagrams



### Certifications and compliance

#### Compliance

IEC/EN/BS 60947-1

IEC/EN/BS 60947-3

IEC/EN/BS 60947-5-1

#### Certificates

**EAC** 

## ETIM classification

**ETIM 8.0** 

EC001029 -Selector switch, complete





**electric** ENCLOSED ROTARY CAM SWITCH 7GN SERIES, MULTI-STEP 1-2-3, 1 POLE 32A IN PLASTIC ENCLOSURE 90X90MM WITH BLACK HANDLE

ENERGY AND AUTOMATION